FOR RELEASE February 11, 2014

Couples, the Internet, and Social Media

How American couples use digital technology to manage life, logistics, and emotional intimacy within their relationships

FOR FURTHER INFORMATION ON THIS REPORT:

Amanda Lenhart, Senior Researcher, Director of Teens and Technology, Pew Internet Maeve Duggan, Research Assistant, Pew Internet

202.419.4500

www.pewresearch.org

About This Report

This report is the second of two reports about the impact of the internet, social media and mobile phones on online dating and romantic relationships. The first report, <u>Online Dating and Relationships</u>, focused on the internet's impact on meeting and dating. This report examines the next step – how couples use (and misuse) the internet and mobile phones in their marriages and committed relationships. We would like to thank Eli Finkel at Northwestern University, Michael Rosenfeld at Stanford University, Lauren Scissors at Northwestern University, and Susan Sprecher at Illinois State University for generously contributing their time and expertise during the development of this survey.

This report is a collaborative effort based on the input and analysis of the following individuals.

Amanda Lenhart, Senior Researcher, Director of Teens and Technology Maeve Duggan, Research Assistant Aaron Smith. Senior Researcher

Find related reports online at http://www.pewinternet.org/topics/Dating.aspx?typeFilter=5

About Pew Research Center

Pew Research Center is a nonpartisan fact tank that informs the public about the issues, attitudes and trends shaping America and the world. It does not take policy positions. It conducts public opinion polling, demographic research, media content analysis and other empirical social science research. The center studies U.S. politics and policy views; media and journalism; internet and technology; religion and public life; Hispanic trends; global attitudes and U.S. social and demographic trends. All of the center's reports are available at www.pewresearch.org. Pew Research Center is a subsidiary of The Pew Charitable Trusts.

Alan Murray, *President*Michael Dimock, *Vice President, Research*Elizabeth Mueller Gross, *Vice President*Paul Taylor, *Executive Vice President, Special Projects*Andrew Kohut, *Founding Director*

© Pew Research Center 2014

Summary of Findings

The internet, cell phones, and social media have become key actors in the life of many American couples—the 66% of adults who are married or in committed relationships. Couples use technology in the little and large moments. They negotiate over when to use it and when to abstain. A portion of them quarrel over its use and have had hurtful experiences caused by tech use. At the same time, some couples find that digital tools facilitate communication and support. A majority of those in couples maintain their own separate email and social media accounts, though a smaller number report sharing accounts and calendars. And fully two-thirds of couples share passwords. The broad statistical picture looks like this:

The overall impact of technology on long term relationships

- 10% of internet users who are married or partnered say that the internet has had a "major impact" on their relationship, and 17% say that it has had a "minor impact." Fully 72% of married or committed online adults said the internet has "no real impact at all" on their partnership.
- 74% of the adult internet users who report that the internet had an impact on their marriage or partnership say the impact was positive. Still, 20% said the impact was mostly negative, and 4% said it was both good and bad.

Tech as a source of support and communication

- 25% of married or partnered adults who text have texted their partner when they were both home together.
- 21% of cell owners or internet users in a committed relationship have felt closer to their spouse or partner because of exchanges they had online or via text message.
- 9% have resolved an argument with their partner online or by text message that they were having difficulty resolving in person.

Tech as a source of tension

- 25% of cell phone owners in a marriage or partnership have felt their spouse or partner was distracted by their cell phone when they were together.
- 8% of internet users in a committed relationship have had an argument with their spouse or partner about the amount of time one of them was spending online.
- 4% of internet users in a committed relationship have gotten upset at something that they found out their spouse or partner was doing online.

Young adults more likely to report that technology has an impact—good and bad.

Young adults are more likely to report feeling closer to their spouse or partner thanks to technology

- 41% of 18-29 year olds in serious relationships have felt closer to their partner because of online or text message conversations.
- 23% of 18-29 year olds in serious relationships report resolving an argument using digital tools that they were having trouble resolving in person.

At the same time, young adults are more likely to report tension in their relationships over technology use

- 42% of cell-owning 18-29 year olds in serious relationships say their partner has been distracted by their mobile phone while they were together (25% of all couples say this).
- 18% of online 18-29 year olds have argued with a partner about the amount of time one of them spent online (compared with 8% of all online couples).
- 8% say they have been upset by something their partner was doing online (compared with 4% of all online couples).

Overall, young adults are more likely to report that the internet has had an impact on their relationship

• 45% of internet users ages 18-29 in serious relationships say the internet has had an impact on their relationship, while just one in ten online adults 65 and older say the same.

Shared passwords:

• 67% of internet users in a marriage or committed relationship have shared the password to one or more of their online accounts with their spouse or partner.

Shared accounts:

- 27% of internet users in a marriage or committed relationship have an email account that they share with their partner. Older adults and those who have been in their relationship for longer than ten years are especially likely to share an email account.
- 11% of these couples have an online calendar that they share. Sharing of online calendars tends to be most prevalent among couples in their logistics-intensive middle-age period (i.e. mid-20s through mid-40s).

• 11% of partnered or married adults who use social networking sites share a social media profile.

As a broad pattern, those who have been married or partnered ten years or less have digital communication and sharing habits that differ substantially from those who have been partnered longer. Some of this is about timing—technology a decade ago was squarely in the pre-Facebook, pre-smartphone era, and just ten years into the development of the commercially popular Web. Those who were already together as a couple at the advent of a new platform or technology were a bit more likely to jump on together, as a unit, while those who begin relationships with their own existing accounts and profiles tend to continue to use them separately as individuals.

Long-term couples tend to view and utilize technology quite differently compared with those who have been together for a shorter period of time

Couples who have been together for 10 years or less show different patterns of technology usage in the context of their relationship compared with those who have been together for a longer period of time. Couples who have been together for a decade or less—also typically younger than those who have been together for longer—are much more likely to have used dating services or the internet to meet their partner, to use technology to help with the logistics and communication in their relationship, and to report that the internet had an impact on their relationship. Adults who are long-partnered use technology in their relationship, but are more likely to use some of it together—by sharing email addresses and social media profiles as a couple.

Sexting among adults is up since 2012

Technology in relationships is not just limited to coordination and logistics, it now encompasses even the more intimate moments. Sexting, or sending sexually suggestive nude or nearly nude photos and videos via cell phone, is practiced by couples and singles alike.

- 9% of adult cell owners have sent a sext of themselves to someone else, up from 6% of cell owners who said this in 2012.
- 20% of cell owners have received a sext of someone else they know on their phone, up from 15% who said this in 2012.
- 3% of cell owners have forwarded a sext to someone else unchanged since 2012.
- Married and partnered adults are just as likely as those not in a relationship to say they
 have sent sexts; single adults are more likely to report receiving and forwarding such
 images or videos.

About this survey

This report is based on the findings of a survey on Americans' use of the internet. The results in this report are based on data from telephone interviews conducted by Princeton Survey Research Associates International from April 17 to May 19, 2013, among a sample of 2,252 adults, age 18 and older. Telephone interviews were conducted in English and Spanish by landline (1,125) and cell phone (1,127, including 571 without a landline phone). For results based on the total sample, one can say with 95% confidence that the error attributable to sampling is plus or minus 2.3 percentage points. For results based on married or partnered adults (n=1,428), the margin of sampling error is plus or minus 2.9 percentage points and for cell phone owners (n=2,076) the margin of sampling error is plus or minus 2.4 percentage points.

Main Report

As digital technology becomes more and more of a fixture in Americans' daily lives, it has infiltrated all sorts of domains, including how people meet, communicate with their romantic partners and manage their lives together. In an earlier report, <u>Online Dating and Relationships</u>, the Pew Research Center detailed the meeting part of the equation, looking at how adults use technology to find, date and interact with potential romantic partners. This report looks at the next step in the process – how couples in committed relationships use technology to manage their digital and offline lives, but also how couples feel technology has enhanced or detracted from a sense of intimacy and connection with their partner.

The focus of this report is on couples who are in an existing marriage or other type of committed relationship. Specifically, this includes anyone who describes themselves as:

- Married (47% of Americans are currently married)¹
- Living with a partner (6% of Americans fall into this category)
- Not married or living with a partner, but are currently in a "committed romantic relationship" (12% of Americans are in a committed relationship of this kind)

Throughout this report, when we refer to "couples," or to people who are in a "marriage or committed relationship," we are referring to the 66% of the American public that falls into one of the three categories listed above. Additional demographic details about these groups can be found in the appendix at the end of the online dating report.

Technology plays a prominent role in the lives of partnered Americans. Among those who are married or in a committed relationship:

- 88% use the internet (as do 85% of American adults)
- 71% use social networking sites (as do 72% of all internet users)
- 93% have a cell phone (as do 91% of adults)

The remainder of this report, with the exception of the discussion of sexting, examines the role of these technologies in the lives of Americans who are married or in a committed relationship. The sexting analysis focuses more broadly on all adult cell phone owners, both single and those in couples.

¹ This data point is an estimate based on the sample for this survey and is slightly different from the Census estimates published in other Pew Research Center surveys. The Center's current figure for married adults based on 2012 Census data is 51%.

Digital Sharing & Logistics

While most American couples tend to operate their online accounts independently, a subset of couples utilizes email, social media and other digital tools together as a unit. Sharing email accounts between couples is relatively prevalent—although far from a majority activity. Meanwhile, sharing an online calendar or social networking profile is relatively uncommon:

- 27% of internet users who are married or in a committed relationship share an email account.
- 11% of such couples share an online calendar.
- 11% of couples who use social networking sites such as Facebook or Twitter say that they share a social networking profile.

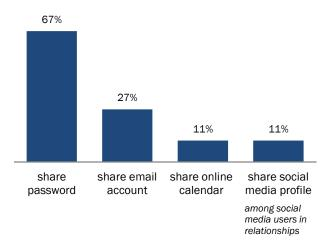
Although fully "joint accounts" are relatively uncommon when it comes to online communication platforms, many more couples share passwords with their spouse or significant other. Some 67% of internet users in a marriage or committed relationship say that they have shared an online password with their spouse or current partner.

27% of internet users in couples share an email account with their partner. Older couples are especially likely to share an email account.

Among internet users who are married or are in a committed relationship, some 27% share an email account with their partner. The likelihood of sharing an email account becomes steadily greater with age – just 12% of married or

Sharing online accounts with a partner

Among internet users in committed relationships, the % who share the following with their partner...



Pew Research Center's Internet Project survey, August 7-September 16, 2013.

*Sharing social media profiles was measured among all social media users in committed relationships (n=889)

PEW RESEARCH CENTER

committed adults ages 18-29 share an email address with their partner, compared with 47% among adults ages 65 and older. Adults earning more than \$50,000 in household income are substantially more likely to share an email address with a partner or spouse than those who earn less, with 18% of those earning less than \$50,000 a year reporting sharing an email address, while

32% of those couples earning more share an address. White adults in committed relationships or marriages are more likely to share a joint email address than similarly married or committed African-American adults (28% vs. 17%). Retirees are also substantially more likely to share an email account with their spouse or partner, with 42% of them reporting a shared email address, compared with 24% of those employed full time.

Sharing email accounts

Among internet users in committed relationships, the % who share an email account with their partner

		Share an email account
	Total (n=1,268)	27
а	Male	25
b	Female	29
а	18-29	12
b	30-49	24 ^a
С	50-64	33 ab
d	65+	47 ^{abc}
а	White	28 b
b	African-American	17
С	Hispanic	26
а	Employed full-time	24
b	Employed part-time	28
С	Retired	42 ^{abd}
d	Unemployed	21
а	<\$50,000/year	18
b	\$50,000+/year	32 ^a

Pew Research Center's Internet Project survey, August 7-September 16, 2013.

Note: Percentages marked with a superscript letter (e.g., ^a) indicates a statistically significant difference between that row and the row designated by that superscript letter, among categories of each demographic characteristic (e.g., age).

PEW RESEARCH CENTER

11% of internet users who are in a couple share an online calendar with their spouse or partner. Sharing online calendars is most prevalent among parents and middle aged couples.

Sharing online calendars is less common than sharing email accounts—11% of internet users in a couple say that they share an online calendar with their spouse or partner. Sharing online calendars is not especially prevalent for any demographic subset of committed couples, but is most

common among couples at a stage in life in which logistical scheduling can be challenging. In particular, the following groups have relatively high rates of online calendar sharing (all figures are based on internet users in a marriage or committed relationship):

- Middle aged couples 16% of 25-34 year olds, and 12% of those ages 35-44, share an online calendar with their partner. Calendar sharing also increases at retirement age, as 11% of those 65 and older share an online calendar with a partner.
- <u>Couples with children living at home</u> 13% of parents share an online calendar.
- Those who are employed full-time 12% of those who are employed full-time share an online calendar with their spouse or partner.
- Those with higher income and/or education levels – 16% of college graduates, and 15% of those with an annual household income of \$75,000 or more per year, share an online calendar with their spouse or partner.

Individuals who own a smartphone, or who use social networking sites, are also more likely to share a calendar with a partner or spouse compared with non-adopters of these technologies.

11% of social network site users in a marriage or committed partnership share a social media profile with their spouse or partner.

Sharing of social networking profiles is also relatively uncommon. Among adults in a couple who use social networking sites, just 11% say that they share a profile with their spouse or partner. There is also relatively little demographic

Sharing online calendars

Among internet users in committed relationships, the % who share an online calendar with their partner

		Share an online calendar
	Total (n=1,268)	11
а	Male	10
b	Female	11
а	18-24	8
b	25-34	16 ^e
С	35-44	12 ^e
d	45-54	10
е	55-64	5
f	65+	11 ^e
а	No high school diploma	6
b	High school graduate	8
С	Some college	8
d	College+	16 ^{abc}
а	<\$30,000/year	8
b	\$30,000-\$49,999	6
С	\$50,000-\$74,999	12
d	\$75,000+	15 ab
а	Parent	13 ^b
b	Non-parent	9
а	Smartphone owners	14 ^{bc}
b	Other cell phone owners	4
С	No cell phone	1
а	iPhone owners	18 ^b
b	Android owners	11
а	Use social media	13 ^b
b	Use internet, not social media	5

Pew Research Center's Internet Project survey, August 7-September 16, 2013.

Note: Percentages marked with a superscript letter (e.g., ^a) indicates a statistically significant difference between that row and the row designated by that superscript letter, among categories of each demographic characteristic (e.g., age).

PEW RESEARCH CENTER

variation when it comes to this behavior—for example, social media users of all ages are equally likely to share a profile with their spouse or partner. However, those who have only completed high school are a bit more likely to say they share a social media profile compared to those with a college degree (15% vs. 9%).

Sharing social media profiles

Among social media users in committed relationships, the % who share a social media profile with their partner

Share a social media profile

	Total (n=889)	11
а	Male	10
b	Female	12
а	18-29	10
b	30-49	10
С	50-64	12
d	65+	11
а	Employed full-time	9
b	Employed part-time	9
С	Retired	16
d	Unemployed	11
а	<\$50,000/year	10
b	\$50,000+/year	11

Pew Research Center's Internet Project survey, August 7-September 16, 2013.

Note: Percentages marked with a superscript letter (e.g., ^a) indicates a statistically significant difference between that row and the row designated by that superscript letter, among categories of each demographic characteristic (e.g., age).

PEW RESEARCH CENTER

67% of committed couples have shared a password with partner or spouse

Sharing of online passwords between partners is much more common than creating joint accounts. Fully 67% of internet users in a marriage or committed relationship have shared an online password with their partner or spouse. Password sharing does not vary by age, but it is more prevalent in higher-income households. Couples who earn more than \$50,000 a year in household income are more likely to share passwords with each other than those who earn less (76% vs. 56%). Parents are also a bit more likely to report sharing passwords than those without children at home. Some 71% of parents share passwords with their partner or spouse as do 65% of those who are not parents.

Sharing passwords

Among internet users in committed relationships, the % who have ever shared a password with their partner

		Share passwords
	Total (n=1,268)	67
а	Male	66
b	Female	69
а	18-29	64
b	30-49	70
С	50-64	66
d	65+	69
а	White	72 ^{bc}
b	African-American	52
С	Hispanic	49
а	<\$50,000/year	56
b	\$50,000+/year	76 ^a
а	Parent	71 ^b
b	Not a parent	65

Pew Research Center's Internet Project survey, August 7-September 16, 2013.

Note: Percentages marked with a superscript letter (e.g., ^a) indicates a statistically significant difference between that row and the row designated by that superscript letter, among categories of each demographic characteristic (e.g., age).

PEW RESEARCH CENTER

Couples who share one type of digital tool or account tend to share others as well

Couples who share one type of digital tool will more often share other tools and accounts. Among adults who share a calendar with their spouse or significant other, more than 2 in 5 also share an email account, 18% share a social media profile and nine in ten share passwords with their partner.

Couples who share an email address also share other online tools and materials – one quarter of email sharers also co-own a social media profile, 16% share an online calendar and 87% share passwords with their partner.

Long-term couples are more likely to approach their online accounts as a joint undertaking.

Couples who have been together for a longer period of time—and therefore may have first encountered many of these technologies as a couple, rather than as single individuals—tend to have higher rates of account sharing compared with couples who have been together for a shorter period of time.

Among the married and partnered, there are big differences between those in relationships of long duration and the more newly partnered: the longer partners in a couple have been together, the more likely they are to share an email address. For those married or partnered for 5 years or less, just 10% share an email. This rises to 24% for those together for 6 to 10 years and 38% for those married or in a committed relationship for more than ten years. The age of the individual is not as strong a factor in email sharing as how long a couple has been together.

Sharing online accounts and passwords, based on the length of the relationship

Among internet users in committed relationships, the % who share the following with their partner, by length of relationship



Pew Research Center's Internet Project survey, August 7-September 16, 2013.

PEW RESEARCH CENTER

Couples who have been together for more than ten years are more likely than those who have shared their lives for shorter periods to say they share a social media profile. Fourteen percent of the long-married or internet users in couples who have been together for more than ten years share a profile, while just 8% of those married or partnered for less than a decade do so. As with email, the duration of the relationship is a more important factor than the age of the individuals.

^{*}Sharing social media profiles was measured among all social media users in committed relationships (n=889)

Couples who have been married or partnered for 6 years or more are also more likely to have shared a password with their partner than those married less than 6 years (59% vs 71%).

Sharing calendars is the only activity where the length of the relationship does not seem to have an impact.

Most couples say that the internet has had no real impact one way or the other on their relationship—but for those who say it has had an impact, that impact is overwhelmingly positive.

For a substantial majority of couples, the internet plays a modest role in their relationships. Just 10% of internet users in couples say that the internet has had a "major impact" on their relationship, while 17% say that it has had a "minor impact." On the other hand, fully 72% of married or committed online adults said the internet has "no real impact at all" on their partnership.

Although most couples believe that the internet's impact on their relationship has been minimal, the proportion saying it does have some impact has increased since we first asked this question in 2005. At that point, a total of 16% of internet users in couples said that the internet had either a major or minor impact on their relationship, compared with a total of 27% who say so today.²

Among the adult internet users who report that the internet had an impact on their marriage or partnership, the majority of them say the impact was positive, with three quarters of adult internet users reporting a positive impact. Still, 20% said the impact was mostly negative, and 4% said it was both good and bad.

Younger and more tech-savvy Americans tend to view the internet as having a more pronounced impact on their relationships

Overall, just 27% of internet users in couples say that the internet has had some impact on their relationship—but this varies substantially by age. Some 45% of internet users in couples ages 18-29 say that the internet has some impact on their relationship (21% say it has had a "major" impact, and 24% say it has had a "minor" impact). On the other hand, just 11% of such internet users in couples ages 65 and older say that the internet has an impact on their relationship (and

² In our 2013 survey, this question was asked of all adults. However, we are reporting our findings throughout this section based on internet users in order to be comparable with our 2005 data, which was asked only of those who use the internet. There are only modest differences in our 2013 data when based on all adults as opposed to internet users, and results for both groups can be found in the "survey questions" section at the end of this report.

only 1% of these older adults say that the internet has a "major" impact on their marriage or partnership).

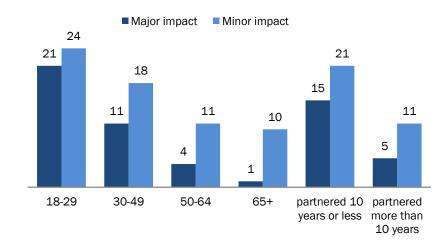
Relationship duration shows a similar pattern – internet users who have been married or

partnered ten years or less are substantially more likely to say the internet has had an impact on their relationship than those in longer partnerships. While 15% of more newly partnered people say the internet has had a major impact on their partnership, just 5% of those partnered more than a decade say the same.

As the earlier <u>Online Dating</u> <u>and Relationships</u> report shows, adults in partnerships or marriages of ten years or less look quite similar to single and dating adults in their use of the internet and social

Impact of technology on relationships, by age and relationship length

Among internet users in committed relationships, the % within each group who say technology has had a major vs. minor impact on their relationship



Pew Research Center's Internet Project survey, August 7-September 16, 2013. **PEW RESEARCH CENTER**

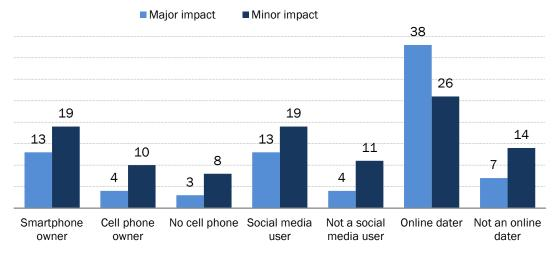
media for the work of meeting, flirting and checking up on people they are about to date or have dated in the past. These adults have already incorporated the technology in the beginnings of their relationship, and now continue to do so as they enter a more stable phase of their romantic lives. For more details on married and partnered adults' use of social media and the internet to manage meeting, flirting, breaking up and checking up, see the Online Dating and Relationships report.

Adults with a wider range of technology assets – for instance, those who use social media sites or own smartphones—are also more likely to say that the internet has had an impact on their relationship. Some 13% of smartphone owners in committed relationships say the internet had a "major" impact on their relationship, compared with just 4% of non-smartphone owners, and 3% of those without a cellphone at all. Similarly, 13% of coupled social media users say the internet has had a major impact on their relationship, compared with just 4% of internet users who do not use social media. And 38% of those in committed relationships who have used online dating sites

say the internet has had a major impact on their partnership, compared with 7% of those who have not used online dating sites.

Impact of technology on relationships, by cell phone, social media, and online dating status

Among those in committed relationships, the % within each group who say technology has had a major vs. minor impact on their relationship



Pew Research Center's Internet Project survey, August 7-September 16, 2013. **PEW RESEARCH CENTER**

In addition, parents are more likely than non-parents to say that the internet has had an impact on their relationship, and urban dwellers (and to a lesser extent, suburbanites) are more likely than those living in rural areas to say that the internet has had an impact on their relationship.

Among adults in couples who say that the internet has an impact on their relationship, a majority say the impact is positive.

Among internet users in couples who report that the internet has at least a minor impact on their marriage or partnership, a substantial majority—74%--say that the internet has a positive impact. An additional 20% say that the impact of the internet on their relationship is mostly negative, while 4% say that its impact is both good and bad.

As the proportion of online couples who say that the internet has had some impact on their relationship has increased over time, the proportion saying that its impact on their relationship is negative has also increased. When we asked this same question of online couples who felt that the internet had an impact on their relationship in 2005, some 84% said that the internet had a

positive impact on their relationship—a figure that has dropped to 74% today. Similarly, at that time 13% of these online couples said that the impact of the internet on their relationship was mostly negative—today 20% of these couples say that the internet has had a negative impact on their relationship overall.

The number of respondents who answered this question (n=328) is too small to conduct a detailed analysis of demographic subgroups.

For younger adults and those in relatively new relationships, technology can be a source of frustration and distraction—even as it offers new sources of intimacy.

Couples communicate. In the last two decades, the options that couples have at their fingertips for communication within or outside of the partnership have diversified tremendously. Voice and text based communication on phones of all kinds, social media postings, instant and email messages, photos, videos and video chatting all have changed how couples can communicate with one another.

Technology can be a source of tension in relationships...

Some 8% of online adults in a marriage or partnership have argued with their partner about the amount of time one of them was spending online, and 4% have been upset by something they found out their partner was doing online.

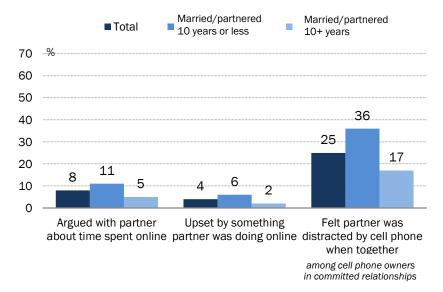
Those who have been with their partner for ten years or less were significantly more likely than those in longer relationships to have encountered these negative experiences. Young adults (those ages 18-29 years old) were especially likely to say they had an argument with their partner about the amount of time one of them was spending online (18% have experienced this), and this experience is also relatively common along with those living in households with an annual income under \$30,000 (15%). Both of these groups were also likely to say they found the online activity of their partner upsetting (8% of young adults and 9% of low-income people have experienced this).

Beyond these general annoyances, cell phones seem to have a particularly distracting effect on relationships. Fully 25% of cell phone owners in a committed relationship have felt that their spouse or partner was distracted by their cell phone when spending time together. Cell phone distractions are especially common among younger couples—some 42% of 18-29 year olds in marriages or serious relationships have experienced this issue. Other groups of couples who have experienced this at relatively high rates include parents, college graduates, and those with relatively high household incomes.

- 42% of 18-29 year olds felt that their partner was distracted by their cell phone when they were together
- 29% of those ages 30-49 said the same
- 32% of those living in households with an annual income of more than \$75,000/year said their partner was distracted by their cell phone
- 31% of parents reported that their partner was distracted by their cell phone in their presence
- 28% of college graduates reported similar phone-based distractions.

Negative technology experiences in relationships

Among internet users in a committed relationship, the % who have experienced the following, by length of relationship



Pew Research Center's Internet Project survey, August 7-September 16, 2013.

PEW RESEARCH CENTER

...but can also add a new level of emotional intimacy to communication between partners

But even as it introduces new sources of annoyance and frustration, technology can also add a level of emotional intimacy to one's communications that many couples find helpful in their relationships. For example, 21% of internet users or cell phone owners in committed relationships have felt closer to their partner because of exchanges or conversations they had online or by text message. Another 9% have resolved an argument with their partner online or by texting that they had difficulty resolving in person. And 25% of text messaging users who are in relationships have

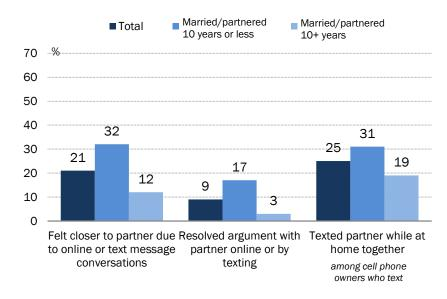
texted their partner while both were home together. Those who have been in relationships for ten years or less were more likely than those in longer relationships to exhibit all three of these behaviors.

Even as they are more likely to experience some negative consequences of technology in the form of distraction and arguments with their partners, young people (those ages 18-29) are also particularly likely to experience more positive outcomes with respect to technology and relationship communication. Some 33% of text messaging users in this age group who are in a

committed relationship have texted their partner while both are at home, while 41% of young internet users or cell phone owners in relationships have felt closer to their partner due to online or text conversations, and 23% have resolved an argument in the digital sphere that was difficult to resolve in person. Parents were also likely to describe feeling closer to their partner due to technology (26% of internet users or cell owners in relationships) and to text while at home together (30% of texters in relationships).

Positive technology experiences in relationships

Among internet users or cell phone owners in a committed relationship, the % who have experienced the following, by length of relationship



Pew Research Center's Internet Project survey, August 7-September 16, 2013.

Sexting on the rise

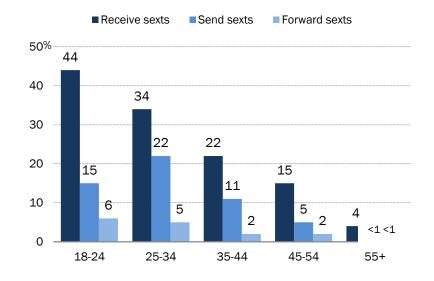
People – whether in couples or not – are also using technology to share some of the most intimate aspects of their relationship. Sexting – receiving, sending, or forwarding sexually suggestive photos or videos via cell phones – is on the rise among cell phone owners. Some 9% of cell phone owners have sent a suggestive picture or video, while 20% have received one. These are both statistically significant increases from the last time we asked about these behaviors in 2012 when 6% of cell owners had sent a sext and 15% had received one. Just 3% of cell owners have forwarded a sext, a figure that is unchanged from the percentage who did so in 2012.

PEW RESEARCH CENTER

As in 2012, age remains the strongest demographic predictor of sexting. Younger adults are more likely than their older counterparts to send, receive, and forward sexts. Cell owners ages 18-24 are the most likely to say they receive sexts (44%), while those in their mid-twenties through mid-thirties are more likely than older adults to say they send sexts (22%). Forwarding sexts is not highly popular among any age group – just 6% of those 18-24 do so along with 5% of those 25-34.

Sexting by age

Among cell phone owners, the % who use their phones to do the following ...



Pew Research Center's Internet Project survey, August 7-September 16, 2013.

PEW RESEARCH CENTER

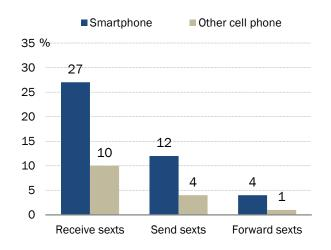
Across all age groups, the proportion of cell owners that says they send and receive sexts has increased since the last time we asked in 2012. The largest gains were reported by those ages 18-24. In previous surveys, those in their mid-twenties through mid-thirties were the most likely to both send and receive sexts. For the first time, however, those ages 18-24 are the most likely of any age group to say they receive sexts (44%). This represents a significant increase from 2012, when 26% of those 18-24 said they received sexts.

Overall, fewer cell phone owners report sending sexts than receiving them. But this behavior, too, has also seen increases since 2012 across every age group except those 55 and older.

The rise in sexting also correlates with the growing popularity of smartphones, which make it easy to take and share pictures and videos. Some 56% of American adults own a smartphone (including 80% of those 18-29), up from 46% in 2012. Smartphone owners are significantly more likely than other cell phone owners to sext. Some 27% have received a sext, more than double the 10% of other cell owners who have received one. Smartphone owners are also more likely to send sexts – 12% vs. just 4% of non-smartphone cell owners. Forwarding sexts is also somewhat more popular among smartphone owners (4%) than other cell owners (1%).

Sexting by type of cell phone

Among smartphone vs. cell phone owners, the % who do the following on their phones



Pew Research Center's Internet Project survey, August 7-September 16, 2013.

PEW RESEARCH CENTER

Those who are actively dating are also more likely to sext. Cell phone owners who said they were "single and looking" are significantly more likely than those who are single but not looking to say they send, receive, and forward sexts. Fully 42% of single and looking cell phone owners have received a sext, 23% have sent one, and 10% have forwarded a suggestive picture or video.

Cell phone owners who date online are even more likely to sext. Over half (55%) have received a suggestive image, almost a third (31%) have sent one, and 9% have forwarded a sext. They are significantly more likely than cell owners who do not use online dating to perform all three activities.

Sexting, however, is not just for daters. Adults in marriages or committed relationships are just as likely to say they have sent sexually suggestive texts as single individuals. Some 9% of those in a relationship have sent sexts, along with 10% of those not in a relationship. But when it comes to receiving and forwarding sexts, those not in a relationship are significantly more likely to do both. A quarter of those not in a relationship say they have received sexts compared to 18% of those not in a relationship. Some 4% of singles say they forward sexts along with 2% of those in a relationship, both relatively low figures. Sexting has been with us since cameras were added to cell phones – so it is possible that partnered (or single) adults could be referring to past sext-sending rather than current activity.

Among those in relationships, cell owners who have been partnered for ten years or less are significantly more likely than those who have been in a relationship for more than ten years to sext. A third (32%) of those in shorter relationships have received a sext, more than five times the proportion of those in longer relationships to say so (6%). Some 17% of those partnered for ten years or less have sent a sext, compared to just 2% of those in a relationship for more than ten years. Another 4% of those in shorter relationships have forwarded a suggestive picture or video, while a slim 1% of those in longer relationships have done so.

Sexting by relationship status

Among cell phone owners, the % in each relationship group who do the following ...

	Single status		Online dating status		Relationship status		Length of relationship	
	Single, looking	Single, not looking	Uses online dating	Does not use online dating		Not in a relationship		In relationship more than10 yrs
Receive sexts	42	21	55	16	18	25	32	6
Send sexts	23	6	31	6	9	10	17	2
Forward sexts	10	2	9	2	2	4	4	1

Pew Research Center's Internet Project survey, August 7-September 16, 2013.

PEW RESEARCH CENTER

Survey Questions

Spring 2013 Tracking Survey

Final Topline

5/21/2013

Data for April 17-May 19, 2013

Princeton Survey Research Associates International for the Pew Research Center's Internet & American Life Project

Sample: n=2,252 national adults, age 18 and older, including 1,127 cell phone interviews

Interviewing dates: 04.17.2013 - 05.19.2013

Margin of error is plus or minus 2.3 percentage points for results based on Total [n=2,252]

Margin of error is plus or minus 2.5 percentage points for results based on all internet users [n=1,895]

Margin of error is plus or minus 2.4 percentage points for results based on all cell phone owners [n=2,076]

Margin of error is plus or minus 3.0 percentage points for results based on all SNS or Twitter users [n=1,325]

Margin of error is plus or minus 5.9 percentage points for results based on non-internet users [n=357]

Margin of error is plus or minus 4.7 percentage points for results based Group #1: Married or in a relationship 10 years or less [n=524]

Margin of error is plus or minus 3.6 percentage points for results based Group #2: Married or in a relationship for more than 10 years [n=904]

Margin of error is plus or minus 9.3 percentage points for results based Group #3: Not married or in relationship, looking [n=138]

Margin of error is plus or minus 4.3 percentage points for results based Group #4: Not married or in relationship, not looking [n=686]

Margin of error is plus or minus 2.9 percentage points for results based Groups #1 and #2 [n=1,428] Margin of error is plus or minus 4.2 percentage points for results based Groups #1 and #3 [n=662]

[snip]

[READ TO ALL:] On a different topic...

MAR Are you currently married, living with a partner, divorced, separated, widowed, or have you never been married?

	CURRENT	
%	47	Married
	6	Living with a partner
	10	Divorced
	4	Separated
	7	Widowed
	24	Never been married
	0	Don't know
	1	Refused

MAR2 Are you currently in a committed romantic relationship, or not?

Based on those who are not married or living with a partner [N=1,040]

	CURRENT	
%	25	Yes, in committed romantic relationship
	71	No
	*	Don't know
	3	Refused

MAR3 How many years have you been (married / in your current relationship)? [IF NECESSARY: Just your best guess is fine.]

Based on those who are married, living with a partner or in some other committed relationship [N=1,428]

	CURRENT	
%	4	Under a year
	25	1-5 years
	13	6-10 years
	29	11-25 years
	27	More than 25 years
	0	Don't know
	1	Refused

MAR4 Would you say you are currently looking for a romantic partner, or that you are not currently looking for a partner?

Based on those who are not married, living with a partner or in some other committed relationship

	CURRENT		SEPT 2005B ¹
%	20	Currently looking	21
	75	Currently not looking	74
	2	Don't know	5
	3	Refused	
	[N=824]		[N=1,058]

MARSUM Marital/Romantic Status Summary Table

	CURRENT	
%	28	Group #1: Married or in a relationship 10 years or less
	38	Group #2: Married or in a relationship for more than 10 years
	7	Group #3: Not married or in relationship, looking
	28	Group #4: Not married or in relationship, not looking

[snip]

REL1 Is your (spouse / current partner) someone you first met ONLINE or someone you first met OFFLINE?³

Based on those who are married, living with a partner or in some other committed relationship

	CURRENT TOTAL	CURRENT INTERNET USERS		SEPT 2005B INTERNET USERS
%	5	6	Met online	3
	94	94	Met offline	97
	*	*	Don't know	*
	*	1	Refused	
	[N=1,428]	[N=1,268]		[N=1,671]

³ September 2005B trend was asked of internet users who were married, living with a partner or in some other committed relationship.

REL2 Did you meet through an online dating site, or some other way?⁴

Based on those who are married, living with a partner or in some other committed relationship and met their current partner online

	CURRENT TOTAL	CURRENT INTERNET USERS		SEPT 2005B INTERNET USERS
%	63	61	Met through online dating site	41
	36	38	Some other way	56
	0	0	Don't know	3
	1	1	Refused	
	[N=63]	[N=61]		[N=44]

INTDATE Have you ever done any of the following things online? (First/Next), have you ever... [INSERT ITEMS; RANDOMIZE]?⁵

		YES	NO	DON'T KNOW	REFUSED
Iten	ns A & B: Based on all internet users				
	Searched for information online about someone you dated in the past ⁶				
	Current [N=1,895]	24	75	0	*
	September 2005B [N=2,252] Flirted with someone online ⁷	11	89	*	
	Current	24	76	*	*
	September 2005B	15	85	*	
1,3:	ns C-E: Based on internet users in Groups Committed relationship 10 years or less - Single and looking ⁸				
٠.	Searched for information online about someone you were currently dating or were about to meet for a first date ⁹				
	Current [N=616]	29	71	*	*
d.	September 2005B [N=585] Asked someone out online or via email for a first date	13	87	*	
e.	Current Used the internet or email to maintain a long-distance romantic relationship ¹⁰	20	80	0	*

⁴ September 2005B trend was asked of married/committed internet users who met spouse/partner online. Question wording was: "Did you meet through a dating website or some other way?"

⁵ Sept 2005B question wording was: "Have you ever used the internet or email to do any of the following things? Have you ever used the internet or email to...[INSERT ITEMS; ROTATE]?"

 $^{^{6}}$ Sept 2005B item wording was: "Search for information about someone you dated in the past"

⁷ Sept 2005B item wording was: "Flirt with someone"

⁸ Sept 2005B items were asked of internet users who are married or in a committed relationship FIVE years or less or who are single and looking.

⁹ Sept 2005B item wording was: "Search for information about someone you were currently dating or were about to meet for a first date"

¹⁰ Sept 2005B item wording was: "Maintain a long-distance romantic relationship with someone"

Current	24	76	0	*
September 2005B	19	81	*	

[snip]

[READ TO ALL:] Thinking now about the different ways people might have met their current partner or the ways people might meet someone they'd be interested in dating...

DATE1a Have YOU, personally, ever used an online dating site such as Match.com, eHarmony, or OK Cupid?¹¹

Based on all internet users

	CURRENT		SEPT 2005B
%	11	Yes	11
	89	No	89
	*	Don't know	*
	*	Refused	
	[N=1,895]		[N=2,252]

DATE3 (Other than yourself,) Do you personally know anyone who has... [INSERT ITEMS IN ORDER]?¹²

		YES	NO	DON'T KNOW	REFUSED	
a.	Used an online dating site or app ¹³					
	Current	42	56	1	*	
	September 2005B	31	69	1		
b.	Been in a long-term relationship with or married someone they met through an online dating site or app ¹⁴					
	Current	29	70	1	*	
	September 2005B	15	85	1		

¹¹ For the Sept 2005B trend, from September 14 to September 29, question wording was "Do you ever use an online dating website?" Wording was slightly altered during the field period to ensure that all online daters were being captured by the survey, not just those who were currently using online dating websites. Modified wording was: "Have you ever gone to an online dating website or other site where you can meet people online?" Results shown here combine responses to both forms of the question.

¹² Sept 2005B question wording was: "(Aside from yourself,) Do you know anyone who has...[INSERT ITEMS IN ORDER]?"

¹³ Sept 2005B item wording was: "Used an online dating website"

¹⁴ Sept 2005B item wording was: "Been in a long-term relationship with or married someone they met through a dating website"

[READ TO GROUPS 1 AND 2: COMMITTED RELATIONSHIP:] On a different subject...

REL4 Do you and your (spouse / current partner) have [INSERT ITEMS; RANDOMIZE], or not?

	YES	NO	DON'T KNOW	REFUSED
Item A: Based on internet users in Groups 1,2: Committed relationship [N=1,268]				
a. An email account that you both share	27	73	*	*
Item B: Based on SNS or Twitter users in Groups 1,2: Committed relationship [N=889]				
b. A profile on a social networking site that you both share	11	89	*	*
Item C: Based on internet users in Groups 1,2: Committed relationship [N=1,268]				
c. An online calendar that you both share	11	89	*	*

REL5 Have you ever shared any of your online passwords with your (spouse / current partner)?

Based on internet users in Groups 1,2: Committed relationship [N=1,268]

	CURRENT	
%	67	Yes
	32	No
	*	Don't know
	0	Refused

REL6 Thinking about your (marriage / current relationship), would you say that the internet and email have had a major impact on your relationship, a minor impact, or no real impact at all?¹⁵

Based on Groups 1,2: Committed relationship

	CURRENT TOTAL	CURRENT INTERNET USERS		SEPT 2005B INTERNET USERS
%	9	10	Major impact	6
	15	17	Minor impact	10
	75	72	No real impact at all	83
	1	*	Don't know	*
	*	*	Refused	
	[N=1,428]	[N=1,268]		[N=1,671]

¹⁵ Sept 2005B question was asked only of internet users in committed relationships.

REL7 Would you say the impact of the internet and email on your relationship has been mostly positive or mostly negative?¹⁶

Based on those who say internet/email had any impact on current relationship in Groups 1,2: Committed relationship

	CURRENT TOTAL	CURRENT INTERNET USERS		SEPT 2005B INTERNET USERS
%	73	74	Mostly positive	84
	21	20	Mostly negative	13
	4	4	Both equally (VOL.)	3
	1	1	Don't know	1
	1	1	Refused	
	[N=328]	[N=321]		[N=254]

REL8 In the last 30 days, have you... [INSERT ITEMS; RANDOMIZE]?

	YES	NO	(VOL.) DOESN'T APPLY / NOT IN LAST 30 DAYS	DON'T KNOW	REFUSED
Item A: Based on internet users in Groups 1,2: Committed relationship [N=1,268]					
a. Had an argument with your (spouse / current partner) about the amount of time one of you was spending online Item B: Based on cell phone owners in Groups 1,2: Committed relationship [N=1,359]	8	92	*	0	*
 Felt that your (spouse / current partner) was distracted by their cell phone when the two of you were together 	25	74	*	*	*
Item C: Based on internet users in Groups 1,2: Committed relationship [N=1,268]					
 Found out that your (spouse / current partner) was doing something online that was upsetting to you 	4	96	*	*	*
Item D: Based on cell phone owners who text message in Groups 1,2: Committed relationship [N=1,064]					
d. Texted your (spouse / current partner) while you were both at home together	25	75	*	0	*
Items E and F: Based on internet users or cell phone owners in Groups 1,2: Committed					

 $^{^{16}}$ Sept 2005B question was asked only of internet users in committed relationships who say internet/email had any impact on their current relationship.

relationship [N=1,396]

e. Felt closer to your (spouse / current partner) because of exchanges or conversations you had online or by text message
f. Resolved an argument with your (spouse / current partner) online or by text messaging that you were having difficulty resolving in person
g. Pelt closer to your (spouse of exchanges or conversations)
g. 21
77
g. 1
h. 1
h. 2
h. 2
h. 3
h. 3
h. 4
h. 4
h. 5
h. 6
h. 6
h. 6
h. 7
h. 1
h. 1
h. 2
h. 2
h. 2
h. 3
h. 4
h. 4
h. 4
h. 5
h. 5
h. 4
h. 5
h. 5
h. 6
h. 6</

Thinking about how you may or may not use your cell phone... Have you ever [INSERT ITEMS IN ORDER]?

Based on cell phone owners

		YES	NO	DON'T KNOW	REFUSED
a.	Sent a sexually suggestive nude or nearly nude photo or video of yourself to someone else using your cell phone				
	Current [N=2,076]	9	90	*	1
	April 2012 [N=1,954]	6	94	*	*
b.	May 2010 [N=1,917] Received a sexually suggestive nude or nearly nude photo or video of someone else you know on your cell phone	6	94	*	*
	Current	20	79	0	*
	April 2012	15	84	*	1
c.	May 2010 Forwarded a sexually suggestive nude or nearly nude photo or video of someone else you know using your cell phone	15	84	*	*
	Current	3	97	*	*
	April 2012	3	96	0	*

THANK RESPONDENT: That concludes our interview. The results of this survey are going to be used by a non-profit research organization called the Pew Research Center's Internet & American Life Project, which is looking at the impact of the internet on people's lives. A report on this survey will be issued by the project in a few months and you can find the results at its web site, which is www.pewinternet.org [w-w-w dot pew internet dot org]. Thanks again for your time. Have a nice (day/evening).

Methods

About this study

This report is based on the findings of a survey on Americans' use of the internet. The results in this report are based on data from telephone interviews conducted by Princeton Survey Research Associates International from April 17 to May 19, 2013, among a sample of 2,252 adults, age 18 and older. Telephone interviews were conducted in English and Spanish by landline (1,125) and cell phone (1,127, including 571 without a landline phone). For results based on the total sample, one can say with 95% confidence that the error attributable to sampling is plus or minus 2.3 percentage points. For results based on internet users (n=1,895), the margin of sampling error is plus or minus 2.5 percentage points. For results based on cell phone users (n=2,076), the margin of error is plus or minus 2.4 percentage points. For results based on married adults or adults in a committed relationships (n=1428), the margin of error is plus or minus 2.9 percentage points. In addition to sampling error, question wording and practical difficulties in conducting telephone surveys may introduce some error or bias into the findings of opinion polls.

A combination of landline and cellular random digit dial (RDD) samples was used to represent all adults in the United States who have access to either a landline or cellular telephone. Both samples were provided by Survey Sampling International, LLC (SSI) according to PSRAI specifications. Numbers for the landline sample were drawn with equal probabilities from active blocks (area code + exchange + two-digit block number) that contained three or more residential directory listings. The cellular sample was not list-assisted, but was drawn through a systematic sampling from dedicated wireless 100-blocks and shared service 100-blocks with no directory-listed landline numbers.

New sample was released daily and was kept in the field for at least five days. The sample was released in replicates, which are representative subsamples of the larger population. This ensures that complete call procedures were followed for the entire sample. At least 7 attempts were made to complete an interview at a sampled telephone number. The calls were staggered over times of day and days of the week to maximize the chances of making contact with a potential respondent. Each number received at least one daytime call in an attempt to find someone available. For the landline sample, interviewers asked to speak with the youngest adult male or female currently at home based on a random rotation. If no male/female was available, interviewers asked to speak with the youngest adult of the other gender. For the cellular sample, interviews were conducted with the person who answered the phone. Interviewers verified that the person was an adult and in a safe place before administering the survey. Cellular sample respondents were offered a post-paid

cash incentive for their participation. All interviews completed on any given day were considered to be the final sample for that day.

Weighting is generally used in survey analysis to compensate for sample designs and patterns of non-response that might bias results. A two-stage weighting procedure was used to weight this dual-frame sample. The first-stage corrected for different probabilities of selection associated with the number of adults in each household and each respondent's telephone usage patterns. This weighting also adjusts for the overlapping landline and cell sample frames and the relative sizes of each frame and each sample.

The second stage of weighting balances sample demographics to population parameters. The sample is balanced to match national population parameters for sex, age, education, race, Hispanic origin, region (U.S. Census definitions), population density, and telephone usage. The Hispanic origin was split out based on nativity; U.S born and non-U.S. born. The basic weighting parameters came from the US Census Bureau's 2011 American Community Survey data. The population density parameter was derived from Census 2010 data. The telephone usage parameter came from an analysis of the January-June 2012 National Health Interview Survey.

Following is the full disposition of all sampled telephone numbers:

andline	Cell	_
41,291	24,698	Total Numbers Dialed
1,755	411	Non-residential
1,516	88	Computer/Fax
12		Cell phone
24,344	9,674	Other not working
2,038	226	Additional projected not working
11,626	14,299	Working numbers
28.2%	57.9%	Working Rate
679	75	No Answer / Busy
3,442	3,668	Voice Mail
41	16	Other Non-Contact
7,464	10,540	Contacted numbers
64.2%	73.7%	Contact Rate
450	1,537	Callback
5,786	7,097	Refusal
1,228	1,906	Cooperating numbers
16.5%	18.1%	Cooperation Rate
45	68	Language Barrier
7000	684	Child's cell phone
1,183	1,154	Eligible numbers
96.3%	60.5%	Eligibility Rate
58	27	Break-off
1,125	1,127	Completes
95.1%	97.7%	Completion Rate
10.0%	13.0%	Response Rate

The disposition reports all of the sampled telephone numbers ever dialed from the original telephone number samples. The response rate estimates the fraction of all eligible respondents in the sample that were ultimately interviewed. At PSRAI it is calculated by taking the product of three component rates:

- **Contact rate** the proportion of working numbers where a request for interview was made
- Cooperation rate the proportion of contacted numbers where a consent for interview was at least initially obtained, versus those refused
- Completion rate the proportion of initially cooperating and eligible interviews that were completed

Thus the response rate for the landline sample was 10 percent. The response rate for the cellular sample was 13 percent.

¹ September 2005b trends based on survey conducted September 14-December 8, 2005 [N=3,215]. The standard daily tracking field dates are from September 14-October 13, 2005. To increase the final number of online daters, the field period was extended through December 8th. Total number of online daters, n=204.