

FOR IMMEDIATE RELEASE: Tuesday, March 23, 2010

NEWS Release

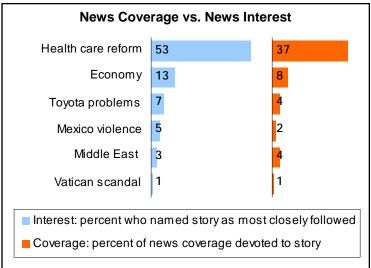
1615 L Street, N.W., Suite 700 Washington, D.C. 20036 Tel (202) 419-4350 Fax (202) 419-4399

FOR FURTHER INFORMATION:

Andrew Kohut, Director Michael Remez, Senior Writer

Many Still Critical of Press Handling of Health Care HEALTH CARE FINALE: HEAVY COVERAGE, HUGE INTEREST

Americans closely tracked the final stages of the long-running debate over health care reform legislation last week as the story dominated media coverage. More than half (53%) of the public says the debate was the story they followed most closely, while the story was the focus of 37% of news coverage. Half of Americans report talking about the health care reform news with friends.



As Sunday night's climactic

House vote approached, the percentage of Americans who said health care legislation would pass grew by the day as Democrats struggled to round up the final votes and Republicans sought to derail the bill. By Sunday afternoon, 62% said they thought the legislation would pass, up from 49% on Friday and just 43% in the comparable survey the previous weekend. Yet even as late as Sunday, roughly a third of Americans said they did not think a health care reform bill would pass this year.

Talk of Health Care Grew Over Weekend; Increasing Number Saw Bill Passing

	Talking about	Will			
	with friends	<u>Yes</u>	<u>No</u>	<u>DK</u>	<u>N</u>
	%	%	%	%	
Total	50	55	35	10=100	
Friday	44	49	38	13=100	256
Saturday	43	53	32	14=100	244
Sunday	52	62	34	5=100	330
Monday	62	/	Vot asl	ked	186

Q1: "What recent news story, if any, have you and your friends been talking about?" (open ended)

Q5: "From what you have seen and heard, do you think a health care reform bill will pass this year or not?"

Figures may not add to 100% because of rounding.

Americans remain critical of the media's handling of the health care debate, according to the latest News Interest Index survey conducted by the Pew Research Center for the People & the Press among 1,016 adults March 19-22. Three-quarters (75%) say that news organizations have done only a fair or a poor job explaining the details of the proposals, and nearly as many (71%) give negative ratings to the press for explaining the effects that health care proposals would likely have on "people like yourself." There is slightly less criticism of press coverage of the political debate itself, though even here, 58% offer only fair or poor ratings, while 38% say the press has done an excellent or good job. These assessments are little changed from August 2009.

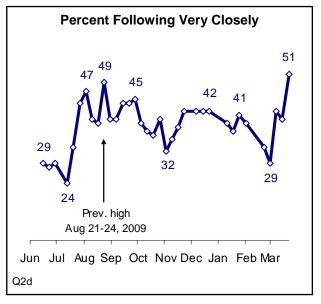
A separate analysis by the Pew Research Center's Project for Excellence in Journalism found that the health care debate accounted for 37% of the newshole during the week of March 15-21 as Democrats sought to secure the votes needed for passage of the bill in the House. No other story came close. The economy, which received the second highest amount of coverage, accounted for just 8% of the newshole.

A Debate That Grabbed the Public Interest

The health care debate has been among the more closely followed stories since the middle of last August, when many lawmakers held at-times raucous town hall meetings with

constituents about the legislative proposals. About half (49%) said they were following these stories very closely the week of Aug. 21-24, 2009. For much of the second half of the year, the health care debate ranked as either the top or second most closely followed story of each week.

Interest fluctuated in early 2010, in part as other stories grabbed public attention, but it had grown in recent weeks as Obama and Democrats pressed for final action. The 51% following the story very closely last week rivals some of the top stories since Barack



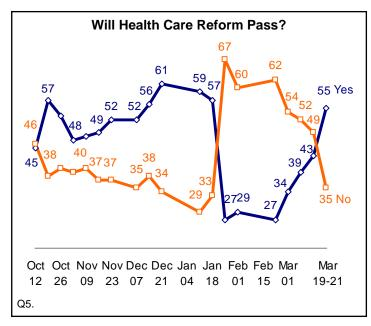
Obama took office in early 2009. Close to six-in-ten (57%) said they followed the nation's economic crisis very closely in mid-January 2009, while 52% said they followed Obama's inauguration very closely that same week. This year, six-in-ten said they followed the earthquake in Haiti very closely shortly after it hit on Jan. 12.

Democrats Increasingly Predicted Bill Would Pass

From mid-November until Republican Scott Brown won the Jan. 19 special election in Massachusetts to replace Ted Kennedy in U.S. Senate, majorities had said they thought health

care legislation would pass in the next year. Immediately after the election, the percentage saying that dropped from 57% to 27%. It had been inching up since mid-February, but took a big jump last week – from 43% to 55% – as House Democrats appeared to have a majority of votes in reach to pass the Senate bill and a package of fixes.

By this past weekend, 75% of Democrats said they thought the legislation would pass, up from 61% the previous week and 49% the week before that. Republicans were divided



this past weekend: 43% thought legislation would pass, 46% thought it would not. But that represented a sharp change from one week earlier when 27% thought legislation would pass this year and 70% thought it would not. Among independents, 53% thought the bill would pass, while 37% thought it would not. One week earlier, 38% thought it would pass and 50% thought it would not.

Talking About Health Care

When asked what recent news story they have been talking about with friends, half mention the health care reform debate. Just 4% mention the economy or jobs, while similar small percentages mention stories such as local news (3%), crime news (3%), recent earthquakes (3%),Sandra Bullock's marital troubles (2%), or Tiger Woods' announcement that he would return to golf tournament play. There were significant differences among

Health Care Reform Dominates Conversation

- % 50 Hea
 - Health care reform
- 4 The economy/Jobs
- 3 Local news (other than crime)
- 3 Crime news
- 3 Earthquakes in Chile, Haiti and California
- 2 Sandra Bullock/Jesse James
- 2 NCAA basketball tournament/March Madness
- 2 Tiger Woods
- 1 Weather
- 1 News about Congress/Obama/Washington
- 1 Floods in the Northeast/Midwest

Q.1: "What recent news story, if any, have you and your friends been talking about?" Percent offering most common answers shown.

demographic or partisan groups, although the more educated – those with a college degree or more – were more likely to say they had discussed health care reform with friends (65%) than those with some college (47%) or a high school education or less (39%).

Public Critical of Media's Health Care Coverage

Substantial majorities of Americans say news organizations have done only a fair or poor job in explaining details of the health care proposals, the political debate over the issue and the effect health care proposals would have on people like themselves. These assessments are little changed from last summer.

Three-in-four say the media's explanations of proposal details has been only fair (34%) or poor (41%), virtually unchanged from early August 2009.

Public Still Critical of Media on Health Care					
	Excel-		Only		DK/
Job news organizations	l <u>ent</u>	Good	<u>fair</u>	<u>Poor</u>	Ref
have done explaining Details of proposals	%	%	%	%	%
March 19-22, 2010	5	16	34	41	4=100
July 31-Aug 3, 2009	4	17	32	40	7=100
Political debate March 19-22, 2010 July 31-Aug 3, 2009	10 6	28 25	31 34	27 28	5=100 7=100
Effect on people like yourself					
March 19-22, 2010	7	17	31	40	4=100
July 31-Aug 3, 2009	7	16	33	37	8=100
Q6a-c. Figures read across. Figures may not add to 100% because of rounding.					

Republicans are notably more critical than are independents or Democrats: 51% of Republicans rate the press' performance in this aspect as poor, a view shared by 44% of independents and just 25% of Democrats.

About seven-in-ten offer negative assessments of the media's coverage of how the health care reform proposals would affect people like themselves. Four-in-ten rate press coverage as poor and 31% say "only fair," little changed from last summer. Republicans (49%) and independents (42%) are more likely than Democrats (26%) to say news organizations did a poor job on this front.

Americans are slightly less critical in their assessments of the media's work when it comes to explaining the political debate. While about as many say the press did a fair or poor job on this as did so last summer (58% now, 62% then), somewhat more people say the media has done an excellent or good job (38%) than said so in August (31%). As with the other media assessments, Democrats are less harsh. Just 15% of Democrats say the press has done a poor job in describing the political debate — and as many say it has done an excellent job. Republicans (33% poor, 12% excellent) and independents (27% poor, 7% excellent) are more critical.

Notably, there are only minimal differences in assessments of coverage on these three issues between those who followed health care very closely and those who followed the topic less closely.

Many Heard A Lot about Tiger Woods

Despite the high level of attention focused on the health care reform debate, more people say they have heard a lot about Tiger Woods in the news recently than say so about several political figures, including those heavily engaged in the health care battle. About six-in-ten people (62%) – including 63% of women and 60% of men – say they have heard a lot about Tiger Woods, who announced he is returning to professional golf next month.

Four-in-ten (40%) had heard a lot about House Speaker Nancy Pelosi, about twice as many as had heard a lot about her Senate counterpart, Majority Leader Harry Reid (21%). Republicans

Whom the Public's Hearing About				
Tiger Woods Nancy Pelosi Sandra Bullock	A <u>lot</u> % 62 40 33	A N little % 32 29 42	Nothin at all % 6 30 24	<u>DK</u> % *=100 1=100
Hillary Clinton	21	51	27	
Harry Reid	21	30	48	
Sarah Palin	20	51	29	
Joe Biden	19	46	35	2=100
Rahm Emanuel	16	27	55	
Karl Rove	13	33	52	
John Boehner	13	22	63	
Chris Dodd	8	31	59	
Mitch McConnell	8	25	66	
Q4. Figures may no rounding.	t add t	o 100% l	oecau	se of

(48%) were somewhat more likely than Democrats or independents (39% each) to say they had heard a lot about Pelosi. The partisan gap was much wider for Reid: 30% of Republicans say they had heard a lot about him in the news recently; just 10% of Democrats say the same. A quarter of independents say they have heard a lot about Reid.

Americans have heard less about Republicans engaged in the health care debate, with just 13% saying they had heard a lot about House Minority Leader John Boehner and 8% saying they had heard a lot about Mitch McConnell, the Republican Senate Minority Leader.

Many Closely Tracking Economic News

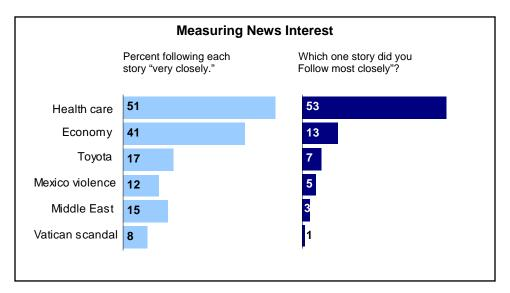
Though the health care debate dominated news interest and coverage last week, four-inten Americans (41%) say they followed news about the economy very closely and 13% say they followed this news more closely than any other major story. Economic news made up 8% of the coverage analyzed by PEJ.

Fewer than two-in-ten (17%) say they followed reports about problems with sudden acceleration in Toyota vehicles; 7% say this was the story they followed most closely. Toyota's continued troubles made up 4% of the newshole.

Just more than one-in-ten (12%) say they very closely followed news about drug-related violence in Mexico, while 5% say this was the story they followed most closely. These stories made up 2% of coverage.

Similar percentages closely tracked reports about tensions in the Middle East between Israelis and Palestinians: 15% followed these stories very closely, while 3% say these were the stories they followed most closely. Reporting on the dispute made up 4% of coverage.

Fewer than one-in-ten (8%) say they very closely followed reports about the Vatican's handling of sex-abuse scandals in the Catholic Church. Just 1% say this was the story they followed most closely. These stories accounted for 1% of coverage.



These findings are based on the most recent installment of the weekly News Interest Index, an ongoing project of the Pew Research Center for the People & the Press. The index, building on the Center's longstanding research into public attentiveness to major news stories, examines news interest as it relates to the news media's coverage. The weekly survey is conducted in conjunction with The Project for Excellence in Journalism's News Coverage Index, which monitors the news reported by major newspaper, television, radio and online news outlets on an ongoing basis. In the most recent week, data relating to news coverage were collected March 15-21, and survey data measuring public interest in the top news stories of the week were collected March 19-22, from a nationally representative sample of 1,016 adults.

About the News Interest Index

The *News Interest Index* is a weekly survey conducted by the Pew Research Center for the People & the Press aimed at gauging the public's interest in and reaction to major news events.

This project has been undertaken in conjunction with the Project for Excellence in Journalism's *News Coverage Index*, an ongoing content analysis of the news. The News Coverage Index catalogues the news from top news organizations across five major sectors of the media: newspapers, network television, cable television, radio and the internet. Each week (from Monday through Sunday) PEJ compiles this data to identify the top stories for the week. The News Interest Index survey collects data from Friday through Monday to gauge public interest in the most covered stories of the week.

Results for the weekly surveys are based on landline telephone interviews among a nationwide sample of approximately 1,000 adults, 18 years of age or older, conducted under the direction of ORC (Opinion Research Corporation). For results based on the total sample, one can say with 95% confidence that the error attributable to sampling is plus or minus 4 percentage points.

In addition to sampling error, one should bear in mind that question wording and practical difficulties in conducting surveys can introduce error or bias into the findings of opinion polls, and that results based on subgroups will have larger margins of error.

For more information about the Project for Excellence in Journalism's News Coverage Index, go to www.journalism.org.

About the Pew Research Center for the People & the Press

The Pew Research Center for the People & the Press is an independent opinion research group that studies attitudes toward the press, politics and public policy issues. We are sponsored by The Pew Charitable Trusts and are one of seven projects that make up the Pew Research Center, a nonpartisan "fact tank" that provides information on the issues, attitudes and trends shaping America and the world.

The Center's purpose is to serve as a forum for ideas on the media and public policy through public opinion research. In this role it serves as an important information resource for political leaders, journalists, scholars, and public interest organizations. All of our current survey results are made available free of charge.

All of the Center's research and reports are collaborative products based on the input and analysis of the entire Center staff consisting of:

Andrew Kohut, Director
Scott Keeter, Director of Survey Research
Carroll Doherty and Michael Dimock, Associate Directors
Michael Remez, Senior Writer
Robert Suls, Shawn Neidorf, Leah Christian, Jocelyn Kiley and Alec Tyson, Research Associates
Jacob Poushter, Research Assistant

For more information about the Pew Research Center for the People & the Press' weekly News Interest Index, go to www.people-press.org.

© Pew Research Center, 2010

PEW RESEARCH CENTER FOR THE PEOPLE & THE PRESS March 19-22, 2010 NEWS INTEREST INDEX OMNIBUS SURVEY FINAL TOPLINE N=1,016

Q.1 What recent news story, if any, have you and your friends been talking about? [OPEN END. PROBE FOR CLARITY ONLY. RECORD ONLY ONE RESPONSE. DO NOT READ PRECODE LIST. DO NOT SUGGEST ANSWERS]?

March 19-22	
<u>2010</u>	
50	Health care reform
4	The economy/Jobs
3	Local news (other than crime)
3	Crime news
3	Earthquakes in Chile, Haiti and California
2	Sandra Bullock/Jesse James
2	NCAA basketball tournament/March Madness
2	Tiger Woods
1	Weather
1	News about Congress/Obama/Washington
1	Floods in Northeast/Midwest
8	Other
19	No answer/Don't know/Refused

Figures do not add to 100% because of rounding.

Q.2 As I read a list of some stories covered by news organizations this past week, please tell me if you happened to follow each news story very closely, fairly closely, not too closely, or not at all closely. First, [INSERT ITEM; RANDOMIZE] [IF NECESSARY "Did you follow [ITEM] very closely, fairly closely, not too closely or not at all closely?"]

		Very closely	Fairly <u>closely</u>	Not too closely	Not at all closely	DK/ <u>Refused</u>
0	Paparts about the condition of the U.S. economy	closery	closery	Closely	closery	Keruseu
a.	Reports about the condition of the U.S. economy	41	32	14	13	*
	March 19-22, 2010	41	32 35	12	12	*
	March 5.8, 2010					*
	March 5-8, 2010	40	34	12	13	*
	February 26-March 1, 2010	31	33	17	19	
	February 19-22, 2010	38	34	15	12	*
	February 12-15, 2010	35	34	15	16	*
	February 5-8, 2010	43	36	13	9	*
	January 29-February 1, 2010	45	32	13	10	*
	January 22-25, 2010	41	34	14	10	*
	January 15-18, 2010	37	38	14	11	*
	January 8-11, 2010	39	33	15	12	*
	December 18-21, 2009	45	31	14	10	0
	December 11-14, 2009	42	31	14	13	*
	December 4-7, 2009	41	36	13	9	1
	November 13-16, 2009	38	33	14	15	*
	October 30-November 2, 2009	34	32	17	16	*
	October 23-26, 2009	44	30	15	10	1
	October 9-12, 2009	41	29	16	13	*
	October 2-5, 2009	44	30	15	11	0
	September 25-28, 2009	44	37	10	10	*
	September 18-21, 2009	44	34	15	7	*
	September 11-14, 2009	45	32	14	9	*
	September 3-6, 2009	41	31	15	13	*
	August 28-31, 2009	45	30	13	12	1
	August 21-24, 2009	50	27	13	10	1
	August 14-17, 2009	41	37	11	12	*
	August 7-10, 2009	42	34	13	10	*
	July 31-August 3, 2009	46	34	11	8	*
	July 24-27, 2009	45	35	12	8	*
	July 17-20, 2009	43	35	11	11	1
	July 10-13, 2009	37	38	13	11	*
	July 2-5, 2009	38	35	15	12	*
	June 19-22, 2009	42	33	15	10	*
	June 12-15, 2009	41	35	12	12	*
	June 5-8, 2009	41	34	11	14	*
	May 29-June 1, 2009	43	37	11	8	*
	May 21-24, 2009	44	35	13	9	*
	May 15-18, 2009	44	35	12	8	*
	May 8-11, 2009	42	34	12	12	*
	May 1-4, 2009	47	36	11	5	1
	April 17-20, 2009	52	30	10	7	1
	April 9-13, 2009	48	29	13	10	0
	March 27-30, 2009	48	32	10	10	*
	March 20-23, 2009	52	34	8	6	*
		48	33	9	10	*
	March 13-16, 2009	46 56	33 30	8		*
	February 27-March 2, 2009				6	*
	February 13-16, 2009	55 52	29	10	6	*
	January 30-February 2, 2009	52	31	12	5	-1-

CONTINUED	T 7	E-1-1-	Martin	NT - 4 - 11	DIZ/
	Very	Fairly	Not too	Not at all	DK/
I	<u>closely</u>	<u>closely</u>	<u>closely</u>	<u>closely</u>	Refused
January 23-26, 2009	57	30	8	5	0 *
January 16-19, 2009	43	35	13	9	*
January 2-4, 2009	42	36	15	7	*
December 12-15, 2008	51	33	9	7	*
December 5-8, 2008	42	38	13	7	*
November 21-24, 2008	59 56	24	9	8	*
November 14-17, 2008	56	29	9	6	
November 7-10, 2008	54	31	8	7	*
October 31-November 3, 2008	63	27	6	4	*
October 24-27, 2008	52	35	7	5	1
October 17-20, 2008	62	29	6	3	*
October 10-13, 2008	65	25	7	3	*
October 3-6, 2008	69 5 0	23	5	3	*
September 26-29, 2008	70	22	5	3	*
September 19-22, 2008	56	27	12	5	*
September 5-8, 2008	44	33	16	7	*
August 29-31, 2008	41	34	13	11	1
August 15-18, 2008	39	36	15	10	*
August 8-11, 2008	39	35	16	10	*
August 1-4, 2008	47	34	11	8	0
July 25-28, 2008	46	32	10	12	*
July 18-21, 2008	45	33	13	9	*
July 11-14, 2008	44	33	12	10	1
June 27-30, 2008	49	31	12	7	1
June 13-16, 2008	42	33	14	11	*
May 9-12, 2008	45	31	13	11	*
May 2-5, 2008	43	31	15	10	1
April 18-21, 2008	41	35	13	10	1
April 4-7, 2008	39	37	12	12	*
March 28-31, 2008	42	36	14	8	*
March 20-24, 2008	45	33	13	9	*
February 29-March 3, 2008	38	35	15	11	1
February 15-18, 2008	37	36	11	16	8
February 1-4, 2008	40	37	14	8	1
January 18-21, 2008	42	31	16	11	*
January 11-14, 2008	36	32	15	16	1
November 2-5, 2007	27	37	16	19	1
October 19-22, 2007	25	34	20	21	*
August 10-13, 2007	28	36	18	18	*
Mid-November, 2006	31	40	17	11	1
December, 2005	35	35	18	11	1
Early November, 2005	35	39	17	9	*
Mid-May, 2005	30	39	19	11	1
January, 2005	35	41	17	7	*
Mid-October, 2004	30	43	16	10	1
Early September, 2004	39	34	15	11	1
Mid-January, 2004	37	41	15	7	*
December, 2003	35	38	14	11	2
November, 2003	40	34	15	10	1
October, 2003	32	39	16	12	1
September, 2003	39	30	18	12	1
March, 2003	40	35	16	8	1
February, 2003	42	33	15	10	*
1 Corual y, 2003	42	55	13	10	•

b.

2 6 6 7 7 2 7 6 2 2 7 7	Very	Fairly	Not too	Not at all	DK/
December, 2002	closely 38	<u>closely</u> 34	<u>closely</u> 17	<u>closely</u> 10	Refused 1
February, 2002	35	40	15	9	1
January, 2002	30	44	16	9	1
December, 2001	30 37	40	13	8	2
	41	36	15	7	1
Mid-November, 2001	24	30 41		16	1
June, 2001	24 34	36	18 15		0
May, 2001				15	
April, 2001	36	34	16	13	1
February, 2001	30	39	18	12	1
January, 2001	32	38	17	11	2
June, 1995	26	41	22	11	*
March, 1995	27	45	19	9	
February, 1995	23	41	22	13	1
December, 1994	28	43	20	9	
October, 1994	27	40	20	12	1
June, 1994	25	42	23	10	
May, 1994	33	40	16	10	1
January, 1994	34	39	16	10	1
Early January, 1994	36	44	13	7	*
December, 1993	35	41	15	8	1
October, 1993	33	38	20	9	*
September, 1993	37	40	14	8	1
Early September, 1993	39	39	14	9	*
August, 1993	41	36	14	9	*
May, 1993	37	38	18	6	1
February, 1993	49	36	10	5	*
January, 1993	42	39	12	7	*
September, 1992	43	37	13	6	1
May, 1992	39	39	15	6	1
March, 1992	47	38	11	4	*
February, 1992	47	37	10	6	*
January, 1992	44	40	11	5	*
October, 1991	36	38	16	9	1
Reports about problems with sudden acceleration					
in Toyota vehicles					
March 19-22, 2010	17	35	27	21	*
March 12-15, 2010	23	38	23	16	*
February 26-March 1, 2010: Congressional					
hearings about problems with Toyota vehicles	16	31	27	25	*
February 12-15, 2010: Concerns about					
problems with sudden acceleration and braking					
in Toyotas	15	29	28	28	1
February 5-8, 2010	21	39	23	17	*
January 29-February 1, 2010: Toyota's recall					
and temporary halt of sales of many cars and					
trucks because of problems with sudden					
acceleration	21	30	22	26	1
TREND FOR COMPARISON:					
Early October, 2000: The recall of defective					
Firestone tires	42	34	16	8	*

Q.	2 CONTINUED					
		Very	Fairly	Not too	Not at all	DK/
	D	closely	closely	closely	closely	Refused
c.	Reports about tensions in the Middle East					
	between Israelis and Palestinians	1.7	20	27	20	
	March 19-22, 2010	15	28	27	30	1
	TREND FOR COMPARISON:					
	June 19-22, 2009: The situation between		2.4	20	20	
	Israelis and Palestinians	15	26	30	29	1
	January 23-26, 2009: Conflict between the	21	21	10	20	*
	Israeli military and Hamas forces in Gaza	31	31	18	20	
	January 16-19, 2009	24	31	22	22	1
	January 9-12, 2009	34	35	18	13	0
	January 2-4, 2009	28	32	22	18	*
	March 7-10, 2008: Continued violence in the					
	Middle East between the Palestinians and the	• •				
	Israelis	20	33	26	21	*
	August, 2006: The military conflict between					
	Israel and Hezbollah forces in Lebanon	40	34	14	10	2
	September, 2003: Continued violence in the					
	Middle East between the Palestinians and the					
	Israelis	31	36	20	13	*
	Early June, 2003	26	40	20	13	1
	December, 2002	29	36	22	12	1
	Early October, 2002	32	39	20	8	1
	June, 2002	38	33	18	10	1
	April, 2002	38	37	14	10	1
	Early April, 2002	44	33	13	9	1
	December, 2001	31	40	19	9	1
	Early September, 2001	21	33	25	20	1
	April, 2001: Continued violence in the Middle					
	East	22	34	24	19	1
	Mid-October, 2000: Continued violence in the					
	Middle East between the Palestinians and the					
	Israelis	30	38	18	13	1
	Early October, 2000: Renewed violence in the					
	Middle East between the Palestinians and the					
	Israelis	21	30	27	21	1
	January, 1997: Renewed tensions between					
	Israelis and Palestinians over Hebron	12	23	29	35	1
	October, 1996: Renewed violence between					
	Israelis & Palestinians on the West Bank and in					
	Jerusalem	17	34	26	23	*
	May, 1988: The conflict in the Middle East					
	between the Palestinians and the Israelis in the					
	occupied territories	18	37	34	9	2
	•					
d.	Debate over health care reform					
	March 19-22, 2010	51	24	11	14	*
	March 12-15, 2010	40	31	16	13	*
	March 5-8, 2010	42	27	17	15	*
	February 26-March 1, 2010	29	29	19	22	*
	February 19-22, 2010	33	28	19	19	*
	January 29-February 1, 2010	39	27	16	17	*
	January 22-25, 2010	41	32	15	11	*
	January 15-18, 2010	37	27	19	18	*
	· /	-	-	-	-	

,,,	Very	Fairly	Not too	Not at all	DK/
	<u>closely</u>	<u>closely</u>	<u>closely</u>	<u>closely</u>	Refused
January 8-11, 2010	39	26	20	15	*
December 18-21, 2009	42	27	16	14	*
December 11-14, 2009	42	30	15	14	*
December 4-7, 2009	42	28	15	14	1
November 20-23, 2009	42	29	14	15	*
November 13-16, 2009	38	26	17	17	1
November 6-9, 2009	35	28	15	22	1
October 30-November 2, 2009	32	26	19	23	*
October 23-26, 2009	40	27	16	17	1
October 16-19, 2009	36	28	15	21	*
October 9-12, 2009	37	29	14	19	1
October 2-5, 2009	39	29	16	16	*
September 25-28, 2009	45	31	12	12	0
September 18-21, 2009	44	26	19	11	*
September 11-14, 2009	44	27	14	15	*
September 3-6, 2009	40	26	16	17	0
August 28-31, 2009	40	28	17	14	1
August 21-24, 2009	49	24	12	15	1
August 14-17, 2009	39	31	15	15	1
TREND FOR COMPARISON:	0,	0.1	10	10	-
August 7-10, 2009: Debate in Washington over					
health care reform	40	27	17	15	1
July 31-August 3, 2009	47	26	14	13	1
July 24-27, 2009	44	28	15	13	*
July 17-20, 2009	33	31	13	21	2
July 10-13, 2009	24	29	20	27	*
June 26-29, 2009	29	26	20	25	1
June 19-22, 2009	28	28	20	23	*
June 12-15, 2009	29	26	18	26	*
May 15-18, 2009: <i>Debate over Barack</i>	2)	20	10	20	
Obama's health care plans	25	30	20	24	*
March 6-9, 2009: <i>Obama proposing a</i>	23	30	20	24	
\$630 billion fund for overhauling health care	41	32	13	14	*
September, 1994: <i>The Clinton</i>	71	32	13	14	
administration's health care reform proposals	32	41	18	9	*
June, 1994	34	40	19	7	*
May, 1994	37	37	16	9	1
January, 1994	38	38	15	9	*
Early January, 1994	40	40	14	6	*
December, 1993	45	35	12	7	1
October, 1993	44	32	17	6	1
September, 1993	4 4 49	34	11	6	1 *
	49	34	11	U	•
August, 1993: Reports about the White House					
task force on health care reform headed by	27	32	25	15	1
Hillary Clinton	28	32 38	25 19	15 15	1
June, 1993 May, 1993	30	30	25	13 14	1
1v1ay, 1773	30	30	23	14	1

	<u>closely</u>	closely	Not too <u>closely</u>	Not at all closely	DK/ <u>Refused</u>
News about drug-related violence in Mexico	•	•	•	•	
March 19-22, 2010	12	21	26	40	1
TRENDS FOR COMPARISON:					
March 27-30, 2009: Hillary Clinton's recent					
trip to Mexico to discuss drug violence near the					
border	14	24	23	39	*
Feb 27-March 2, 2009: News about growing					
drug-related violence in Mexico	18	28	23	31	*
Reports about the Vatican's handling of sex-					
abuse scandals in the Catholic Church					
March 19-22, 2010	8	18	31	42	1
TREND FOR COMPARISON:					
June, 2002: Reports of sexual abuses by	38	36	17	8	1
Catholic priests					
May, 2002: The Pope and American cardinals	27	33	21	18	1
meeting in Rome about sexual abuse by					
Catholic priests					
Early April, 2002: Reports of sexual abuses by	27	34	25	13	1
Catholic priests					
December, 1993	18	32	31	18	1
	March 27-30, 2009: Hillary Clinton's recent trip to Mexico to discuss drug violence near the border Feb 27-March 2, 2009: News about growing drug-related violence in Mexico Reports about the Vatican's handling of sexabuse scandals in the Catholic Church March 19-22, 2010 FREND FOR COMPARISON: June, 2002: Reports of sexual abuses by Catholic priests May, 2002: The Pope and American cardinals meeting in Rome about sexual abuse by Catholic priests Early April, 2002: Reports of sexual abuses by Catholic priests	News about drug-related violence in Mexico March 19-22, 2010 TRENDS FOR COMPARISON: March 27-30, 2009: Hillary Clinton's recent trip to Mexico to discuss drug violence near the border Feb 27-March 2, 2009: News about growing drug-related violence in Mexico Reports about the Vatican's handling of sex- abuse scandals in the Catholic Church March 19-22, 2010 TREND FOR COMPARISON: June, 2002: Reports of sexual abuses by Catholic priests May, 2002: The Pope and American cardinals meeting in Rome about sexual abuse by Catholic priests Early April, 2002: Reports of sexual abuses by Catholic priests	News about drug-related violence in Mexico March 19-22, 2010 TRENDS FOR COMPARISON: March 27-30, 2009: Hillary Clinton's recent trip to Mexico to discuss drug violence near the border Feb 27-March 2, 2009: News about growing drug-related violence in Mexico Reports about the Vatican's handling of sex- abuse scandals in the Catholic Church March 19-22, 2010 RTEND FOR COMPARISON: June, 2002: Reports of sexual abuses by Catholic priests May, 2002: The Pope and American cardinals meeting in Rome about sexual abuse by Catholic priests Early April, 2002: Reports of sexual abuses by Catholic priests	News about drug-related violence in Mexico March 19-22, 2010 March 27-30, 2009: Hillary Clinton's recent trip to Mexico to discuss drug violence near the border 14 24 23 Feb 27-March 2, 2009: News about growing drug-related violence in Mexico 18 28 23 Reports about the Vatican's handling of sexabuse scandals in the Catholic Church March 19-22, 2010 8 18 31 FREND FOR COMPARISON: June, 2002: Reports of sexual abuses by 38 36 17 Catholic priests May, 2002: The Pope and American cardinals 27 33 21 meeting in Rome about sexual abuse by Catholic priests Early April, 2002: Reports of sexual abuses by 27 34 25 Catholic priests	News about drug-related violence in Mexico March 19-22, 2010 TRENDS FOR COMPARISON: March 27-30, 2009: Hillary Clinton's recent trip to Mexico to discuss drug violence near the border Feb 27-March 2, 2009: News about growing drug-related violence in Mexico Reports about the Vatican's handling of sexabuse scandals in the Catholic Church March 19-22, 2010 March 19-23, 2010 March 19-24, 2010 March 19-25, 2010 March 19-26, 2010 March 19-27, 2010 March 19-28, 2010 March 19-29, 2010 March 2010 Ma

Q.3 Which ONE of the stories I just mentioned have you followed most closely, or is there another story you've been following MORE closely? [DO NOT READ LIST. ACCEPT ONLY ONE RESPONSE.]

19-22

<u>2010</u>	
53	Debate over health care reform
13	Reports about the condition of the U.S. economy
7	Reports about problems with sudden acceleration in Toyota vehicles
5	News about drug-related violence in Mexico
3	Reports about tensions in the Middle East between Israelis and Palestinians
1	Reports about the Vatican's handling of sex-abuse scandals in the Catholic Church
8	Some other story (VOL.)
10	Don't know/Refused (VOL.)

Q.4 In the news recently, how much if anything, have you heard about each of the following people? Have you heard a lot, a little or nothing at all? [READ AND RANDOMIZE; OBSERVE FORM SPLITS]

FORM	1 1 ONLY [N=516]:	A lot	A <u>little</u>	Nothing at all	(VOL.) Don't <u>know</u>
a.F1	Tiger Woods March 19-22, 2010	62	32	6	*
b.F1	Nancy Pelosi March 19-22, 2010	40	29	30	1
c.F1	Joe Biden March 19-22, 2010	19	46	35	*
d.F1	Mitch McConnell March 19-22, 2010	8	25	66	1
e.F1	Chris Dodd March 19-22, 2010	8	31	59	2
f.F1	Sarah Palin March 19-22, 2010	20	51	29	*
FORM g.F2	1 2 ONLY [N=500]: Harry Reid March 19-22, 2010	21	30	48	1
h.F2	Rahm Emanuel March 19-22, 2010	16	27	55	2
i.F2	Sandra Bullock March 19-22, 2010	33	42	24	1
j.F2	Hillary Clinton March 19-22, 2010	21	51	27	1
k.F2	Karl Rove March 19-22, 2010	13	33	52	2
1.F2	John Boehner March 19-22, 2010	13	22	63	2

Q.5 Thinking now about the issue of health care, from what you've seen and heard, do you think a health care reform bill will pass this year or not?

BASED ON POLLING CONDUCTED MARCH 19-21, 2010 [N=830]:¹

	, -	DK/
Yes, will	No, will not	Refused
55	35	10
43	49	9
39	52	9
34	54	11
27	62	11
29	60	11
27	67	5
57	33	10
59	29	11
61	34	5
56	38	6
52	35	14
52	37	11
49	37	14
48	40	11
47	39	14
53	40	7
57	38	5
45	46	9
	55 43 39 34 27 29 27 57 59 61 56 52 52 49 48 47 53 57	55 35 43 49 39 52 34 54 27 62 29 60 27 67 57 33 59 29 61 34 56 38 52 35 52 37 49 37 48 40 47 39 53 40 57 38

Q.6 Thinking about health care, how good a job have news organizations done explaining [INSERT ITEM; RANDOMIZE]

			Only		DK/	
		Excellent	Good	<u>fair</u>	<u>Poor</u>	Ref
a.	The details of health care proposals					
	March 19-22, 2010	5	16	34	41	4
	July 31-August 3, 2009	4	17	32	40	7
b.	The political debate over health care					
	March 19-22, 2010	10	28	31	27	5
	July 31-August 3, 2009	6	25	34	28	7
c.	The effect health care proposals would have on people like yourself					
	March 19-22, 2010	7	17	31	40	4
	July 31-August 3, 2009	7	16	33	37	8

16

This question was not asked on March 22, 2010, because the bill passed late in the evening of March 21, 2010.

^{1 2} For December 18-21, 2009 and earlier, the question asked about the chance of a health care reform bill passing "over the next year or not".