

FOR IMMEDIATE RELEASE: Wednesday, October 12, 2011

NEWS Release

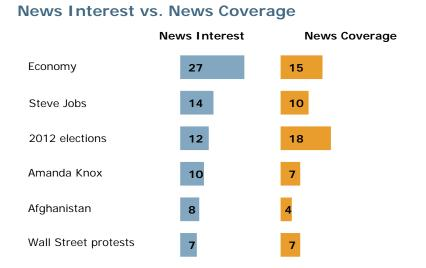
1615 L Street, N.W., Suite 700 Washington, D.C. 20036 Tel (202) 419-4350 Fax (202) 419-4399

FOR FURTHER INFORMATION: Andrew Kohut, Director Michael Remez, Senior Writer

Public Remains Focused on Economic Conditions Wall Street Protests Receive Limited Attention

Americans continued to closely track news about the nation's struggling economy last week, and paid only modest attention to a fastgrowing media story – the anti-Wall Street protests in New York and other cities.

About a quarter (27%) say news about the condition of the U.S. economy was their top story, while just 7% cite the Occupy Wall Street protests as their top story. Looking at a separate measure, 43% say they



News interest shows the percentage of people who say they followed this story most closely, Pew Research Center for the People & the Press, Oct. 6-9, 2011. News coverage shows the percentage of news coverage devoted to each story, Pew Research Center's Project for Excellence in Journalism, Oct. 3-9, 2011.

followed economic news very closely, compared with 17% for the protests, according to the latest weekly News Interest Index survey, conducted Oct. 6-9 among 1,000 adults by the Pew Research Center for the People & the Press.

News about the spreading anti-Wall Street protests accounted for 7% of coverage, nearly four times the level of coverage one week earlier, according to an analysis by the Pew Research Center's Project for Excellence in Journalism (PEJ). But there is significantly less public interest in the current Occupy Wall Street protests than there was in the Tea Party protests in early 2009, when they were receiving comparable levels of media coverage. And notably, partisans are about equally likely to say they are tracking the current protests very closely, a sharp contrast with the intense Republican interest in early Tea Party protests in 2009.

Meanwhile, perceptions of the tone of economic news have changed little since early September, though they have improved since the start of August. Currently, 58% say they are hearing mostly bad news about the economy, 39% say they are hearing a mix of good and bad news and just 1% say they are hearing mostly good economic news. This is a modest improvement from August, when two-thirds said the economic news was mostly bad.

Fewer Tracking Wall Street Protests than Early Tea Party Protests

In mid-April 2009, news about early Tea Party protests made up 7% of news coverage, identical to the amount of coverage devoted to the anti-Wall Street protests over the past

week. But public interest today is significantly lower than it was in 2009 – just 17% say they are following the current protests very closely, compared with 27% who followed early Tea Party protests very closely.

The attention to the early Tea Party protests came largely from Republicans, fully 43% of whom tracked the story very closely in April 2009. Fewer than half as many Democrats (18%) were equally engaged with the story. Today, however, there is no such disparity, with

Comparing Wall Street Protests with Early Tea Party Movement

| | % of news | % following 'Very | | /ery cl | osely' |
|---|--------------|-------------------|-----|---------|--------|
| | coverage | Total | Rep | Dem | Ind |
| Oct 2011: Wall Street Protests | 7 | 17 | 12 | 17 | 19 |
| Apr 2009: Tea Party Protests | 7 | 27 | 43 | 18 | 26 |

PEW RESEARCH CENTER Oct. 6-9, 2011 and April 17-20, 2009.

limited interest in the Occupy Wall Street protests from Republicans (12%), Democrats (17%) and independents (19%) alike. However, when asked what one story they followed most closely, Democrats are more likely than Republicans to cite the protest news (11% vs. 3%).

Steve Jobs' Death Big News for Those Under 30

The death of Apple co-founder Steve Jobs was the top story for 14% of the public. For those under age 30, however, about as many say Jobs' death was the news they followed most closely (21%) as cite the economy (19%). Jobs' death – along with assessments of the impact of his life, his company and its products – accounted for 10% of coverage, according to PEJ.

Jobs' death also registered with users of Apple products – who tend to skew

Age Differences in Naming Top StoriesWhich one story did you
follow most closely?Total 18-29 30-49 50-64 65+
% % % %

| follow most closely? | % | % | % | % | % |
|---------------------------|-----------|-----------|-----------|-----------|-----|
| U.S. economy | 27 | 19 | 31 | 28 | 30 |
| Death of Steve Jobs | 14 | 21 | 15 | 12 | 6 |
| 2012 election | 12 | 9 | 13 | 10 | 16 |
| Amanda Knox | 10 | 11 | 10 | 13 | 8 |
| Afghanistan | 8 | 9 | 6 | 9 | 7 |
| Anti-Wall Street protests | 7 | 11 | 8 | 8 | 3 |
| Other | 5 | 4 | 3 | 5 | 7 |
| Don't know | <u>17</u> | <u>18</u> | <u>14</u> | <u>15</u> | 22 |
| | 100 | 100 | 100 | 100 | 100 |
| | | | | | |

PEW RESEARCH CENTER Oct. 6-9, 2011.

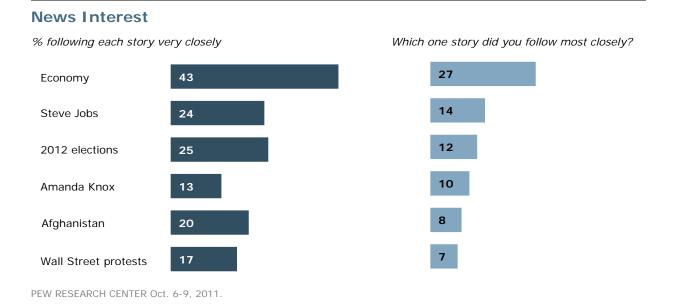
young – more than the public as a whole. About four-in-ten Americans (42%) say they own an Apple device, such as an iPod, iPhone or iPad. Of that group, 21% say they followed news about Jobs' death more closely than any other story. That is comparable to the 26% naming the economy as their top story.

Among those who do not own an Apple product, Jobs' death garnered less interest. About one-in-ten (9%) say this was their top story, well behind the economy (27%).

More people under age 30 also named the anti-Wall Street protests as their top story than those 65 and older (11% vs. 3%). The protests were the top story for 8% of those between 30 and 64.

Looking at the week's other news, 13% say they very closely followed news about an Italian court reversing the murder conviction of Amanda Knox and her return to the United States; 10% say this is the story they followed most closely. Women paid greater attention to this story than men; 14% of women say this was the news they followed most closely last week, compared with 7% of men. News about Knox accounted for 7% of coverage.

And, as the U.S. marked 10 years of fighting in Afghanistan, the situation there garnered no spike in interest. Two-in-ten (20%) say they followed this news very closely, comparable to interest in early September; 8% say this was the news they followed most closely. News about Afghanistan accounted for 4% of coverage, according to PEJ.



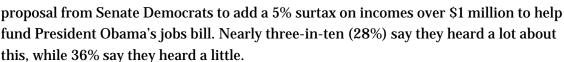
Most Heard About Christie, Palin Announcements

A quarter of the public (25%) says they followed election news very closely last week, a level of interest little changed since late summer. Boosted by heavy coverage of the announcement by New Jersey Gov. Chris Christie that he would not jump into the race, the campaign made up 18% of the newshole measured by PEJ.

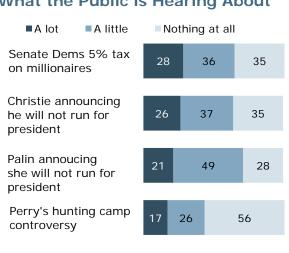
About a quarter of the public (26%) say they heard a lot last week about Christie's announcement that he would not run for president in 2012. Another 37% say they heard a little about this news. About as many heard about Sarah Palin's announcement later in the week that she too would not run; 21% say they heard a lot about this, while 49% say they heard a little.

In both cases, Republicans, Democrats and independents are about equally likely to have heard a lot about the announcements.

Similar numbers say they heard a lot about a



Fewer (17%) say they heard a lot about reports that Texas Gov. Rick Perry's family had once leased a hunting camp with a racially insensitive name. Nearly six-in-ten (56%) say they heard nothing at all about this story. Again, the differences among partisans are narrow.



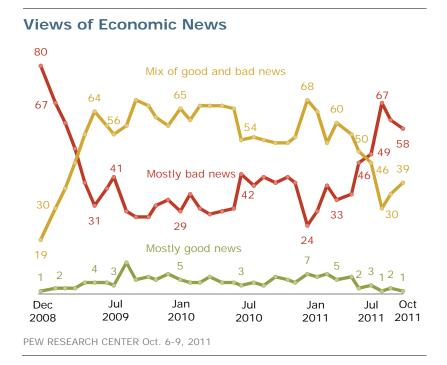
PEW RESEARCH CENTER Oct. 6-9, 2011

What the Public is Hearing About

Perceptions of Economic News Less Negative

Despite the economy's continuing troubles, more people now say they are hearing a mix of good and bad news about the economy than said so in August when negative impressions soared.

In the latest survey, 58% say they are hearing mostly bad economic news while 39% say they are hearing a mix of good and bad news. In August, more than twice as many said economic news was mostly bad than said it was mixed (67% vs. 30%).



Democrats offer a somewhat more upbeat assessment of economic news than they did in August and September. In August, a solid majority of Democrats (62%) said that

economic news was mostly bad, while 47% say this today. Half of Democrats (50%) now say that the news is mixed, up from 36% in August.

The number of Republicans who say they are hearing mostly bad economic news is unchanged from August (71% then vs. 70% now). About a quarter (26%) say they are hearing a mix of good and bad news. Among independents, 60% say they hearing mostly bad economic news, down from 69% in August. Nearly four-in-ten (37%) say they are hearing a mix of economic news.

These findings are based on the most recent installment of the weekly News Interest Index, an ongoing project of the Pew Research Center for the People & the Press. The index, building on the Center's longstanding research into public attentiveness

Dems See Economic News as Less Bleak

| % hearing mostly bad news about economy | Aug 4-7 | Sep 1-4 | Oct 6-9 |
|--|------------|------------|------------|
| | % | % | % |
| Total | 67 | 61 | 58 |
| Republican | 71 | 66 | 70 |
| Democrat | 62 | 58 | 47 |
| Independent | 69 | 65 | 60 |
| Following news about econ: | | | |
| Very closely | 72 | 65 | 63 |
| Less closely | 63 | 58 | 54 |
| PEW RESEARCH C 2011. | ENTER | Oct. 6 | -9, |

to major news stories, examines news interest as it relates to the news media's coverage. The weekly survey is conducted in conjunction with The Project for Excellence in Journalism's News Coverage Index, which monitors the news reported by major newspaper, television, radio and online news outlets on an ongoing basis. In the most recent week, data relating to news coverage were collected Oct. 3-9, and survey data measuring public interest in the top news stories of the week were collected Oct. 6-9 from a nationally representative sample of 1,000 adults.

About the News Interest Index

The *News Interest Index* is a weekly survey conducted by the Pew Research Center for the People & the Press aimed at gauging the public's interest in and reaction to major news events. This project has been undertaken in conjunction with the Project for Excellence in Journalism's *News Coverage Index*, an ongoing content analysis of the news. The News Coverage Index catalogues the news from top news organizations across five major sectors of the media: newspapers, network television, cable television, radio and the internet. Each week (from Monday through Sunday) PEJ compiles this data to identify the top stories for the week. (For more information about the Project for Excellence in Journalism's News Coverage Index, go to www.journalism.org.) The News Interest Index survey collects data from Thursday through Sunday to gauge public interest in the most covered stories of the week.

Results for this survey are based on telephone interviews conducted Oct. 6-9, 2011, among a national sample of 1,000 adults 18 years of age or older living in the continental United States (600 respondents were interviewed on a landline telephone, and 400 were interviewed on a cell phone, including 184 who had no landline telephone). The survey was conducted by interviewers at Princeton Data Source under the direction of Princeton Survey Research Associates International. A combination of landline and cell phone random digit dial samples were used; both samples were provided by Survey Sampling International. Interviews were conducted in English. Respondents in the landline sample were selected by randomly asking for the youngest adult male or female who is now at home. Interviews in the cell sample were conducted with the person who answered the phone, if that person was an adult 18 years of age or older.

The combined landline and cell phone sample are weighted using an iterative technique that matches gender, age, education, race, Hispanic origin, region, and population density to parameters from the March 2010 Census Bureau's Current Population Survey. The sample is also weighted to match current patterns of telephone status based on extrapolations from the 2010 National Health Interview Survey. The weighting procedure also accounts for the fact that respondents with both landline and cell phones have a greater probability of being included in the combined sample and adjusts for household size within the landline sample. Sampling errors and statistical tests of significance take into account the effect of weighting. The following table shows the sample sizes and the error attributable to sampling that would be expected at the 95% level of confidence for different groups in the survey:

| Group | Sample Size | Plus or minus |
|--------------|-------------|-----------------------|
| Total sample | 1,000 | 4.0 percentage points |
| Republicans | 265 | 7.5 percentage points |
| Democrats | 323 | 7.0 percentage points |
| Independents | 317 | 7.0 percentage points |

Sample sizes and sampling errors for other subgroups are available upon request.

In addition to sampling error, one should bear in mind that question wording and practical difficulties in conducting surveys can introduce error or bias into the findings of opinion polls.

© Pew Research Center, 2011

PEW RESEARCH CENTER NEWS INTEREST INDEX OCTOBER 6-9, 2011 OMNIBUS FINAL TOPLINE N=1000

ASK ALL:

PEW.1 As I read a list of some stories covered by news organizations this past week, please tell me if you happened to follow each news story very closely, fairly closely, not too closely, or not at all closely. First, **[INSERT ITEM; RANDOMIZE;] [IF NECESSARY** "Did you follow **[ITEM]** very closely, fairly closely, not too closely or not at all closely?"]

| _ | | Very <u>closely</u> | Fairly <u>closely</u> | Not too <u>closely</u> | Not at all <u>closely</u> | (VOL.) <u>DK/Ref</u> |
|----|--|------------------------|--------------------------|---------------------------|------------------------------|--------------------------------|
| а. | The death of Steve Jobs October 6-9, 2011 | 24 | 30 | 25 | 20 | 1 |
| | August 25-28, 2011: Steve Jobs resigning | 10 | | <i></i> | 10 | 0 |
| | as CEO of Apple | 12 | 20 | 26 | 40 | 2 |
| | TREND FOR COMPARISON: | | | | | |
| | March 24-27, 2011: <i>The death of actress</i> | 11 | 25 | 22 | 21 | 1 |
| | Elizabeth Taylor | 11 | 25 | 32 | 31 | 1 |
| | July 2-5, 2009: The death of singer Michael | 25 | 29 | 28 | 18 | 1 |
| | <i>Jackson</i> June 26-29, 2009 | 30 | 28 | 23 | 19 | * |
| | March 20-23, 2009: Death of actress | 30 | 20 | 23 | 19 | |
| | Natasha Richardson in a skiing accident | 18 | 28 | 24 | 30 | * |
| | October 3-6, 2008: Death of Paul Newman | 19 | 20 | 24 | 23 | 1 |
| | January 25-28, 2008: Death of actor Heath | 1.2 | 27 | 20 | 25 | 1 |
| | Ledger | 13 | 29 | 27 | 30 | 1 |
| | March 2-5, 2007: <i>Death of Anna Nicole</i> | 15 | 27 | 27 | 50 | 1 |
| | Smith | 14 | 19 | 30 | 36 | 1 |
| | February 23-26, 2007 | 13 | 22 | 33 | 31 | 1 |
| | February 16-19, 2007 | 14 | 25 | 29 | 31 | 1 |
| | February 9-12, 2007 | 11 | 27 | 31 | 30 | 1 |
| | September, 2006: <i>Death of the Crocodile</i> | | | 0. | 00 | • |
| | Hunter, Steve Irwin, from a stingray strike | 30 | 36 | 21 | 12 | 1 |
| | December, 2001: <i>Death of former Beatle</i> | | | | | |
| | George Harrison | 10 | 23 | 30 | 35 | 2 |
| | July, 1999: Death of John F. Kennedy Jr., | | | | | |
| | his wife and sister-in-law in a plane crash | | | | | |
| | near Martha's Vineyard | 54 | 29 | 13 | 4 | 0 |
| | March, 1999: Death of former baseball | | | | | |
| | player Joe DiMaggio | 18 | 33 | 27 | 21 | 1 |
| | June, 1998: The death of Frank Sinatra | 17 | 31 | 31 | 20 | 1 |
| | September, 1997: The death of Princess | | | | | |
| | Diana | 54 | 31 | 11 | 4 | * |
| | August, 1995: The death of Jerry Garcia | 9 | 19 | 23 | 45 | 4 |
| | August, 1995: The death of Mickey Mantle | 24 | 36 | 21 | 18 | 1 |
| | May, 1994: The suicide of rock star Kurt | | | | | |
| | Cobain | 7 | 14 | 25 | 52 | 2 |
| b. | The current situation and events in Afghanistan | | | | | |
| | October 6-9, 2011 | 20 | 28 | 25 | 26 | 1 |
| | TREND FOR COMPARISON: | 20 | 20 | 23 | 20 | |
| | September 15-18, 2011: Attacks on the | | | | | |
| | U.S. embassy and NATO's headquarters in | | | | | |
| | Afghanistan | 16 | 24 | 22 | 37 | 1 |
| | September 1-4, 2011: The current | .0 | - 1 | | 0, | ' |
| | situation and events in Afghanistan | 17 | 32 | 26 | 25 | * |
| | August 11-14, 2011: The 30 U.S. troops | ., | <u>.</u> | 20 | 20 | |
| | killed in Afghanistan in a helicopter attack | 39 | 33 | 13 | 14 | 1 |
| | | 27 | 20 | | | • |

| N.1 CONTINUED | | | | | |
|---|------------------------|--------------------------|---------------------------|------------------------------|--------------------------------|
| | Very <u>closely</u> | Fairly <u>closely</u> | Not too <u>closely</u> | Not at all <u>closely</u> | (VOL.) <u>DK/Ref</u> |
| June 30-July 3, 2011: <i>The current situation and events in Afghanistan</i> June 23-26, 2011: <i>Discussions in</i> | 22 | 34 | 24 | 20 | 1 |
| Washington about U.S. troop levels in Afghanistan | 27 | 32 | 20 | 20 | 1 |
| June 2-5, 2011: <i>The current situation and events in Afghanistan</i> March 3-6, 2011: <i>U.S. airmen killed at an</i> | 20 | 35 | 23 | 21 | 1 |
| <i>airport in Frankfort, Germany</i> December 16-19, 2010: <i>The Obama</i> | 16 | 22 | 19 | 42 | 1 |
| <i>administration's review of the Afghanistan war strategy</i> December 9-12, 2010: <i>The current</i> | 17 | 26 | 25 | 31 | 1 |
| situation and events in Afghanistan | 24 | 31 | 22 | 22 | 1 |
| November 18-21, 2010 | 27 | 33 | 21 | 18 | 1 |
| October 21-24, 2010 | 21 | 34 | 23 | 21 | 1 |
| October 7-10, 2010 | 21 | 36 | 20 | 22 | 1 |
| September 30-October 3, 2010 | 23 | 37 | 20 | 15 | 1 |
| | 23 29 | 40 | 23 19 | 15 | 1 |
| September 23-26, 2010 | 30 | | | 17 | * |
| September 9-12, 2010 | 30 34 | 33 25 | 20 | 9 | * |
| July 29-August 1, 2010 | | 35 | 22 | | * |
| July 15-18, 2010 | 22 | 33 | 23 | 22 | |
| July 8-11, 2010 | 23 | 32 | 24 | 20 | 1 |
| July 1-5, 2010 | 29 | 34 | 23 | 14 | 1 |
| June 24-27, 2010: General Stanley | | | | | |
| McChrystal resigning as head of U.S. forces in Afghanistan after being quoted criticizing President Obama and his Afghanistan | | | | | |
| strategy | 28 | 31 | 19 | 21 | 1 |
| June 17-20, 2010 | 21 | 30 | 27 | 22 | * |
| May 20-23, 2010 | 22 | 33 | 25 | 20 | * |
| April 9-12, 2010 | 21 | 29 | 27 | 22 | 1 |
| February 19-22, 2010: The U.S. military | | | | | |
| effort in Afghanistan January 8-11, 2010: Suicide bombing that killed seven Americans at a CIA base in | 24 | 36 | 21 | 19 | * |
| Afghanistan December 11-14, 2009: The U.S. military | 24 | 31 | 27 | 17 | 1 |
| effort in Afghanistan December 4-7, 2009: President Obama's | 35 | 33 | 18 | 13 | * |
| decision to send more U.S. troops to Afghanistan | 43 | 33 | 14 | 8 | 1 |
| November 20-23, 2009: <i>The debate over</i> whether to send more troops to | | | | | |
| Afghanistan | 29 | 31 | 17 | 22 | 1 |
| November 13-16, 2009 November 6-9, 2009: <i>The U.S. military</i> | 29 | 28 | 20 | 22 | 1 |
| effort in Afghanistan | 22 | 35 | 24 | 18 | * |
| October 30-November 2, 2009 | 24 | 32 | 21 | 22 | * |
| October 23-26, 2009 | 32 | 29 | 21 | 18 | * |
| October 16-19, 2009 | 25 | 31 | 20 | 24 | * |
| September 25-28, 2009: The debate over whether to send more troops to | | | | | |
| Afghanistan | 27 | 40 | 17 | 16 | * |
| September 18-21, 2009: The U.S. military | | | | | |
| effort in Afghanistan | 26 | 33 | 25 | 16 | * |
| September 11-14, 2009 | 25 | 35 | 22 | 18 | 1 |
| September 3-6, 2009 | 23 | 33 | 23 | 21 | 0 |
| August 7-10, 2009 | 24 | 32 | 23 | 21 | 1 |
| | | | | | |

С.

| W.1 CONTINUED | | | | | |
|--|----------------|----------------|----------------|----------------|--------|
| | Very | Fairly | Not too | Not at all | (VOL.) |
| March 00.00.0000 | <u>closely</u> | <u>closely</u> | <u>closely</u> | <u>closely</u> | DK/Ref |
| March 20-23, 2009 | 24 | 32 | 22 | 22 | * |
| February 20-23, 2009: The Obama | | | | | |
| administration's decision to send 17,000 | 07 | ~~ | ~ ~ | 10 | - |
| additional U.S. troops to Afghanistan | 27 | 29 | 24 | 19 | 1 |
| January 30-February 2, 2009: The U.S. | <i></i> | | | | |
| military effort in Afghanistan | 26 | 34 | 24 | 16 | * |
| January 2-4, 2009 | 22 | 33 | 23 | 21 | 1 |
| October 24-27, 2008 | 28 | 32 | 22 | 17 | 1 |
| October 10-13, 2008: The military effort in | | | | | |
| Afghanistan against Taliban fighters | 19 | 34 | 29 | 18 | * |
| September 12-15, 2008 | 21 | 34 | 25 | 19 | 1 |
| August 29-31, 2008 | 18 | 27 | 32 | 23 | * |
| August 19-22, 2008: A terrorist bombing at | | | | | |
| the U.S. embassy in Yemen | 15 | 27 | 31 | 26 | 1 |
| July 18-21, 2008: The military effort in | | | | | |
| Afghanistan against Taliban fighters | 27 | 33 | 24 | 16 | * |
| July 11-14, 2008 | 19 | 28 | 29 | 23 | 1 |
| July 3-7, 2008 | 19 | 28 | 32 | 21 | * |
| June 20-23, 2008 | 20 | 30 | 30 | 20 | * |
| March 2-5, 2007: A bombing in Afghanistan | | | | | |
| near where Vice President Cheney was | | | | | |
| staying | 19 | 33 | 26 | 21 | 1 |
| Late July, 2002: The U.S. military effort in | | | | | |
| Afghanistan | 41 | 38 | 13 | 7 | 1 |
| June, 2002 | 38 | 32 | 20 | 9 | 1 |
| April, 2002 | 39 | 39 | 13 | 8 | 1 |
| Early April, 2002 | 45 | 37 | 12 | 5 | 1 |
| February, 2002 | 47 | 39 | 8 | 5 | 1 |
| 9January, 2002 | 51 | 35 | 9 | 4 | 1 |
| December, 2001 | 44 | 38 | 12 | 5 | 1 |
| Mid-November, 2001 | 49 | 36 | 11 | 3 | 1 |
| Early November, 2001 | 45 | 36 | 12 | 6 | 1 |
| Mid-October, 2001 | 51 | 35 | 10 | 3 | 1 |
| October, 2000: The terrorist attack on the | | | | | |
| navy warship U.S.S. Cole | 44 | 35 | 12 | 9 | * |
| August, 1998: The bombing at U.S. | | | | | |
| embassies in Kenya and Tanzania | 27 | 37 | 18 | 18 | * |
| July, 1996: The bombing of a military base | | | | | |
| in Saudi Arabia | 32 | 36 | 20 | 12 | * |
| | | | | | |
| Anti-Wall Street protests in New York and | | | | | |
| other cities | | | | | |
| October 6-9, 2011 | 17 | 25 | 22 | 35 | 1 |
| TRENDS FOR COMPARISON: | | | | | |
| March 10-13, 2011: Disputes in Wisconsin | | | | | |
| and other states between state | | | | | |
| governments and public employee unions | 30 | 26 | 18 | 25 | 1 |
| March 3-6, 2011 | 29 | 24 | 19 | 27 | 1 |
| February 24-27, 2011 | 36 | 22 | 15 | 26 | 1 |
| April 17-20, 2009: Tea party protests | | | | | |
| against taxes and government spending | 27 | 25 | 22 | 25 | 1 |
| | | | | | |

| PE | W.1 CONTINUED | | | | | |
|----|--|----------------|----------------|----------------|----------------|--------|
| | | Very | Fairly | Not too | Not at all | (VOL.) |
| | | <u>closely</u> | <u>closely</u> | <u>closely</u> | <u>closely</u> | DK/Ref |
| d. | Amanda Knox returning to the United States | | | | | |
| | after an Italian court overturned her murder | | | | | |
| | conviction | | | | | |
| | October 6-9, 2011 | 13 | 26 | 29 | 31 | 1 |
| | TRENDS FOR COMPARISON: | | | | | |
| | July 7-10, 2011: Casey Anthony being | | | | | |
| | found not guilty of the murder of her | | | | | |
| | daughter | 29 | 27 | 25 | 18 | 1 |
| | TRENDS FOR COMPARISON: | 27 | 27 | 20 | 10 | • |
| | September, 2006: News about the | | | | | |
| | JonBenet Ramsey case | 16 | 26 | 31 | 26 | 1 |
| | | 10 | 20 | 31 | 20 | I |
| | December, 2004: The conviction of Scott | | | | | |
| | Peterson for the murder of his wife, Laci | | | | | |
| | Peterson | 21 | 27 | 27 | 24 | 1 |
| | April, 2004: The murder of Laci Peterson, | | | | | |
| | the pregnant California woman whose | | | | | |
| | husband has been charged in her death | 20 | 37 | 24 | 17 | 2 |
| | July, 2003 | 22 | 34 | 26 | 17 | 1 |
| | May, 2003 | 31 | 31 | 21 | 16 | 1 |
| | November, 1997: The trial of the British au | | | | | |
| | pair accused of murdering an 8-month old | | | | | |
| | child | 29 | 36 | 20 | 14 | 1 |
| | February, 1997: The verdict in the civil | 27 | 50 | 20 | 14 | 1 |
| | | 20 | 20 | 10 | 20 | 1 |
| | Trial of O.J. Simpson | 30 | 30 | 19 | 20 | 1 |
| | December, 1996: The civil trial of O.J. | | | | | |
| | Simpson | 28 | 27 | 20 | 25 | * |
| | September, 1995: The O.J. Simpson trial | 23 | 32 | 22 | 22 | 1 |
| | August, 1995 | 19 | 28 | 25 | 27 | 1 |
| | June, 1995 | 15 | 24 | 28 | 33 | * |
| | March, 1995 | 23 | 30 | 23 | 23 | 1 |
| | February, 1995 | 23 | 33 | 24 | 19 | 1 |
| | December, 1994 | 23 | 29 | 25 | 22 | 1 |
| | October, 1994 | 25 | 32 | 24 | 17 | 2 |
| | September, 1994 | 30 | 33 | 22 | 15 | * |
| | June, 1994: The arrest of O.J. Simpson for | 00 | 00 | 22 | 10 | |
| | the alleged murder of his former wife and a | | | | | |
| | | 40 | 20 | 17 | / | 1 |
| | male companion | 48 | 29 | 16 | 6 | 1 |
| | March, 1994: The conviction of Lyle and | | | | | |
| | Erik Menendez for murdering their parents | 14 | 26 | 36 | 24 | * |
| | January, 1994: The trial of the Menendez | | | | | |
| | brothers for the murder of their parents | 12 | 28 | 34 | 25 | 1 |
| | | | | | | |
| e. | News about candidates for the 2012 | | | | | |
| | presidential elections | | | | | |
| | October 6-9, 2011 | 25 | 25 | 23 | 27 | 1 |
| | September 29-October 2, 2011 | 27 | 26 | 21 | 25 | * |
| | September 22-25, 2011 | 25 | 26 | 23 | 25 | 1 |
| | September 15-18, 2011 | 23 | 28 | 23 | 27 | 1 |
| | | | | | | * |
| | September 8-11, 2011 | 22 | 26 | 21 | 31 | |
| | September 1-4, 2011 | 22 | 23 | 22 | 32 | 1 |
| | August 25-28, 2011 | 22 | 22 | 22 | 33 | 1 |
| | August 18-21, 2011 | 27 | 26 | 19 | 28 | 1 |
| | August 11-14, 2011 | 19 | 24 | 20 | 36 | 1 |
| | August 4-7, 2011 | 18 | 21 | 22 | 37 | 1 |
| | July 28-31, 2011 | 17 | 27 | 21 | 35 | 1 |
| | July 21-24, 2011 | 17 | 22 | 28 | 32 | * |
| | July 14-17, 2011 | 18 | 26 | 27 | 28 | 1 |
| | July 7-10, 2011 | 16 | 23 | 27 | 33 | 1 |
| | June 30-July 3, 2011 | 21 | 28 | 24 | 25 | 2 |
| | ······································ | - · | | | | - |

| W.1 CONTINUED | | | | | |
|--|----------------------|----------|----------|------------|-------------|
| | Very | Fairly | Not too | Not at all | (VOL.) |
| lupa 22 26 2011 | <u>closely</u> 19 | closely | closely | closely | DK/Ref * |
| June 23-26, 2011 | | 26 | 24 | 31 | * |
| June 16-19, 2011 | 23 | 29 | 23 | 25 | |
| June 9-12, 2011 | 18 | 30 | 22 | 30 | 1 * |
| June 2-5, 2011 | 21 | 31 | 22 | 26 | * |
| May 26-29, 2011 | 20 | 27 | 24 | 28 | |
| May 19-22, 2011 | 15 | 27 | 24 | 32 | 1 |
| May 12-15, 2011 | 15 | 22 | 26 | 35 | 1 |
| May 5-8, 2011 | 16 | 24 | 27 | 32 | 1 |
| April 21-25, 2011 | 18 | 26 | 23 | 32 | 1 |
| April 14-17, 2011 | 20 | 23 | 29 | 27 | 1 |
| March 24-27, 2011 | 13 | 19 | 26 | 41 | 1 |
| March 10-13, 2011 | 15 | 21 | 26 | 38 | 0 |
| February 10-13, 2011 | 16 | 19 | 24 | 40 | * |
| February 3-6, 2011 | 15 | 20 | 23 | 42 | * |
| TRENDS FOR COMPARISON: | | | | | |
| 2008 Election | | | | | |
| October 31-November 3, 2008: News | | | | | |
| about the presidential election | 57 | 29 | 9 | 5 | * |
| October 24-27, 2008: News about | | | | | |
| candidates for the 2008 presidential | | | | | |
| election | 44 | 36 | 11 | 8 | 1 |
| October 17-20, 2008 | 61 | 28 | 7 | 4 | * |
| October 10-13, 2008 | 52 | 31 | 12 | 5 | * |
| October 3-6, 2008 | 57 | 31 | 8 | 4 | * |
| September 26-29, 2008 | 56 | 29 | 10 | 5 | * |
| September 19-22, 2008 | 47 | 33 | 14 | 6 | * |
| September 12-15, 2008 | 40 | 38 | 14 | 7 | 1 |
| September 5-8, 2008 | 45 | 39 | 12 | 4 | * |
| August 29-31, 2008 | 45 | 32 | 15 | 8 | * |
| August 22-25, 2008 | 31 | 36 | 22 | 11 | * |
| August 15-18, 2008 | 25 | 41 | 19 | 14 | 1 |
| August 8-11, 2008 | 27 | 38 | 22 | 13 | * |
| August 1-4, 2008 | 30 | 42 | 19 | 9 | * |
| July 25-28, 2008 | 30 | 34 | 21 | 15 | * |
| July 18-21, 2008 | 30 | 35 | 21 | 14 | * |
| July 11-14, 2008 | 28 | 34 | 22 | 15 | 1 |
| July 3-7, 2008 | 25 | 35 | 23 | 17 | * |
| June 27-30, 2008 | 39 | 33 | 18 | 10 | * |
| June 20-23, 2008 | 28 | 38 | 22 | 12 | * |
| June 13-16, 2008 | 35 | 35 | 20 | 10 | * |
| June 6-9, 2008 | 38 | 35 | 17 | 10 | * |
| May 30-June 2, 2008 | 30 | 35 | 21 | 14 | * |
| May 22-25, 2008 | 32 | 37 | 20 | 11 | * |
| May 16-19, 2008 | 33 | 37 | 19 | 10 | 1 |
| May 9-12, 2008 | 35 | 36 | 18 | 11 | * |
| May 2-5, 2008 | 27 | 35 | 23 | 14 | 1 |
| April 25-28, 2008 | 34 | 37 | 18 | 11 | * |
| April 18-21, 2008 | 29 | 41 | 19 | 10 | 1 |
| April 11-14, 2008 | 31 | 37 | 22 | 10 | * |
| April 4-7, 2008 | 33 | 36 | 17 | 14 | * |
| • | 31 | 30 41 | 18 | 14 | * |
| March 28-31, 2008 March 20-24, 2008 | 34 | 37 | 18 | 10 | * |
| March 20-24, 2008 | | | | | * |
| March 14-17, 2008 March 7, 10, 2008 | 40 | 37 | 16 15 | 7 | |
| March 7-10, 2008 | 39 | 36 | 15 14 | 9 | 1 * |
| February 29-March 3, 2008 | 43 | 34 | 14 | 9 | * |
| February 22-25, 2008 | 42 | 37 | 13 | 8 | * |
| February 15-18, 2008 | 44 | 36 | 10 | 10 | |
| February 8-11, 2008 | 39 | 37 | 15 | 9 | 0 * |
| February 1-4, 2008 | 37 | 35 | 16 | 12 | |
| | | | | | |

| N.1 CONTINUED | | | | | |
|--|----------------|----------------|----------------|----------------|---------------|
| | Very | Fairly | Not too | Not at all | (VOL.) |
| | <u>closely</u> | <u>closely</u> | <u>closely</u> | <u>closely</u> | <u>DK/Ref</u> |
| January 25-28, 2008 | 36 | 37 | 14 | 12 | 1 |
| January 18-21, 2008 | 36 | 34 | 18 | 12 | * |
| January 11-14, 2008: News about the New | | | | | |
| Hampshire primaries and the presidential | | | | | |
| campaign | 32 | 31 | 19 | 17 | 1 |
| January 4-7, 2008: News about candidates | | | | | |
| for the 2008 presidential election | 33 | 36 | 19 | 11 | 1 |
| December 14-17, 2007 | 25 | 34 | 22 | 19 | * |
| December 7-10, 2007 | 24 | 35 | 22 | 19 | * |
| November 30 – December 3, 2007 | 23 | 35 | 23 | 19 | * |
| November 23-26, 2007 | 20 | 33 | 26 | 20 | 1 |
| November 16-19, 2007 | 26 | 33 | 21 | 19 | 1 |
| November 9-12, 2007 | 21 | 33 | 25 | 21 | * |
| November 2-5, 2007 | 27 | 30 | 21 | 21 | 1 |
| October 26-29, 2007 | 21 | 34 | 26 | 19 | * |
| October 19-22, 2007 | 23 | 32 | 22 | 23 | * |
| October 12-15, 2007 | 13 | 31 | 26 | 30 | * |
| October 5-8, 2007 | 22 | 30 | 24 | 24 | * |
| September 28 – October 1, 2007 | 21 | 34 | 25 | 20 | * |
| September 21-24, 2007 | 24 | 31 | 22 | 23 | * |
| September 14-17, 2007 | 22 | 31 | 24 | 23 | * |
| September 7-10, 2007 | 18 | 34 | 26 | 22 | * |
| August 30-September 2, 2007 | 19 | 35 | 21 | 25 | * |
| August 24-27, 2007 | 22 | 28 | 24 | 26 | * |
| August 17-20, 2007 | 19 | 27 | 24 | 30 | * |
| August 10-13, 2007 | 23 | 32 | 21 | 24 | * |
| August 3-6, 2007 | 19 | 31 | 25 | 25 | * |
| July 27-30, 2007 | 19 | 32 | 22 | 26 | 1 |
| July 20-23, 2007 | 16 | 26 | 30 | 27 | 1 |
| July 13-16, 2007 | 17 | 29 | 27 | 27 | * |
| July 6-9, 2007 | 24 | 29 | 24 | 22 | 1 |
| June 29-July 2, 2007 | 24 | 32 | 25 | 23 | * |
| June 22-25, 2007 | 18 | 31 | 23 | 30 | * |
| June 15-18, 2007 | 17 | 32 | 26 | 25 | * |
| June 8-11, 2007 | 19 | 30 | 20 | 26 | 1 |
| | 16 | 27 | 32 | 24 | 1 |
| June 1-4, 2007 May 24, 27, 2007 | 22 | 33 | 23 | 24 | * |
| May 24-27, 2007 | | | | 22 | * |
| May 18-21, 2007 | 18 | 31 | 24 | | 1 |
| May 11-14, 2007 | 18 23 | 30 34 | 23 | 28 21 | 1 |
| May 4-7, 2007 | | | 21 29 | | 1 |
| April 27-30, 2007 | 14 | 30 | | 26 | * |
| April 20-23, 2007 | 18 | 28 | 27 | 27 | * |
| April 12-16, 2007 | 18 25 | 28 | 27 | 27 | * |
| April 5-9, 2007 | 25 | 30 | 26 | 19 | |
| March 30-April 2, 2007 | 20 | 29 | 27 | 23 | 1 * |
| March 23-26, 2007 | 20 | 32 | 22 | 26 | |
| March 16-19, 2007 | 15 | 28 | 29 | 27 | 1 |
| March 9-12, 2007 | 24 | 30 | 23 | 23 | * |
| March 2-5, 2007 | 19 | 31 | 26 | 23 | 1 |
| February 23-26, 2007 | 22 | 33 | 24 | 21 | * |
| February 16-19, 2007 | 18 | 32 | 22 | 27 | 1 |
| February 9-12, 2007 | 24 | 30 | 24 | 21 | 1 |
| February 2-5, 2007 | 24 | 36 | 22 | 18 | * |
| January 26-29, 2007 | 24 | 33 | 23 | 20 | * |
| January 19-22, 2007: Recent | | | | | |
| announcements by prominent Democrats | | | | | |
| about plans to run for president in 2008 | 24 | 27 | 22 | 26 | 1 |
| | | | | | |

| W.1 CONTINUED | | | | | |
|---|------------------------|--------------------------|---------------------------|------------------------------|--------------------------------|
| | Very <u>closely</u> | Fairly <u>closely</u> | Not too <u>closely</u> | Not at all <u>closely</u> | (VOL.) <u>DK/Ref</u> |
| 2004 Election | <u>010301</u> | <u>010301</u> | <u>olosoly</u> | <u>010301y</u> | |
| November, 2004: News about the | | | | | |
| presidential election | 47 | 35 | 10 | 7 | 1 |
| Mid-October, 2004: News about candidates | | | | | |
| for the 2004 presidential election | 46 | 30 | 12 | 11 | 1 |
| September, 2004 | 40 | 34 | 14 | 11 | 1 |
| August, 2004 | 32 | 38 | 16 | 14 | * |
| July, 2004 | 29 | 37 | 18 | 15 | 1 |
| June, 2004 | 28 | 34 | 19 | 18 | 1 |
| April, 2004 | 31 | 33 | 19 | 16 | 1 |
| Mid-March, 2004 | 35 | 34 | 18 | 13 | * |
| Late February, 2004 (GAP) | 24 | 40 | 23 | 12 | 1 |
| Early February, 2004: The race for the | 24 | 40 | 20 | 12 | 1 |
| | 29 | 37 | 20 | 13 | 1 |
| Democratic presidential nomination | 29 16 | 30 | 20 | 26 | 1 |
| Mid-January, 2004 | | | | | 1 |
| Early January, 2004 | 14 | 32 | 30 | 23 | |
| December, 2003 | 16 | 26 | 27 | 30 | 1 |
| November, 2003 | 11 | 26 | 34 | 28 | 1 |
| October, 2003 | 12 | 27 | 28 | 32 | 1 |
| September, 2003 | 17 | 25 | 30 | 27 | 1 |
| Mid-August, 2003 | 12 | 27 | 27 | 33 | 1 |
| May, 2003 | 8 | 19 | 31 | 41 | 1 |
| January, 2003: Recent announcements by | | | | | |
| prominent Democrats about plans to run | | | | | |
| for president in 2004 | 14 | 28 | 29 | 28 | 1 |
| 2000 Election | | | | | |
| Early November, 2000: News about the | | | | | |
| presidential election | 33 | 41 | 15 | 10 | 1 |
| Mid-October, 2000: News about the | | | | | |
| presidential election campaign | 36 | 35 | 17 | 11 | 1 |
| Early October, 2000 | 35 | 35 | 19 | 10 | 1 |
| September, 2000 | 22 | 42 | 21 | 15 | 1 |
| July, 2000: News about candidates for the | | | | | |
| 2000 presidential election | 21 | 38 | 20 | 20 | 1 |
| June, 2000 | 23 | 32 | 23 | 21 | 1 |
| Мау, 2000 | 18 | 33 | 26 | 23 | * |
| April, 2000 | 18 | 39 | 22 | 20 | 1 |
| March, 2000 | 26 | 41 | 19 | 13 | 1 |
| February, 2000 | 26 | 36 | 21 | 17 | * |
| January, 2000 | 19 | 34 | 28 | 18 | 1 |
| December, 1999 | 16 | 36 | 24 | 23 | 1 |
| October, 1999 | 17 | 32 | 28 | 22 | 1 |
| September, 1999 | 15 | 31 | 33 | 20 | 1 |
| July, 1999 | 15 | 38 | 24 | 22 | 1 |
| June, 1999 | 11 | 25 | 29 | 34 | 1 |
| 1996 Election | | | | | |
| November, 1996: News about the | | | | | |
| presidential election | 28 | 42 | 19 | 10 | * |
| October, 1996: <i>News about the presidential</i> | 20 | 12 | 17 | 10 | |
| election campaign | 31 | 39 | 18 | 12 | * |
| Early September, 1996 | 24 | 36 | 23 | 17 | * |
| 5 | 24 | 40 | 23 | 14 | 1 |
| July, 1996 | | | | | ۱ * |
| April, 1996 March, 1996: Nows about the Benublican | 23 | 35 | 25 | 17 | |
| March, 1996: News about the Republican | 24 | 4.4 | 20 | 10 | * |
| presidential candidates | 26 | 41 | 20 | 13 | |
| January, 1996 | 10 | 34 | 31 | 24 | 1 * |
| October, 1995 | 12 | 36 | 30 | 22 | * |
| August, 1995 | 13 | 34 | 28 | 25 | |
| June, 1995 | 11 | 31 | 31 | 26 | 1 |

f.

| W.1 CONTINUED | | | | | |
|---|------------------------|--------------------------|---------------------------|------------------------------|--------------------------------|
| | Very <u>closely</u> | Fairly <u>closely</u> | Not too <u>closely</u> | Not at all <u>closely</u> | (VOL.) <u>DK/Ref</u> |
| 1992 Election | | | | | |
| October, 1992: <i>News about the presidential election (RVs)</i> | 55 | 36 | 8 | 2 | 0 |
| September, 1992: News about the | | | | | |
| presidential election campaign | 42 | 37 | 13 | 8 | * |
| August, 1992: News about the presidential | | | | | |
| election (RVs) | 36 | 51 | 11 | 2 | 0 |
| July, 1992: News about the presidential | | | | | |
| campaign | 20 | 45 | 26 | 9 | * |
| May, 1992: The presidential election | | | | | |
| campaign | 32 | 44 | 16 | 8 | * |
| March, 1992: The race for the Democratic | | | | | |
| presidential nomination | 35 | 40 | 16 | 9 | * |
| March, 1992: The race for the Republican | | | | 4.0 | |
| presidential nomination | 25 | 40 | 22 | 13 | 1 |
| February 1992: The Democratic primary in | 10 | 0.1 | 0.4 | 0.4 | * |
| New Hampshire | 19 | 31 | 26 | 24 | ^ |
| February, 1992: <i>The Republican primary in</i> New Hampshire | 19 | 31 | 26 | 22 | 1 |
| | 19 | 51 | 20 | 23 | 1 |
| January, 1992: News about the Democratic candidates for the presidential nomination | 11 | 25 | 36 | 27 | 1 |
| December, 1991 | 10 | 28 | 32 | 30 | * |
| October, 1991 | 12 | 26 | 31 | 29 | 2 |
| October, 1988: <i>News about the presidential</i> | 12 | 20 | 51 | 27 | 2 |
| campaign in 1988 (RVs) | 43 | 44 | 11 | 2 | * |
| 1988 Election | | | | _ | |
| August, 1988 (RVs) | 39 | 45 | 13 | 3 | * |
| May, 1988 (RVs) | 22 | 46 | 23 | 6 | 3 |
| November, 1987: News about the | | | | | |
| Democratic candidates for the presidential | | | | | |
| nomination | 15 | 28 | 35 | 21 | 1 |
| November, 1987: News about the | | | | | |
| Republican candidates for the presidential | | | | | |
| nomination | 13 | 28 | 36 | 22 | 1 |
| September, 1987: <i>Coverage of the</i> | | | | | |
| Democratic and Republican candidates for | 14 | 2.4 | 27 | 14 | 1 |
| the presidential nomination | 14 | 34 | 37 | 14 | 1 |
| Reports about the condition of the U.S. | | | | | |
| economy | | | | | |
| October 6-9, 2011 | 43 | 28 | 14 | 14 | 1 |
| September 29-October 2, 2011 | 46 | 26 | 14 | 14 | * |
| September 22-25, 2011 | 44 | 33 | 11 | 11 | * |
| September 8-11, 2011 | 40 | 30 | 15 | 14 | 1 |
| September 1-4, 2011 | 44 | 30 | 11 | 15 | * |
| August 25-28, 2011 | 44 | 28 | 14 | 13 | 1 |
| August 18-21, 2011 | 44 | 29 | 12 | 14 | 1 |
| August 4-7, 2011 | 46 | 30 | 11 | 13 | 1 |
| July 28-31, 2011 | 43 | 30 | 13 | 13 | * |
| July 21-24, 2011 | 41 | 32 | 13 | 13 | 1 |
| July 14-17, 2011 | 41 | 30 | 14 | 14 | 1 |
| July 7-10, 2011 | 36 | 30 | 15 | 18 | 1 |
| June 30-July 3, 2011 | 38 | 32 | 13 | 16 | 1 |
| June 23-26, 2011 | 37 | 29 | 15 | 19 | * |
| June 16-19, 2011 | 39 | 33 | 14 | 13 | |
| June 9-12, 2011 | 39 25 | 30 | 15 | 16 | 1 * |
| June 2-5, 2011 May 19, 22, 2011 | 35 | 34 | 17 17 | 14 16 | * |
| May 19-22, 2011 May 12-15, 2011 | 33 32 | 34 32 | 17 17 | 16 18 | 2 |
| Way 12-13, 2011 | 52 | JZ | 17 | 10 | 2 |

| W.1 CONTINUED | | | | | |
|--|----------------|----------------|----------------|----------------|--------|
| | Very | Fairly | Not too | Not at all | (VOL.) |
| NA 5 0 0014 | <u>closely</u> | <u>closely</u> | <u>closely</u> | <u>closely</u> | DK/Ref |
| May 5-8, 2011 | 40 | 35 | 15 | 9 | 1 * |
| April 21-25, 2011 | 41 | 33 | 12 | 14 | |
| April 14-17, 2011 | 44 | 30 | 14 | 12 | 1 * |
| April 7-10, 2011 | 46 | 30 | 14 | 10 | |
| March 31-April 3, 2011 | 42 | 31 | 16 | 11 | 0 * |
| March 24-27, 2011 | 36 | 32 | 17 | 15 | * |
| March 17-20, 2011 | 38 | 32 | 17 | 13 | * |
| March 10-13, 2011 | 40 | 30 | 16 | 13 | |
| March 3-6, 2011 | 37 | 31 | 17 | 13 | 1 * |
| February 24-27, 2011 | 49 | 29 | 11 | 10 | * |
| February 17-20, 2011 | 35 | 33 | 14 | 17 | * |
| February 10-13, 2011 | 36 | 34 | 13 | 16 | * |
| February 3-6, 2011 | 35 | 37 | 14 | 14 | |
| January 20-23, 2011 | 37 | 33 | 14 | 15 | 1 |
| January 13-16, 2011 | 37 | 29 | 15 | 18 | 1 |
| January 6-9, 2011 | 39 | 37 | 11 | 12 | 1 |
| December 16-19, 2010 | 39 | 31 | 14 | 15 | 2 1 |
| December 9-12, 2010 | 39 52 | 30 | 14 | 16 9 | + + |
| December 2-5, 2010 | | 28 31 | 11 | | * |
| November 18-21, 2010 | 46 38 | 30 | 11 15 | 11 16 | 1 |
| November 11-14, 2010 November 4-7, 2010 | 30 44 | 30 | 15 | 13 | ۱ * |
| October 28-November 1, 2010 | 44 39 | 32 34 | 11 | 15 | 1 |
| October 21-24, 2010 | 41 | 29 | 14 | 14 | 1 |
| October 14-17, 2010 | 41 | 33 | 14 | 14 | * |
| October 7-10, 2010 | 36 | 33 | 12 | 15 | 1 |
| September 30-October 3, 2010 | 43 | 35 | 10 | 11 | 1 |
| September 23-26, 2010 | 43 | 34 | 13 | 9 | 1 |
| September 16-19, 2010 | 37 | 30 | 16 | 16 | 1 |
| September 2-6, 2010 | 43 | 31 | 13 | 12 | * |
| August 19-22, 2010 | 39 | 31 | 14 | 15 | 1 |
| August 5-8, 2010 | 39 | 33 | 14 | 13 | 1 |
| July 29-August 1, 2010 | 51 | 33 | 11 | 5 | * |
| July 22-25, 2010 | 46 | 33 | 14 | 6 | 1 |
| July 15-18, 2010 | 37 | 33 | 14 | 15 | 1 |
| July 8-11, 2010 | 36 | 33 | 15 | 16 | * |
| July 1-5, 2010 | 48 | 30 | 13 | 8 | * |
| June 24-27, 2010 | 37 | 37 | 15 | 11 | 1 |
| June 17-20, 2010 | 38 | 34 | 15 | 13 | * |
| June 10-13, 2010 | 39 | 35 | 17 | 9 | * |
| June 3-6, 2010 | 35 | 33 | 16 | 14 | 1 |
| May 27-30, 2010 | 43 | 29 | 13 | 15 | * |
| May 20-23, 2010 | 40 | 35 | 13 | 11 | * |
| May 13-16, 2010 | 49 | 32 | 11 | 8 | 1 |
| May 7-10, 2010 | 42 | 34 | 11 | 12 | * |
| April 30-May 3, 2010 | 32 | 37 | 17 | 14 | 1 |
| April 23-26, 2010 | 42 | 31 | 13 | 14 | * |
| April 16-19, 2010 | 40 | 32 | 14 | 14 | 0 |
| April 9-12, 2010 | 40 | 32 | 15 | 13 | * |
| April 1-5, 2010 | 33 | 34 | 14 | 19 | * |
| March 19-22, 2010 | 41 | 32 | 14 | 13 | * |
| March 12-15, 2010 | 41 | 35 | 12 | 12 | * |
| March 5-8, 2010 | 40 | 34 | 12 | 13 | * |
| February 26-March 1, 2010 | 31 | 33 | 17 | 19 | * |
| February 19-22, 2010 | 38 | 34 | 15 | 12 | * |
| February 12-15, 2010 | 35 | 34 | 15 | 16 | * |
| February 5-8, 2010 | 43 | 36 | 13 | 9 | * |
| January 29-February 1, 2010 | 45 | 32 | 13 | 10 | * |
| January 22-25, 2010 | 41 | 34 | 14 | 10 | * |

| N.1 CONTINUED | | | | | |
|---|----------------|----------------|----------------|----------------|---------------|
| | Very | Fairly | Not too | Not at all | (VOL.) |
| | <u>closely</u> | <u>closely</u> | <u>closely</u> | <u>closely</u> | <u>DK/Ref</u> |
| January 15-18, 2010 | 37 | 38 | 14 | 11 | * |
| January 8-11, 2010 | 39 | 33 | 15 | 12 | * |
| December 18-21, 2009 | 45 | 31 | 14 | 10 | 0 |
| December 11-14, 2009 | 42 | 31 | 14 | 13 | * |
| December 4-7, 2009 | 41 | 36 | 13 | 9 | 1 |
| November 13-16, 2009 | 38 | 33 | 14 | 15 | * |
| October 30-November 2, 2009 | 34 | 32 | 17 | 16 | * |
| October 23-26, 2009 | 44 | 30 | 15 | 10 | 1 * |
| October 9-12, 2009 | 41 | 29 | 16 | 13 | |
| October 2-5, 2009 | 44 | 30 | 15 | 11 | 0 * |
| September 25-28, 2009 | 44 | 37 | 10 | 10 | * |
| September 18-21, 2009 | 44 | 34 | 15 | 7 | * |
| September 11-14, 2009 | 45 | 32 | 14 | 9 | * |
| September 3-6, 2009 | 41 | 31 | 15 | 13 | |
| August 28-31, 2009 | 45 | 30 | 13 | 12 | 1 |
| August 21-24, 2009 | 50 | 27 | 13 | 10 | 1 * |
| August 7, 10, 2009 | 41 42 | 37 | 11 | 12 | * |
| August 7-10, 2009 | 42 | 34 34 | 13 11 | 10 8 | * |
| July 31-August 3, 2009 | 40 45 | 34 35 | 12 | 8 | * |
| July 24-27, 2009 July 17-20, 2009 | 43 | 35 | 12 | 0 11 | 1 |
| July 10-13, 2009 | 37 | 38 | 13 | 11 | * |
| July 2-5, 2009 | 38 | 35 | 15 | 12 | * |
| June 19-22, 2009 | 42 | 33 | 15 | 10 | * |
| June 12-15, 2009 | 41 | 35 | 12 | 12 | * |
| June 5-8, 2009 | 41 | 34 | 11 | 14 | * |
| May 29-June 1, 2009 | 43 | 37 | 11 | 8 | * |
| May 21-24, 2009 | 44 | 35 | 13 | 9 | * |
| May 15-18, 2009 | 44 | 35 | 12 | 8 | * |
| May 8-11, 2009 | 42 | 34 | 12 | 12 | * |
| May 1-4, 2009 | 47 | 36 | 11 | 5 | 1 |
| April 17-20, 2009 | 52 | 30 | 10 | 7 | 1 |
| April 9-13, 2009 | 48 | 29 | 13 | 10 | 0 |
| March 27-30, 2009 | 48 | 32 | 10 | 10 | * |
| March 20-23, 2009 | 52 | 34 | 8 | 6 | * |
| March 13-16, 2009 | 48 | 33 | 9 | 10 | * |
| February 27-March 2, 2009 | 56 | 30 | 8 | 6 | * |
| February 13-16, 2009 | 55 | 29 | 10 | 6 | * |
| January 30-February 2, 2009 | 52 | 31 | 12 | 5 | * |
| January 23-26, 2009 | 57 | 30 | 8 | 5 | 0 |
| January 16-19, 2009 | 43 | 35 | 13 | 9 | * |
| January 2-4, 2009 | 42 | 36 | 15 | 7 | * |
| December 12-15, 2008 | 51 | 33 | 9 | 7 | * |
| December 5-8, 2008 | 42 | 38 | 13 | 7 | * |
| November 21-24, 2008 | 59 | 24 | 9 | 8 | * |
| November 14-17, 2008 | 56 | 29 | 9 | 6 | * |
| November 7-10, 2008 | 54 | 31 | 8 | 7 | * |
| October 31-November 3, 2008 | 63 | 27 | 6 | 4 | * |
| October 24-27, 2008 | 52 | 35 | 7 | 5 | 1 * |
| October 17-20, 2008 | 62 | 29 | 6 | 3 | * |
| October 10-13, 2008 | 65 | 25 | 7 | 3 | * |
| October 3-6, 2008 | 69 70 | 23 | 5 | 3 | * |
| September 26-29, 2008 September 19, 22, 2008 | 70 56 | 22 27 | 5 12 | 3 5 | * |
| September 19-22, 2008 | 56 44 | 27 33 | 12 16 | 5 7 | * |
| September 5-8, 2008 August 29-31, 2008 | 44 41 | 33 34 | 18 | 7 11 | 1 |
| August 15-18, 2008 | 4 I 39 | 34 36 | 13 | 10 | * |
| August 15-18, 2008 August 8-11, 2008 | 39 | 30 | 16 | 10 | * |
| August 1-4, 2008 | 47 | 34 | 10 | 8 | 0 |
| 14gast 1 -1, 2000 | | 54 | | 0 | 0 |

| W.1 CONTINUED | | | | | |
|---------------------------|----------------|----------------|----------------|----------------|--------|
| | Very | Fairly | Not too | Not at all | (VOL.) |
| | <u>closely</u> | <u>closely</u> | <u>closely</u> | <u>closely</u> | DK/Ref |
| July 25-28, 2008 | 46 | 32 | 10 | 12 | * |
| July 18-21, 2008 | 45 | 33 | 13 | 9 | * |
| July 11-14, 2008 | 44 | 33 | 12 | 10 | 1 |
| June 27-30, 2008 | 49 | 31 | 12 | 7 | 1 |
| June 13-16, 2008 | 42 | 33 | 14 | 11 | * |
| May 9-12, 2008 | 45 | 31 | 13 | 11 | * |
| May 2-5, 2008 | 43 | 31 | 15 | 10 | 1 |
| April 18-21, 2008 | 41 | 35 | 13 | 10 | 1 |
| April 4-7, 2008 | 39 | 37 | 12 | 12 | * |
| March 28-31, 2008 | 42 | 36 | 14 | 8 | * |
| March 20-24, 2008 | 45 | 33 | 13 | 9 | * |
| February 29-March 3, 2008 | 38 | 35 | 15 | 11 | 1 |
| February 15-18, 2008 | 37 | 36 | 11 | 16 | 8 |
| February 1-4, 2008 | 40 | 37 | 14 | 8 | 1 |
| January 18-21, 2008 | 42 | 31 | 16 | 11 | * |
| January 11-14, 2008 | 36 | 32 | 15 | 16 | 1 |
| November 2-5, 2007 | 27 | 37 | 16 | 19 | 1 |
| October 19-22, 2007 | 25 | 34 | 20 | 21 | * |
| August 10-13, 2007 | 28 | 36 | 18 | 18 | * |
| Mid-November, 2006 | 31 | 40 | 17 | 11 | 1 |
| December, 2005 | 35 | 35 | 18 | 11 | 1 |
| Early November, 2005 | 35 | 39 | 17 | 9 | * |
| Mid-May, 2005 | 30 | 39 | 19 | 11 | 1 |
| January, 2005 | 35 | 41 | 17 | 7 | * |
| Mid-October, 2004 | 30 | 43 | 16 | 10 | 1 |
| Early September, 2004 | 39 | 34 | 15 | 11 | 1 |
| Mid-January, 2004 | 37 | 41 | 15 | 7 | * |
| December, 2003 | 35 | 38 | 14 | 11 | 2 |
| November, 2003 | 40 | 34 | 15 | 10 | 1 |
| October, 2003 | 32 | 39 | 16 | 12 | 1 |
| September, 2003 | 39 | 30 | 18 | 12 | 1 |
| March, 2003 | 40 | 35 | 16 | 8 | 1 |
| February, 2003 | 42 | 33 | 15 | 10 | * |
| December, 2002 | 38 | 34 | 17 | 10 | 1 |
| February, 2002 | 35 | 40 | 15 | 9 | 1 |
| January, 2002 | 30 | 44 | 16 | 9 | 1 |
| December, 2001 | 37 | 40 | 13 | 8 | 2 |
| Mid-November, 2001 | 41 | 36 | 15 | 7 | 1 |
| June, 2001 | 24 | 41 | 18 | 16 | 1 |
| May, 2001 | 34 | 36 | 15 | 15 | 0 |
| April, 2001 | 36 | 34 | 16 | 13 | 1 |
| February, 2001 | 30 | 39 | 18 | 12 | 1 |
| January, 2001 | 32 | 38 | 17 | 11 | 2 |
| June, 1995 | 26 | 41 | 22 | 11 | * |
| March, 1995 | 27 | 45 | 19 | 9 | * |
| February, 1995 | 23 | 41 | 22 | 13 | 1 |
| December, 1994 | 28 | 43 | 20 | 9 | * |
| October, 1994 | 27 | 40 | 20 | 12 | 1 |
| June, 1994 | 25 | 42 | 23 | 10 | * |
| May, 1994 | 33 | 40 | 16 | 10 | 1 |
| January, 1994 | 34 | 39 | 16 | 10 | 1 |
| Early January, 1994 | 36 | 44 | 13 | 7 | * |
| December, 1993 | 35 | 41 | 15 | 8 | 1 |
| October, 1993 | 33 | 38 | 20 | 9 | * |
| September, 1993 | 37 | 40 | 14 | 8 | 1 |
| Early September, 1993 | 39 | 39 | 14 | 9 | * |
| August, 1993 | 41 | 36 | 14 | 9 | * |
| May, 1993 | 37 | 38 | 18 | 6 | 1 |
| February, 1993 | 49 | 36 | 10 | 5 | * |
| - | | | | | |

| | Very | Fairly | Not too | Not at all | (VOL.) |
|-----------------|---------|---------|----------------|----------------|--------|
| | closely | closely | <u>closely</u> | <u>closely</u> | DK/Ref |
| January, 1993 | 42 | 39 | 12 | 7 | * |
| September, 1992 | 43 | 37 | 13 | 6 | 1 |
| May, 1992 | 39 | 39 | 15 | 6 | 1 |
| March, 1992 | 47 | 38 | 11 | 4 | * |
| February, 1992 | 47 | 37 | 10 | 6 | * |
| January, 1992 | 44 | 40 | 11 | 5 | * |
| October, 1991 | 36 | 38 | 16 | 9 | 1 |
| | | | | | |

ASK ALL:

PEW.2 Which ONE of the stories I just mentioned have you followed most closely, or is there another story you've been following MORE closely? [DO NOT READ LIST. ACCEPT ONLY ONE RESPONSE.]

| 0010 / | | | | | |
|-------------|--|--------------|-----------------|--------------------------|--------------------------------|
| <u>2011</u> | | | | | |
| 27 | Reports about the condition of the U.S. economy | | | | |
| 14 | The death of Steve Jobs, co-founder of Apple | | | | |
| 12 | News about candidates for the 2012 presidential el | ections | | | |
| | Amanda Knox returning to the United States after | an Italian d | ourt overt | urned her | |
| 10 | murder conviction | | | | |
| 8 | The current situation and events in Afghanistan | | | | |
| 7 | Anti-Wall Street protests in New York and other cit | ies | | | |
| 5 | Some other story (VOL.) | | | | |
| 17 | Don't know/Refused (VOL.) | | | | |
| | nuch if anything, have you heard about each of the fo g at all? [INSERT ITEM; RANDOMIZE] | bllowing? H | ave you he | eard a lot, a | a little or |
| a. New Jers | ey Governor Chris Christie announcing he will not | <u>A lot</u> | <u>A little</u> | Nothing <u>at all</u> | (VOL.) <u>DK/Ref</u> |

| u. | run for president in 2012 October 6-9, 2011 | 26 | 37 | 35 | 1 |
|----|--|----|----|----|---|
| | TREND FOR COMPARISON: September 29-October 2, 2011: News about the possibility that New Jersey Governor Chris Christie will | 20 | 57 | 55 | · |
| | enter the race for the Republican nomination | 28 | 32 | 40 | 1 |
| b. | Reports that Texas Governor Rick Perry's family once leased a hunting camp with a racially insensitive name October 6-9, 2011 TREND FOR COMPARISON: September 22-25, 2011: Texas Governor Rick Perry | 17 | 26 | 56 | 1 |
| | criticizing Barack Obama's policy towards Israel and the Palestinians | 23 | 42 | 35 | 1 |
| C. | Senate Democrats' proposal to add a 5% tax on incomes of more than a million dollars to fund a jobs bill October 6-9, 2011 TREND FOR COMPARISON: December 1-5, 2010: The debate in Washington over the federal income tax cuts passed when George W. | 28 | 36 | 35 | 1 |
| | Bush was president ¹ | 38 | 43 | 17 | 2 |

1

In December, 2010 this was asked as a standalone item.

| FL | | <u>A lot</u> | <u>A little</u> | Nothing <u>at all</u> | (VOL.) <u>DK/Ref</u> |
|----|--|--------------|-----------------|--------------------------|-------------------------|
| d. | Sarah Palin announcing that she will not run for president in 2012 | | | | |
| | October 6-9, 2011 | 21 | 49 | 28 | 2 |
| | TREND FOR COMPARISON: | | | | |
| | January 13-16, 2011: Sarah Palin's comments on the | | | | |
| | Arizona shooting | 19 | 39 | 40 | 1 |
| | November 18-21, 2010: Sarah Palin's TV show | 25 | 37 | 37 | 1 |
| | March 19-22, 2010: Sarah Palin | 20 | 51 | 29 | * |
| | January 15-18, 2010: Sarah Palin becoming a | | | | |
| | commentator on Fox News | 24 | 46 | 29 | * |
| | June 12-15, 2009: A feud between Sarah Palin and | | | | |
| | David Letterman over a joke he made about Palin's | | | | |
| | daughter | 35 | 36 | 29 | * |
| | October 24-27, 2008: Sarah Palin's recent appearance | | | | |
| | on Saturday Night Live | 56 | 30 | 14 | * |
| | October 3-6, 2008: Sarah Palin's TV interview with Katie | | | | |
| | Couric of CBS News | 41 | 37 | 22 | * |
| | September 26-29, 2008 | 31 | 37 | 32 | * |
| | September 12-15, 2008: Sarah Palin's interview with | 05 | | | |
| | Charles Gibson of ABC News | 35 | 32 | 32 | 1 |

Thinking about recent economic news...

ASK ALL:

PEW.4 Are you hearing mostly good news about the economy these days, mostly bad news about the economy or a mix of both good and bad news?

| October 6-9, 2011 September 1-4, 2011 August 4-7, 2011 July 7-10, 2011 June 2-5, 2011 May 12-15, 2011 March 31-April 3, 2011 March 3-6, 2011 February 3-6, 2011 January 6-9, 2011 | Hearing mostly <u>good news</u> 1 2 1 3 2 6 5 5 7 6 7 6 7 | Hearing mostly <u>bad news</u> 58 61 67 49 46 35 33 38 29 24 | A mix of good and <u>bad news</u> 39 35 30 46 50 56 60 53 64 68 | (VOL.) <u>DK/Ref</u> 2 1 2 1 2 2 2 1 1 1 |
|--|--|--|---|---|
| December 2-5, 2010 | 4 | 39 | 55 | 1 |
| November 11-14, 2010 | 5 | 41 | 53 | 2 |
| October 7-10, 2010 | 6 | 39 | 53 | 2 |
| September 2-6, 2010 | 3 | 41 | 54 | 2 |
| August 5-8, 2010 | 4 | 38 | 55 | 3 |
| July 1-5, 2010 | 3 | 42 | 54 | 1 |
| June 10-13, 2010 | 4 | 30 | 65 | 1 |
| May 7-10, 2010 | 4 | 29 | 66 | 1 |
| April 1-5, 2010 | 6 | 28 | 66 | * |
| March 5-8, 2010 | 4 | 30 | 66 | 1 |
| February 5-8, 2010 | 4 | 35 | 61 | * |
| January 8-11, 2010 | 5 | 29 | 65 | 1 |
| December 4-7, 2009 | 7 | 33 | 59 | 1 |
| October 30-November 2, 2009 | 5 | 31 | 62 | 2 |
| October 9-12, 2009 | 6 | 27 | 66 | 1 |
| September 3-6, 2009 | 5 | 27 | 68 | 1 |
| August 7-10, 2009 | 11 | 29 | 59 | 1 |
| July 2-5, 2009 | 3 | 41 | 56 | * |
| June 12-15, 2009 May 8-11, 2009 | 4 4 | 37 31 | 59 64 | 1 |

22

PEW.4 CONTINUED...

| | Hearing | Hearing | A mix of | |
|----------------------|-----------|----------|----------|--------|
| | mostly | mostly | good and | (VOL.) |
| | good news | bad news | bad news | DK/Ref |
| April 9-13, 2009 | 4 | 39 | 56 | 1 |
| March 13-16, 2009 | 2 | 51 | 46 | 1 |
| February 13-16, 2009 | 2 | 60 | 37 | 1 |
| January 16-19, 2009 | 2 | 67 | 30 | 1 |
| December 5-8, 2008 | 1 | 80 | 19 | * |
| | | | | |

PEW.5-PEW.8 HELD FOR FUTURE RELEASE

ASK ALL:

PEW.9 Do you currently own any devices made by Apple, such as an iPhone, iPod, iPad, MacBook or iMac?

Oct 6-9

<u>2011</u>

42 Yes

57 No

* Don't know/Refused (VOL.)