FOR RELEASE SEPTEMBER 28, 2015

Majority Says Any Budget Deal Must Include Planned Parenthood Funding

Republicans Seen as More to Blame If No Budget Deal Is Reached

FOR FURTHER INFORMATION ON THIS REPORT:

Carroll Doherty, Director of Political Research Jocelyn Kiley, Associate Director, Research Bridget Jameson, Communications Associate

202.419.4372

www.pewresearch.org

Majority Says Any Budget Deal Must Include Planned Parenthood Funding

Republicans Seen as More to Blame If No Budget Deal Is Reached

With the prospect of a government shutdown apparently decreasing, the public by a wide margin says that any congressional budget agreement must maintain funding for Planned Parenthood.

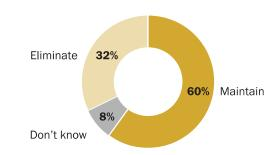
The latest national poll by the Pew Research Center, conducted Sept. 22-27 among 1,502 adults, finds that 60% say that any budget deal must maintain funding for Planned Parenthood, while 32% say that any agreement must eliminate funding for the organization.

If lawmakers fail to agree on a budget and the government does shut down, more say the Republicans (40%) than the Democrats (26%) would be more to blame; about a quarter (23%) volunteer that both sides would be equally to blame.

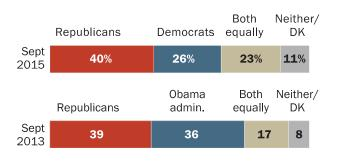
Before the previous government shutdown in October 2013, when asked whether Republicans or the Obama administration would be more to blame if no budget agreement was reached, 39% said Republicans would be more to blame and 36% said the Obama administration (17% said both equally).

Most Say Budget Deal Should Maintain Planned Parenthood Funding

% saying any budget agreement must ___ funding for Planned Parenthood



If the government shuts down, who is more to blame?



Source: Survey conducted September 22-27, 2015.

PEW RESEARCH CENTER

There are stark partisan divides in attitudes about the Planned Parenthood issue and in views of a budget compromise more generally. About eight-in-ten Democrats (83%) and 64% of independents say any budget agreement must maintain funding for the group. Two-thirds of Republicans (66%) say any agreement must eliminate Planned Parenthood funding.

As in prior budget showdowns, the public generally favors compromise. Most Americans (58%) want lawmakers who share their views to be willing to compromise, even if that means passing a

budget they disagree with. Just 36% want lawmakers to stand by their principles, even if it means the government shuts down. Opinion on this measure was nearly identical in the days before the October 2013 partial government shutdown (57% compromise vs. 33% stand by principles).

As was the case in 2013, Democrats (73%) are far more likely than Republicans (40%) to say that the lawmakers who share their views should compromise, even if it results in a deal they disagree with.

Other Findings

Modest attention to budget debate. The prospects of a government shutdown have not registered widely with the public. About a quarter of Americans (26%) say they have heard a lot about the budget debate and possible shutdown, while 38% heard a little. Roughly a third (36%) say they have heard nothing at all about the budget fight and a possible shutdown.

More signs of GOP discontent. Job ratings for congressional leaders of both parties are low – 34% approve of the job performance of Democratic leaders while just 19% approve of the way Republican leaders are handling their jobs. Republicans' ratings of the job performance of their party's congressional leaders have plummeted this year – from 50% in February to 32% currently. About twice as many Democrats (65%) approve of the way their party's leaders in Congress are doing their jobs.

Republicans view Boehner's departure positively. The survey was in the field when House Speaker John Boehner announced Sept. 25 he was stepping down as speaker and resigning from the House at the end of October. Republicans and Republican-leaning independents generally view Boehner's departure as good for the Republican Party. In polling conducted Sept. 25-27, 54% of Republicans

and Republican leaners say Boehner's exit will be good for the party while 21% say it will be bad for the GOP. Among Republicans and leaners who agree with the Tea Party, 78% view Boehner's departure as a positive thing for the party, compared with 46% of non-Tea Party Republicans. For more on opinions of John Boehner, see "Republicans Turned Against Boehner, Leaders After GOP's Big 2014 Victory."

Tea Party Republicans Say Boehner's Exit Will Be Good for the GOP

Do you think John Boehner's departure will be good or bad for the Republican Party?

| | Good | Bad | Other/DK |
|-----------------|------|-----|----------|
| | % | % | % |
| Rep/Rep leaners | 54 | 21 | 25=100 |
| Tea Party | 78 | 10 | 11=100 |
| Non-Tea Party | 46 | 25 | 30=100 |

Survey conducted September 25-27, 2015. Asked of Republicans and Republican-leaning independents only. N=406. Figures may not add to 100% because of rounding.

PEW RESEARCH CENTER

Abortion views little changed. Among the public overall, opinions about whether abortion should be legal or illegal in all or most cases have changed little over the past year. Currently, 51% say abortion should be legal in all (20%) or most (31%) cases, while 43% say it should be illegal in all (18%) or most (25%) cases. However, support for abortion has declined among conservative Republicans over the past year: Just 16% say it should be legal in all or most cases, down from 32% a year ago.

Views of the Budget Debate and Planned Parenthood Funding

In October 2013, after a partial government shutdown had begun, the public was divided over the outcome of a possible budget agreement. At that time, when the Affordable Care Act was at the center of the disagreement, 44% said Republicans should agree to a budget deal without cuts or delays in the health care law, while 42% said President Obama should agree to cuts or delays in the law.

Today, by a margin of almost two-to-one (60% to 32%), the public says any budget agreement must maintain funding for Planned Parenthood. But there are wide age and ideological differences in these opinions.

Majorities across age groups, except for older adults, say any budget agreement must include Planned Parenthood funding. Those ages 65 and older are divided, with 46% saying that any budget deal should maintain Planned Parenthood funding, and 41% saying it should eliminate such funding.

Republicans are internally divided over whether any budget agreement must include Planned Parenthood funding. Nearly eight-in-ten conservative Republicans (78%) say any budget agreement must eliminate funding for Planned Parenthood, twice the share of moderate and liberal Republicans (39%).

Republicans Internally Divided Over Funding Planned Parenthood

% saying any budget agreement must ____ funding for Planned Parenthood

| | Eliminate | Maintain | DK |
|--|-----------|----------|--------|
| | % | % | % |
| Total | 32 | 60 | 8=100 |
| Male | 36 | 55 | 9=100 |
| Female | 28 | 65 | 7=100 |
| 18-29 | 23 | 73 | 5=100 |
| 30-49 | 31 | 62 | 7=100 |
| 50-64 | 36 | 55 | 9=100 |
| 65+ | 41 | 46 | 13=100 |
| College grad+ | 32 | 62 | 6=100 |
| Some college | 36 | 56 | 8=100 |
| High school or less | 30 | 61 | 10=100 |
| Republican | 66 | 25 | 9=100 |
| Conserv Rep | 78 | 16 | 6=100 |
| Mod/Lib Rep | 39 | 48 | 13=100 |
| Independent | 29 | 64 | 7=100 |
| Democrat | 10 | 83 | 7=100 |
| Cons/Mod Dem | 11 | 80 | 9=100 |
| Liberal Dem | 8 | 88 | 4=100 |
| Among those who have heard about the budget debate | | | |
| A lot (26%) | 43 | 54 | 3=100 |
| A little (38%) | 36 | 57 | 8=100 |
| Nothing at all (36%) | 21 | 67 | 12=100 |

Survey conducted September 22-27, 2015. Figures may not add to 100% because of rounding.

PEW RESEARCH CENTER

Comparable percentages of Republicans (30%) and Democrats (26%) say they have heard a lot about the budget debate and a possible government shutdown. Among those who have heard a lot about the issue, 43% say any budget

deal should eliminate funding for Planned Parenthood, roughly double the share among those who have heard nothing about the debate (21%).

While there is broad support for a budget compromise in principle, most of those on both sides of

the Planned Parenthood funding dispute say they are unwilling to give ground when asked a follow-up question about the specifics of the issue.

Among the roughly one-third of adults (32%) who say any budget agreement must eliminate funding for Planned Parenthood, a majority – a group that constitutes 21% of the public – say it would be unacceptable to agree to a budget that maintains funding for the group, if that were the only way to avoid a government shutdown.

Conversely, most of those who favor maintaining funding for Planned Parenthood (39% of the public overall) say it would be unacceptable to agree to a budget that eliminates funding for Planned Parenthood.

Who Should Give Ground in the Dispute Over Funding Planned Parenthood?

% saying...

| | Total | Rep | Dem | Ind |
|---|-----------------|-----------------|-----------------|-----------------|
| | % | % | % | % |
| Any budget agreement must <u>eliminate</u> funding for Planned Parenthood | 32 | 66 | 10 | 29 |
| If the only way to avoid shutdown is to pass bill that maintains funding for Planned Parenthood, would this be | | | | |
| Acceptable | 10 | 17 | 6 | 10 |
| Unacceptable | 21 | 46 | 4 | 18 |
| Don't know | 1 | 2 | 0 | * |
| Any budget agreement must <u>maintain</u> funding for Planned Parenthood If the only way to avoid shutdown is to pass bill that eliminates funding for Planned Parenthood, would this be | 60 | 25 | 83 | 64 |
| Acceptable | 19 | 13 | 22 | 20 |
| Unacceptable | 39 | 11 | 59 | 42 |
| Don't know | 2 | 1 | 2 | 2 |
| Don't know | <u>8</u> 100 | <u>9</u> 100 | <u>7</u> 100 | <u>7</u> 100 |
| Survey conducted September 22-27, 2015. | | | | |
| PEW RESEARCH CENTER | | | | |

Among all Democrats, 59% say that it would be unacceptable to agree to a budget that eliminates funding for Planned Parenthood, if that were the only way to avoid a government shutdown. Among all Republicans, 46% say that any budget that funds Planned Parenthood would be unacceptable, if that were the only way to avoid a shutdown.

Republican Approval of GOP Leaders at New Low

Approval of the congressional leadership of both parties continues to be low among the public. In particular, ratings of Republican leaders are far more negative than they are for their Democratic counterparts. Today, 34% of Americans approve of the job Democratic leaders are doing, while just 19% approve of the job GOP leaders' job performance.

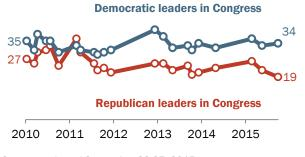
Republicans' ratings of their own party's leadership have declined once again, hitting a record low. Today, just 32% of Republicans approve of their party's congressional leaders down from 41% in May and 50% in February.

Just 15% of independents rate Republican leaders in Congress positively, which is little changed from May and six points lower than in February.

Democratic congressional leaders in also do not fare especially well among independents; 27% approve of their job performance. Among Democrats, though, ratings of their own party's leadership are much more positive than Republicans' ratings of GOP leaders. Nearly two-thirds of Democrats (65%) approve of the job performance of Democratic leaders.

Low Job Ratings for Democratic Leaders; Even Lower for GOP Leaders

% who approve of the job ____ are doing

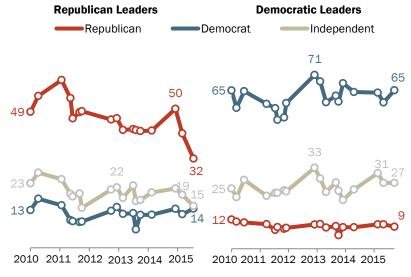


Survey conducted September 22-27, 2015.

PEW RESEARCH CENTER

Republican Approval of GOP Congressional Leaders Continues to Decline

% who approve of the job of...



Survey conducted September 22-27, 2015.

PEW RESEARCH CENTER

Views of Abortion

Overall views of abortion have changed little in the last year. Currently, around half of the public (51%) says that abortion should be legal in all or most cases, while 43% say it should be illegal in

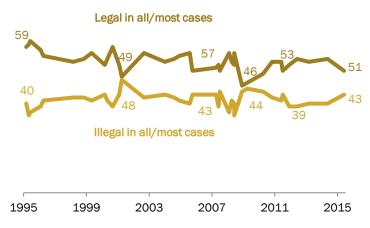
all or most cases. In September 2014, a slightly larger share of Americans was in favor of abortion in all or most cases (55%), while 40% were opposed.

There continues to be a substantial partisan gap in opinions about abortion. Democrats express strong support for abortion by a wide 68% to 27% margin, while Republicans show opposition to abortion by a nearly identical 67% to 28% margin.

Republican support for abortion has fallen over the past year, from 37% to 28%, with virtually all of the decline coming among conservative Republicans. Today, just 16% of conservative Republicans say abortion should be legal in all or most cases, the lowest share among

Public Views of Abortion: 1995-2015

% saying abortion should be...



Survey conducted Sept. 22-27, 2015.

Data from 1995-2005 from ABC News/Washington Post polls; data for 2006 from AP-Ipsos poll. Trend lines show aggregated data from polls conducted in each year. 2013, 2014, and 2015 figures are based on one poll.

PEW RESEARCH CENTER

this group since the question was first asked in 2007. A year ago, twice as many conservative Republicans (32%) said abortion should be legal in all or most cases.

There are widening age differences in opinions about abortion. About six-in-ten (63%) of those younger than 30 say abortion should be legal in all or most cases, the highest share of any age group. Just 41% of those 65 and older support abortion, down from 46% a year ago.

In contrast to the wide partisan and age gaps, there is virtually no difference in views of abortion among men and women. Roughly half of both genders—50% of men and 52% of women—express support for abortion and a slightly smaller share (42% of men, 43% of women) are opposed.

Support for Legal Abortion Falls Sharply Among Conservative Republicans

% saying abortion should be...

| | September 2014 | | Septemb | Change in | |
|--------------|----------------|-------------------------|---------|-----------|--------------|
| | | NET Illegal in all/most | | | those saying |
| | cases | cases | cases | cases | most cases' |
| | % | % | % | % | % |
| Total | 55 | 40 | 51 | 43 | -4 |
| Men | 54 | 40 | 50 | 42 | -4 |
| Women | 57 | 40 | 52 | 43 | -5 |
| 18-29 | 58 | 39 | 63 | 36 | +5 |
| 30-49 | 59 | 38 | 52 | 42 | -7 |
| 50-64 | 56 | 37 | 48 | 44 | -8 |
| 65+ | 46 | 48 | 41 | 50 | -5 |
| Republican | 37 | 60 | 28 | 67 | -9 |
| Cons Rep | 32 | 65 | 16 | 79 | -16 |
| Mod/lib Rep | 54 | 43 | 55 | 41 | +1 |
| Independent | 59 | 35 | 54 | 39 | -5 |
| Democrat | 66 | 30 | 68 | 27 | +2 |
| Cons/mod Dem | 57 | 38 | 62 | 33 | +5 |
| Lib Dem | 81 | 17 | 80 | 16 | -1 |

Survey conducted September 22-27, 2015.

PEW RESEARCH CENTER

About the Survey

The analysis in this report is based on telephone interviews conducted September 22-27, 2015 among a national sample of 1,502 adults, 18 years of age or older, living in all 50 U.S. states and the District of Columbia (525 respondents were interviewed on a landline telephone, and 977 were interviewed on a cell phone, including 560 who had no landline telephone). The survey was conducted by interviewers at Princeton Data Source under the direction of Princeton Survey Research Associates International. A combination of landline and cell phone random digit dial samples were used; both samples were provided by Survey Sampling International. Interviews were conducted in English and Spanish. Respondents in the landline sample were selected by randomly asking for the youngest adult male or female who is now at home. Interviews in the cell sample were conducted with the person who answered the phone, if that person was an adult 18 years of age or older. For detailed information about our survey methodology, see http://www.pewresearch.org/methodology/u-s-survey-research/

The combined landline and cell phone sample are weighted using an iterative technique that matches gender, age, education, race, Hispanic origin and nativity and region to parameters from the 2013 Census Bureau's American Community Survey and population density to parameters from the Decennial Census. The sample also is weighted to match current patterns of telephone status (landline only, cell phone only, or both landline and cell phone), based on extrapolations from the 2014 National Health Interview Survey. The weighting procedure also accounts for the fact that respondents with both landline and cell phones have a greater probability of being included in the combined sample and adjusts for household size among respondents with a landline phone. The margins of error reported and statistical tests of significance are adjusted to account for the survey's design effect, a measure of how much efficiency is lost from the weighting procedures.

The following table shows the unweighted sample sizes and the error attributable to sampling that would be expected at the 95% level of confidence for different groups in the survey:

| Group | Unweighted sample size | Plus or minus |
|-------------------------|------------------------------|------------------------|
| Total sample | 1,502 | 2.9 percentage points |
| Republican | 421 | 5.5 percentage points |
| Democrat | 456 | 5.3 percentage points |
| Independent | 564 | 4.7 percentage points |
| Q.79, about John Boehne | er's resignation, asked Sept | t. 25-27, 2015 |
| Rep/Rep leaners | 406 | 5.6 percentage points |
| Tea Party | 123 | 10.1 percentage points |
| Non-Tea Party | 272 | 6.8 percentage points |

Sample sizes and sampling errors for other subgroups are available upon request.

In addition to sampling error, one should bear in mind that question wording and practical difficulties in conducting surveys can introduce error or bias into the findings of opinion polls.

Pew Research Center is a nonprofit, tax-exempt 501(c)(3) organization and a subsidiary of The Pew Charitable Trusts, its primary funder.

© Pew Research Center, 2015

PEW RESEARCH CENTER SEPTEMBER 2015 POLITICAL SURVEY FINAL TOPLINE SEPTEMBER 22-27, 2015 N=1,502

QUESTIONS 1-2 HELD FOR FUTURE RELEASE

NO QUESTIONS 3-4

ASK ALL:

Q.5 Do you approve or disapprove of the job the [INSERT ITEM; RANDOMIZE] are doing? [IF DK ENTER AS DK. IF DEPENDS PROBE ONCE WITH: Overall do you approve or disapprove of the job the [ITEM] are doing? IF STILL DEPENDS ENTER AS DK]. [INTERVIEWER INSTRUCTION: REPEAT FULL QUESTION FOR NEXT ITEM]

| a. Republican le | eaders in Congress | <u>Approve</u> | <u>Disapprove</u> | (VOL.) DK/Ref |
|------------------|--------------------|----------------|-------------------|------------------|
| Sep 22-27 | _ | 19 | 73 | 8 |
| May 12-18 | | 22 | 72 | 6 |
| Feb 18-22, | | 26 | 66 | 8 |
| Apr 23-27, | | 23 | 68 | 10 |
| Dec 3-8, 2 | . , | 21 | 72 | 7 |
| Oct 9-13, 2 | | 20 | 72 | 8 |
| Sep 4-8, 2 | | 24 | 68 | 8 |
| May 1-5, 2 | | 22 | 68 | 10 |
| Feb 13-18, | | 25 | 67 | 9 |
| Dec 5-9, 2 | . , | 25 | 67 | 8 |
| Dec 7-11, | | 21 | 68 | 11 |
| Nov 9-14, | | 23 | 67 | 10 |
| Aug 17-21 | | 22 | 69 | 9 |
| Jul 20-24, | 2011 | 25 | 66 | 10 |
| Mar 30-Ap | r 3, 2011 | 30 | 61 | 9 |
| Feb 24-27, | 2011 | 36 | 45 | 19 |
| Sep 30-Oc | t 3, 2010 | 24 | 60 | 16 |
| Jul 22-25, | 2010 | 33 | 53 | 14 |
| Jun 16-20, | 2010 | 31 | 55 | 14 |
| Apr 8-11, 2 | | 30 | 56 | 14 |
| Mar 10-14, | , 2010 | 25 | 59 | 16 |
| Jan 6-10, 2 | 2010 | 27 | 57 | 16 |
| Dec 9-13, | | 29 | 51 | 20 |
| Sep 30-Oc | | 24 | 60 | 17 |
| Jun 10-14, | | 29 | 56 | 15 |
| Mar 9-12, | | 28 | 51 | 21 |
| Feb 4-8, 20 | | 34 | 51 | 15 |
| Early Octol | | 33 | 56 | 11 |
| June, 2006 | | 30 | 53 | 17 |
| March, 200 | | 32 | 50 | 18 |
| January, 2 | | 33 | 52 | 15 |
| • | mber, 2005 | 33 | 50 | 17 |
| Early Octol | | 32 | 52 | 16 |
| | nber, 2005 | 36 | 49 | 15 |
| Mid-May, 2 | | 35 | 50 | 15 |
| Mid-March, | | 39 | 44 | 17 |
| Early Febru | | 41 | 42 | 17 |
| January, 2 | | 48 | 37 | 15 |
| June, 2002 | | 50 | 34 | 16 |
| May, 2002 | 2002 | 49 56 | 34 | 17 |
| February, 2 | | 56 | 24 | 20 |
| Early Septe | ember, 2001 | 43 | 39 | 18 |

| Q.! | 5 CONTINUED | <u>Approve</u> | <u>Disapprove</u> | (VOL.) DK/Ref |
|-----|--|----------------------|-----------------------|------------------|
| | June, 2001 | <u>дрргоче</u> 40 | <u>ызарлоче</u> 40 | 20 |
| | May, 2001 | 45 | 36 | 19 |
| | April, 2001 | 45 | 30 | 25 |
| | January, 2001 | 43 | 36 | 21 |
| | July, 2000 | 36 | 46 | 18 |
| | May, 2000 | 40 | 42 | 18 |
| | March, 2000 | 38 | 43 | 19 |
| | February, 2000 | 40 | 43 | 17 |
| | January, 2000 | 39 | 41 | 20 |
| | December, 1999 | 38 | 42 | 20 |
| | October, 1999 | 34 | 50 | 16 |
| | Late September, 1999 | 34 | 46 | 20 |
| | August, 1999 | 40 | 44 | 16 |
| | July, 1999 | 36 | 45 | 19 |
| | June, 1999 | 37 | 46 | 17 |
| | May, 1999 | 38 | 44 47 | 18 15 |
| | March, 1999 February, 1999 | 38 37 | 51 | 15 12 |
| | January, 1999 | 38 | 50 | 12 |
| | Early December, 1998 | 38 | 49 | 13 |
| | November, 1998 | 41 | 48 | 11 |
| | Early September, 1998 | 44 | 37 | 19 |
| | Early August, 1998 | 43 | 37 | 20 |
| | June, 1998 | 42 | 38 | 20 |
| | May, 1998 | 40 | 41 | 19 |
| | April, 1998 | 41 | 40 | 19 |
| | March, 1998 | 43 | 39 | 18 |
| | January, 1998 | 43 | 41 | 16 |
| | November, 1997 | 41 | 43 | 16 |
| | August, 1997 | 42 | 44 | 14 |
| | June, 1997 | 33 | 50 | 17 |
| | May, 1997 | 40 | 44 | 16 |
| | April, 1997 | 40 | 44 | 16 |
| | February, 1997 | 44 | 42 | 14 |
| | January, 1997 | 38 | 47 | 15 |
| | December, 1996 ¹ | 40 | 43 | 17 |
| | July, 1996 | 38 | 48 | 14 |
| | June, 1996 | 36 30 | 50 | 14 |
| | April, 1996 March, 1996 | 39 35 | 46 51 | 15 14 |
| | February, 1996 | 33 | 53 | 14 |
| | January, 1996 | 36 | 54 | 10 |
| | October, 1995 | 36 | 51 | 13 |
| | September, 1995 | 36 | 50 | 14 |
| | August, 1995 | 38 | 45 | 17 |
| | June, 1995 | 41 | 45 | 14 |
| | April, 1995 | 44 | 43 | 13 |
| | March, 1995 | 43 | 39 | 18 |
| | December, 1994 | 52 | 28 | 20 |
| b. | Democratic leaders in Congress | 2.4 | 60 | C |
| | Sep 22-27, 2015 | 34 | 60 60 | 6 |
| | May 12-18, 2015 | 33 | 60 50 | 6 7 |
| | Feb 18-22, 2015 | 36 32 | 58 60 | 7 8 |
| | Apr 23-27, 2014 (U) Dec 3-8, 2013 (U) | 32 34 | 58 | 8 |
| | Oct 9-13, 2013 | 31 | 62 | 7 |
| | , | - - | • | - |

From December, 1994 through December, 1996, the question was worded: "As best you can tell, do you approve or disapprove of the policies and proposals of the Republican leaders in Congress?"

| Q.5 CONTINUED | | | (VOL.) |
|--------------------------|----------------|-------------------|--------|
| • | <u>Approve</u> | <u>Disapprove</u> | DK/Ref |
| Sep 4-8, 2013 | 33 | 59 | 7 |
| May 1-5, 2013 | 32 | 59 | 9 |
| Feb 13-18, 2013 (U) | 37 | 55 | 8 |
| Dec 5-9, 2012 | 40 | 53 | 7 |
| Dec 7-11, 2011 | 31 | 58 | 11 |
| Nov 9-14, 2011 | 30 | 61 | 9 |
| Aug 17-21, 2011 | 29 | 63 | 9 |
| Jul 20-24, 2011 | 30 | 60 | 10 |
| Mar 30-Apr 3, 2011 | 31 | 60 | 9 |
| Feb 24-27, 2011 | 33 | 48 | 19 |
| Sep 30-Oct 3, 2010 | 30 | 53 | 17 |
| · | 35 | 56 | 10 |
| Jul 22-25, 2010 | 35 35 | 53 | 12 |
| Jun 16-20, 2010 | | | |
| Apr 8-11, 2010 | 38 | 51 57 | 11 |
| Mar 10-14, 2010 | 31 | 57 53 | 12 |
| Jan 6-10, 2010 | 35 | 53 | 11 |
| Dec 9-13, 2009 | 36 | 47 | 17 |
| Sep 30-Oct 4, 2009 | 33 | 53 | 15 |
| Jun 10-14, 2009 | 42 | 45 | 13 |
| Mar 9-12, 2009 | 47 | 35 | 18 |
| Feb 4-8, 2009 | 48 | 38 | 14 |
| August, 2008 | 31 | 58 | 11 |
| January, 2008 | 31 | 53 | 16 |
| November, 2007 | 35 | 50 | 15 |
| October, 2007 | 31 | 54 | 15 |
| July, 2007 | 33 | 54 | 13 |
| June, 2007 | 34 | 49 | 17 |
| April, 2007 | 36 | 43 | 21 |
| March, 2007 ² | 37 | 42 | 21 |
| February, 2007 | 41 | 36 | 23 |
| Mid-January, 2007 | 39 | 34 | 27 |
| Early October, 2006 | 35 | 53 | 12 |
| June, 2006 | 32 | 50 | 18 |
| March, 2006 | 34 | 46 | 20 |
| January, 2006 | 34 | 48 | 18 |
| Early November, 2005 | 36 | 44 | 20 |
| Early October, 2005 | 32 | 48 | 20 |
| Mid-September, 2005 | 36 | 45 | 19 |
| Mid-May, 2005 | 39 | 41 | 20 |
| Mid-March, 2005 | 37 | 44 | 19 |
| Early February, 2004 | 38 | 42 | 20 |
| June, 2002 | 47 | 36 | 17 |
| May, 2002 | 42 | 37 | 21 |
| February, 2002 | 49 | 30 | 21 |
| Early September, 2001 | 49 | 30 | 21 |
| , , , | 50 | 28 | 22 |
| June, 2001 | 30 | 20 | ~~ |

QUESTION 6 HELD FOR FUTURE RELEASE

In March 2007 the question was worded: "Do you approve or disapprove of the policies and proposals of the Democratic leaders in Congress?"

ASK ALL:

On another subject... Q.7 Do you think abortion should be [READ IN ORDER TO RANDOM HALF OF SAMPLE, IN REVERSE ORDER TO OTHER HALF OF SAMPLE]?

| | Legal in all | Legal in most | Illegal in most | Illegal in all | (VOL.) | NET Legal in | NET Illegal in |
|---------------------------------|-----------------|------------------|--------------------|-------------------|--------|-----------------|-------------------|
| | cases | cases | cases | cases | DK/Ref | all/most | all/most |
| Sep 22-27, 2015 | 20 | 31 | <u>25</u> | 18 | 6 | 51 | 43 |
| Sep 2-9, 2014 | 22 | 34 | 26 | 14 | 5 | 55 | 40 |
| Jul 17-21, 2013 | 20 | 34 | 24 | 15 | 7 | 54 | 40 |
| Oct 24-28, 2012 | 23 | 32 | 25 | 13 | 7 | 55 | 39 |
| Apr 4-15, 2012 | 23 | 31 | 23 | 16 | 7 | 53 | 39 |
| Nov 9-14, 2011 | 20 | 31 | 26 | 17 | 6 | 51 | 43 |
| Sep 22-Oct 4, 2011 | 19 | 35 | 25 | 16 | 5 | 54 | 41 |
| Feb 22-Mar 1, 2011 | 18 | 36 | 26 | 16 | 4 | 54 | 42 |
| Jul 21-Aug 5, 2010 | 17 | 33 | 27 | 17 | 7 | 50 | 44 |
| August 11-27, 2009 | 16 | 31 | 27 | 17 | 8 | 47 | 45 |
| April, 2009 | 18 | 28 | 28 | 16 | 10 | 46 | 44 |
| Late October, 2008 | 18 | 35 | 24 | 16 | 7 | 53 | 40 |
| Mid-October, 2008 | 19 | 38 | 22 | 14 | 7 | <i>57</i> | 36 |
| August, 2008 | 17 | 37 | 26 | 15 | 5 | 54 | 41 |
| June, 2008 | 19 | 38 | 24 | 13 | 6 | <i>57</i> | <i>37</i> |
| November, 2007 | 18 | 33 | 29 | 15 | 5 | 51 | 44 |
| October, 2007 | 21 | 32 | 24 | 15 | 8 | <i>53</i> | 39 |
| August, 2007 | 17 | 35 | 26 | 17 | 5 | 52 | 43 |
| AP/Ipsos-Poll: February, 2006 | 19 | 32 | 27 | 16 | 6 | 51 | 43 |
| ABC/WaPo: December, 2005 | 17 | 40 | 27 | 13 | 3 | <i>57</i> | 40 |
| <i>ABC/WaPo:</i> April, 2005 | 20 | 36 | 27 | 14 | 3 | 56 | 41 |
| ABC/WaPo: December, 2004 | 21 | 34 | 25 | 17 | 3 | 55 | 42 |
| ABC/WaPo: May, 2004 | 23 | 31 | 23 | 20 | 2 | 54 | 43 |
| ABC/WaPo: January, 2003 | 23 | 34 | 25 | 17 | 2 | <i>57</i> | 42 |
| ABC/WaPo: August, 2001 | 22 | 27 | 28 | 20 | 3 | 49 | 48 |
| ABC/BeliefNet: June, 2001 | 22 | 31 | 23 | 20 | 4 | 53 | 43 |
| ABC/WaPo: January, 2001 | 21 | 38 | 25 | 14 | 1 | 59 | 39 |
| ABC/WaPo: September, 2000 (RVs) | | 35 | 25 | 16 | 3 | 55 | 41 |
| ABC/WaPo: July, 2000 | 20 | 33 | 26 | 17 | 4 | 53 | 43 |
| ABC/WaPo: September, 1999 | 20 | 37 | 26 | 15 | 2 | <i>57</i> | 41 |
| ABC/WaPo: March, 1999 | 21 | 34 | 27 | 15 | 3 | 55 | 42 |
| ABC/WaPo: July, 1998 | 19 | 35 | 29 | 13 | 4 | 54 | 42 |
| ABC/WaPo: August, 1996 | 22 | 34 | 27 | 14 | 3 | 56 | 41 |
| ABC/WaPo: June, 1996 | 24 | 34 | 25 | 14 | 2 | 58 | 39 |
| ABC/WaPo: October, 1995 | 26 | 35 | 25 | 12 | 3 | 61 | <i>37</i> |
| ABC: September, 1995 | 24 | 36 | 25 | 11 | 4 | 60 50 | <i>36</i> |
| ABC/WaPo: July, 1995 | 27 | 32 | 26 | 14 | 1 | 59 | 40 |

QUESTIONS 8-9, 11, 13, 20, 27-28, 33-36, 39, 45-47 HELD FOR FUTURE RELEASE NO QUESTIONS 10, 12, 14-19, 21-26, 29-32, 37-38, 40-44, 48-50

ASK ALL:

On another subject ...

Q.51 How much if anything, have you heard about the budget debate in Washington and the possibility of a federal government shutdown in the next few weeks? **[READ IN ORDER]**

| | | | Nothing | (VOL.) |
|---------------------------------|--------------|-----------------|---------------|--------|
| | <u>A lot</u> | <u>A little</u> | <u>at all</u> | DK/Ref |
| Sep 22-27, 2015 | 26 | 38 | 36 | * |
| Mar 30-Apr 3, 2011 ³ | 31 | 42 | 25 | 2 |
| Feb 24-27, 2011 ⁴ | 37 | 34 | 29 | * |
| Feb 17-20, 2011 | 21 | 35 | 44 | * |

TREND FOR COMPARISON:

How much, if anything, have you heard about the possibility that the federal government might go into default if Republicans and the Obama administration can't agree on a plan to raise the federal debt limit by August second? [READ IN ORDER]

| Jul 20-24 | |
|-------------|---------------------------|
| <u>2011</u> | |
| 50 | A lot |
| 32 | A little [OR] |
| 16 | Nothing at all |
| 2 | Don't know/Refused (VOL.) |

ASK ALL:

Q.52 If there is not a budget agreement by the end of September the federal government will have to shut down many of its operations until a budget is passed. What would you like lawmakers who share your views on this issue to do? [READ AND RANDOMIZE]

| | | | | COMPAR | |
|-------------|---|----------------|---------------|--------------------------|-------------------|
| Sep 22-27 | | • | Mar 30-Apr 3 | Feb 2011 ⁶ | Aug |
| <u>2015</u> | Should they stand by their principles, even | <u>2013</u> | <u>2011</u> 5 | 2011 | 1995 ⁷ |
| 36 | if that means the government shuts down [OR] | 33 | 36 | 32 | 35 |
| 58 5 | Should they be more willing to compromise, even that means they pass a budget you disagree with Don't know/Refused (VOL.) | if 57 10 | 55 10 | 60 8 | 60 5 |
| | | | | | |

TRENDS FOR

-

In March 2011, the question was worded: "How much if anything, have you heard about the possibility that the federal government might shut down this year if Republicans and the Obama administration can't agree on a budget."

For both February 2011 trends, the item was asked as part of a list. The wording for February 17-20, 2011, was: "The possibility that the federal government might shut down this year if Congress and President Obama can't agree on a budget."

In April 2011, the question was worded: "If there is not a budget agreement by the end of next week the federal government will have to shut down nonessential services until a budget is passed. What would you like lawmakers who share your views on this issue to do?"

In February 2011, the question was worded: "If the Republicans in Congress and President Obama do not agree on federal spending goals by March 4, the federal government will have to shut down all of its nonessential services until a budget is passed. What would you like the people in government who represent your views on the budget to do in this situation? Should they hold out for the basic budget plan they want, even if that means the government shuts down, or should they agree to a compromise budget plan, even if that means they pass a budget you disagree with?"

In August 1995 the question was worded: "If the Republicans in Congress and President Clinton do not agree on federal

In August 1995 the question was worded: "If the Republicans in Congress and President Clinton do not agree on federal spending goals this fall, the federal government will have to shut down all of its nonessential services until a budget is passed. How would you like the people in government who represent your point of view toward the budget to act in this situation — should they stand by their principles throughout the debate, even if that means the government shuts down, or should they be more willing to compromise in the debate, even if that means they pass a budget you disagree with?"

Q.52 TRENDS FOR COMPARISON CONTINUED...

How much, if anything, have you heard about the possibility that the federal government might go into default if Republicans and the Obama administration can't agree on a plan to raise the federal debt limit by August second?

What would you like lawmakers who share your views on this issue to do? [READ AND RANDOMIZE]

| Jul 20-24 <u>2011</u> | |
|--------------------------|--|
| 23 | Should they stand by their principles, even if that means the government goes into default [OR] |
| 68 8 | Should they be more willing to compromise, even if that means they strike a deal you disagree with Don't know/Refused (VOL.) |

NO QUESTION 53

ASK ALL:

Q.54 If the federal government shuts down because **[RANDOMIZE:** Republicans and Democrats] in Congress can't agree on a budget, who do you think would be more to blame: **[READ IN SAME ORDER AS ABOVE:** Republicans or Democrats]?

| Sep 22-27 | |
|-------------|---------------------------|
| <u>2015</u> | |
| 40 | Republicans |
| 26 | Democrats |
| 23 | Both equally (VOL.) |
| 2 | Neither (VOL.) |
| 8 | Don't know/Refused (VOL.) |

TRENDS FOR COMPARISON:

If the federal government shuts down because [RANDOMIZE: Republicans and the Obama administration] can't agree on a budget, who do you think would be more to blame: [READ IN SAME ORDER AS ABOVE: Republicans or the Obama administration]?⁸

| Sep 19-22 | |
|-----------|---------------------------|
| 2013 | |
| 39 | Republicans |
| 36 | The Obama administration |
| 17 | Both equally (VOL.) |
| 2 | Neither (VOL.) |
| 6 | Don't know/Refused (VOL.) |
| | |

This question was asked on the same survey as the National Journal's Congressional Connection poll, also released Sept. 23, 2013.

Q.54 TRENDS FOR COMPARISON CONTINUED...

2013 Sequester

If an agreement to prevent automatic federal spending cuts is not reached before next week's deadline, who do you think would be more to blame [READ AND RANDOMIZE: Republicans in Congress or President Obama]?

| (WP) | | (U) |
|-------------|---------------------------|---------------|
| Feb 21-24 | | Feb 13-18 |
| <u>2013</u> | | <u>2013</u> 9 |
| 45 | Republicans in Congress | 49 |
| 32 | President Obama | 31 |
| 13 | Both equally (VOL.) | 11 |
| 1 | Neither (VOL.) | 1 |
| 10 | Don't know/Refused (VOL.) | 7 |

2012 Fiscal Cliff

Do you think President Obama and Republicans in Congress will reach an agreement to prevent automatic spending cuts and tax increases from going into effect before January 1st, or not? If an agreement is not reached, who do you think would be more to blame: **[READ AND RANDOMIZE:** Republicans in Congress or President Obama]?

| Nov 8-11 | |
|-------------|---------------------------|
| <u>2012</u> | |
| 53 | Republicans in Congress |
| 29 | President Obama |
| 10 | Both equally (VOL.) |
| 2 | Neither (VOL.) |
| 7 | Don't know/Refused (VOL.) |

2011 Government Shutdown Threat

If the federal government shuts down because [RANDOMIZE: Republicans and the Obama administration] can't agree on a budget, who do you think would be more to blame: [READ IN SAME ORDER AS ABOVE: Republicans or the Obama administration]?

| Mar 30-Apr 3 | | Feb 24-27 |
|--------------|---------------------------|-------------|
| <u>2011</u> | | <u>2011</u> |
| 39 | Republicans | 36 |
| 36 | The Obama administration | 35 |
| 16 | Both equally (VOL.) | 17 |
| 2 | Neither (VOL.) | 1 |
| 7 | Don't know/Refused (VOL.) | 10 |

1995 Government Shutdown

There's a possibility the federal government might have to shut down in the next few days because the Clinton administration and the Republicans in Congress can't agree on a plan to keep it running while they work on a new budget. Whose fault do you think this mainly is—Clinton's or the Republicans' in Congress?

ABC News/Wash Post

| INCNO, Washi | 031 |
|--------------|------------------------------|
| Nov 10-13 | |
| <u> 1995</u> | |
| 27 | Clinton |
| 46 | Republicans in Congress |
| 20 | Both equally (VOL.) |
| 2 | Neither (VOL.) |
| 5 | Don't know/No opinion (VOL.) |
| | |

⁹ In February 13-18, 2013 survey, question was worded: "If a deficit reduction agreement is not reached before the deadline, who do you think would be more to blame?"

ASK ALL:

Q.55 As you may know, a main point of disagreement in a possible government shutdown is about Planned Parenthood. [RANDOMIZE: Some Republicans say that any budget agreement must eliminate funding for Planned Parenthood / Democrats say any budget agreement must maintain funding for Planned Parenthood] Which comes closer to your view, even if neither is exactly right?[READ IN SAME ORDER AS RANDOMIZATION]:

IF AGREEMENT MUST ELIMINATE FUNDING (Q.55=1) [N=519]:

Q.56 If the only way to avoid a government shutdown is to pass a bill that maintains funding for Planned Parenthood, would this be acceptable or unacceptable to you?

IF AGREEMENT MUST MAINTAIN FUNDING (Q.55=2) [N=854]:

Q.57 If the only way to avoid a government shutdown is to pass a bill that eliminates funding for Planned Parenthood, would this be acceptable or unacceptable to you?

BASED ON TOTAL:

| Sep 22-27 2015 | |
|-------------------|--|
| 32 | Any budget agreement must eliminate funding for Planned Parenthood |
| 10 | Acceptable to agree to budget with funding for Planned Parenthood |
| 21 | Unacceptable to agree to budget with funding for Planned Parenthood |
| 1 | Don't know/Refused (VOL.) |
| | [OR] |
| 60 | Any budget agreement must maintain funding for Planned Parenthood |
| 19 | Acceptable to agree to budget without funding for Planned Parenthood |
| 39 | Unacceptable to agree to budget without funding for Planned Parenthood |
| 2 | Don't know/Refused (VOL.) |
| 8 | Don't know/Refused (VOL.) |

TREND FOR COMPARISON:

Disagreement over whether changes to the 2010 health care law should be included in a budget deal...

BASED ON TOTAL:

| Oct 3-6 | |
|-------------|--|
| 2013^{10} | |
| 42 | Should Obama agree to a bill that INCLUDES cuts or delays to the health care law |
| 14 | Acceptable if Republicans agree to bill without cuts or delays |
| 26 | Unacceptable if Republicans agree to bill without cuts or delays |
| 2 | Don't know/Refused (VOL.) |
| | [OR] |
| 44 | Should Republican leaders agree to a bill WITHOUT |
| | cuts or delays to the health care law |
| 13 | Acceptable if Obama agrees to bill with cuts or delays |
| 29 | Unacceptable if Obama agrees to bill with cuts or delays |
| 2 | Don't know/Refused (VOL.) |
| 14 | Don't know/Refused (VOL.) |

QUESTIONS 58-59, 62-64 HELD FOR FUTURE RELEASE

NO QUESTIONS 60-61, 65-76

Response options for Oct 3-6, 2013 survey were [RANDOMIZE: Obama has said any budget deal must NOT include cuts or delays to the health care law because they are separate issues. / Republican leaders have said that any budget deal must include cuts or delays to the health care law because the law is bad for the country.]

ASK ALL:

PARTY In politics TODAY, do you consider yourself a Republican, Democrat, or independent? **ASK IF INDEP/NO PREF/OTHER/DK/REF (PARTY=3,4,5,9):**PARTYLN As of today do you lean more to the Republican Party or more to the Democratic Party?

| | | | | (VOL.) | (VOL.) | | | |
|-------------------|-------------------|-----------------|--------------------|------------|--------|--------|------|------------|
| | | | | No | Other | | Lean | Lean |
| | <u>Republican</u> | Democrat | <u>Independent</u> | preference | party | DK/Ref | Rep | <u>Dem</u> |
| Sep 22-27, 2015 | 26 | 30 | 40 | 2 | * | 2 | 15 | 16 |
| Jul 14-20, 2015 | 22 | 32 | 41 | 4 | * | 1 | 15 | 19 |
| May 12-18, 2015 | 24 | 32 | 38 | 3 | 1 | 2 | 15 | 18 |
| Mar 25-29, 2015 | 25 | 30 | 39 | 4 | * | 2 | 15 | 17 |
| Feb 18-22, 2015 | 24 | 31 | 38 | 4 | 1 | 1 | 18 | 17 |
| Jan 7-11, 2015 | 21 | 30 | 44 | 3 | 1 | 1 | 19 | 18 |
| Dec 3-7, 2014 | 24 | 31 | 39 | 3 | 1 | 2 | 17 | 17 |
| Nov 6-9, 2014 | 27 | 32 | 36 | 2 | * | 1 | 15 | 16 |
| Oct 15-20, 2014 | 24 | 33 | 38 | 4 | * | 1 | 13 | 17 |
| Sep 2-9, 2014 | 24 | 33 | 38 | 3 | 1 | 2 | 15 | 15 |
| Yearly Totals | | | | | | | | |
| 2014 | 23.2 | 31.5 | 39.5 | 3.1 | .7 | 2.0 | 16.2 | 16.5 |
| 2013 | 23.9 | 32.1 | 38.3 | 2.9 | .5 | 2.2 | 16.0 | 16.0 |
| 2012 | 24.7 | 32.6 | 36.4 | 3.1 | .5 | 2.7 | 14.4 | 16.1 |
| 2011 | 24.3 | 32.3 | 37.4 | 3.1 | .4 | 2.5 | 15.7 | 15.6 |
| 2010 | 25.2 | 32.7 | 35.2 | 3.6 | .4 | 2.8 | 14.5 | 14.1 |
| 2009 | 23.9 | 34.4 | 35.1 | 3.4 | .4 | 2.8 | 13.1 | 15.7 |
| 2008 | 25.7 | 36.0 | 31.5 | 3.6 | .3 | 3.0 | 10.6 | 15.2 |
| 2007 | 25.3 | 32.9 | 34.1 | 4.3 | .4 | 2.9 | 10.9 | 17.0 |
| 2006 | 27.8 | 33.1 | 30.9 | 4.4 | .3 | 3.4 | 10.5 | 15.1 |
| 2005 | 29.3 | 32.8 | 30.2 | 4.5 | .3 | 2.8 | 10.3 | 14.9 |
| 2004 | 30.0 | 33.5 | 29.5 | 3.8 | .4 | 3.0 | 11.7 | 13.4 |
| 2003 | 30.3 | 31.5 | 30.5 | 4.8 | .5 | 2.5 | 12.0 | 12.6 |
| 2002 | 30.4 | 31.4 | 29.8 | 5.0 | .7 | 2.7 | 12.4 | 11.6 |
| 2001 | 29.0 | 33.2 | 29.5 | 5.2 | .6 | 2.6 | 11.9 | 11.6 |
| 2001 Post-Sept 11 | 30.9 | 31.8 | 27.9 | 5.2 | .6 | 3.6 | 11.7 | 9.4 |
| 2001 Pre-Sept 11 | 27.3 | 34.4 | 30.9 | 5.1 | .6 | 1.7 | 12.1 | 13.5 |
| 2000 | 28.0 | 33.4 | 29.1 | 5.5 | .5 | 3.6 | 11.6 | 11.7 |
| 1999 | 26.6 | 33.5 | 33.7 | 3.9 | .5 | 1.9 | 13.0 | 14.5 |
| 1998 | 27.9 | 33.7 | 31.1 | 4.6 | .4 | 2.3 | 11.6 | 13.1 |
| 1997 | 28.0 | 33.4 | 32.0 | 4.0 | .4 | 2.3 | 12.2 | 14.1 |
| 1996 | 28.9 | 33.9 | 31.8 | 3.0 | .4 | 2.0 | 12.1 | 14.9 |
| 1995 | 31.6 | 30.0 | 33.7 | 2.4 | .6 | 1.3 | 15.1 | 13.5 |
| 1994 | 30.1 | 31.5 | 33.5 | 1.3 | | 3.6 | 13.7 | 12.2 |
| 1993 | 27.4 | 33.6 | 34.2 | 4.4 | 1.5 | 2.9 | 11.5 | 14.9 |
| 1992 | 27.6 | 33.7 | 34.7 | 1.5 | 0 | 2.5 | 12.6 | 16.5 |
| 1991 | 30.9 | 31.4 | 33.2 | 0 | 1.4 | 3.0 | 14.7 | 10.8 |
| 1990 | 30.9 | 33.2 | 29.3 | 1.2 | 1.9 | 3.4 | 12.4 | 11.3 |
| 1989 | 33 | 33 | 34 | | | | | |
| 1987 | 26 | 35 | 39 | | | | | |

ASK REPUBLICANS AND REPUBLICAN LEANERS ONLY (PARTY=1 OR PARTYLN=1):
TEAPARTY3 From what you know, do you agree or disagree with the Tea Party movement, or don't you have an opinion either way?

BASED ON REPUBLICANS AND REPUBLICAN LEANERS [N=406]:

| | | | | (VOL.) | | Not |
|-------------------------------|--------------|-----------------|------------|----------|----------------|-----------|
| | | | No opinion | Haven't | (VOL.) | heard of/ |
| | <u>Agree</u> | <u>Disagree</u> | either way | heard of | <u>Refused</u> | <u>DK</u> |
| Sep 25-27, 2015 ¹¹ | 28 | 11 | 58 | 2 | 1 | |
| May 12-18, 2015 | 34 | 13 | 51 | 1 | * | |
| Mar 25-29, 2015 | 35 | 11 | 52 | 1 | 1 | |
| Feb 18-22, 2015 | 36 | 9 | 54 | * | * | |
| Jan 7-11, 2015 | 34 | 9 | 54 | 1 | 2 | |
| Dec 3-7, 2014 | 34 | 9 | 55 | 2 | 1 | |
| Nov 6-9, 2014 | 31 | 10 | 57 | 1 | 1 | |
| Oct 15-20, 2014 | 32 | 8 | 56 | 2 | 2 | |
| Sep 2-9, 2014 | 38 | 10 | 50 | 1 | 1 | |
| Aug 20-24, 2014 | 34 | 10 | 53 | * | 2 | |
| Jul 8-14, 2014 | 35 | 12 | 50 | 2 | 1 | |
| Apr 23-27, 2014 | 33 | 11 | 54 | 1 | 1 | |
| Jan 23-Mar 16, 2014 | 37 | 11 | 50 | 1 | 1 | |
| Feb 14-23, 2014 | 36 | 9 | 54 | 1 | 1 | |
| Jan 15-19, 2014 | 35 | 12 | 52 | 1 | * | |
| Dec 3-8, 2013 | 32 | 9 | 57 | 1 | 1 | |
| Oct 30-Nov 6, 2013 | 40 | 9 | 48 | 2 | 1 | |
| Oct 9-13, 2013 | 41 | 11 | 45 | 2 | 1 | |
| Sep 4-8, 2013 | 35 | 9 | 54 | 1 | 1 | |
| Jul 17-21, 2013 | 37 | 10 | 50 | 2 | 1 | |
| Jun 12-16, 2013 | 44 | 9 | 46 | 1 | 2 | |
| May 23-26, 2013 | 41 | 7 | 48 | 1 | 3 | |
| May 1-5, 2013 | 28 | 8 | 61 | 2 | 1 | |
| Mar 13-17, 2013 | 43 | 7 | 47 | 1 | 1 | |
| Feb 13-18, 2013 | 36 | 9 | 52 | 1 | 3 | |
| Feb 14-17, 2013 | 43 | 9 | 45 | 1 | 2 | |
| Jan 9-13, 2013 | 35 | 10 | 51 | 2 | 2 | |
| Dec 5-9, 2012 | 37 | 11 | 51 | 1 | * | |
| Oct 31-Nov 3, 2012 (RVs) | 40 | 8 | 49 | 1 | 2 | |
| Oct 4-7, 2012 | 38 | 9 | 50 | 1 | 3 | |
| Sep 12-16, 2012 | 39 | 7 | 52 | 1 | 1 | |
| Jun 28-Jul 9, 2012 | 40 | 9 | 47 | 2 | 1 | |
| Jun 7-17, 2012 | 42 | 8 | 48 | 1 | 1 | |
| May 9-Jun 3, 2012 | 36 | 9 | 53 | 1 | 2 | |
| Apr 4-15, 2012 | 42 | 8 | 48 | 1 | 1 | |
| Mar 7-11, 2012 | 38 | 10 | 49 | 2 | 1 | |
| Feb 8-12, 2012 | 40 | 7 | 51 | 1 | 1 | |
| Jan 11-16, 2012 | 42 | 8 | 47 | 1 | 1 | |
| Jan 4-8, 2012 | 37 | 8 | 52 | 1 | 1 | |
| Dec 7-11, 2011 | 40 | 9 | 48 | 2 | 1 | |
| Nov 9-14, 2011 | 41 | 9 | 49 | * | 1 | |
| Sep 22-Oct 4, 2011 | 37 | 11 | 51 | 1 | 1 | |
| Aug 17-21, 2011 | 43 | 7 | 49 | * | 1 | |
| Jul 20-24, 2011 | 40 | 7 | 51 | * | 1 | |
| Jun 15-19, 2011 | 42 | 9 | 47 | 1 | 1 | |
| May 25-30, 2011 | 37 | 7 | 52 | 1 | 3 | |
| Mar 30-Apr 3, 2011 | 45 | 9 | 46 | * | 1 | |
| Mar 8-14, 2011 | 37 | 7 | 54 | 1 | * | |
| Feb 22-Mar 1, 2011 | 41 | 9 | 48 | 1 | 1 | |

Question asked September 25-27, N=406.

TEAPARTY3 CONTINUED...

| heard of/ <u>DK</u> |
|------------------------|
| <u>DK</u> |
| |
| |
| |
| |
| |
| 9 |
| 10 |
| 9 |
| 13 |
| 19 |
| 16 |
| 21 |
| |

()(0)

QUESTIONS 77-78 HELD FOR FUTURE RELEASE

ASK REPUBLICANS AND REPUBLICAN LEANERS ONLY (PARTY=1 OR PARTYLN=1):

As you may know, Republican Speaker of the House John Boehner has announced that he will step down as speaker and resign his seat at the end of October. Overall, do you think John Boehner's departure will be good for the Republican Party or bad for the Republican Party?

BASED ON REPUBLICANS AND REPUBLICAN LEANERS [N=406]:

| Sep 25-27 2015 ¹³ | |
|---------------------------------|--|
| 54 | Good for the Republican Party |
| 20 | Bad for the Republican Party |
| 5 | Not make much difference either way (VOL.) |
| 20 | Don't know/Refused (VOL.) |

Key to Pew Research trends noted in the topline:

| (U) | Pew Research Center/USA Today polls | |
|------|---|--|
| (WP) | Pew Research Center/Washington Post polls | |

In the February 2-7, 2011, survey and before, question read "...do you strongly agree, agree, disagree or strongly

disagree with the Tea Party movement..." In October 2010 and earlier, question was asked only of those who had heard or read a lot or a little about the Tea Party. In May 2010 through October 2010, it was described as: "the Tea Party movement that has been involved in campaigns and protests in the U.S. over the past year." In March 2010 it was described as "the Tea Party protests that have taken place in the U.S. over the past year."

¹³ Question 79 asked September 25-27, N=665.