FOR RELEASE JANUARY 7, 2014

# In New Year, Half Are Looking Forward to Midterm Elections

More Republicans than Democrats Are Anticipating Midterms

FOR FURTHER INFORMATION ON THIS REPORT:

Carroll Doherty, Director of Political Research Seth Motel, Research Assistant

202.419.4372 www.pewresearch.org

# In New Year, Half Are Looking Forward to Midterm Elections

More Republicans than Democrats Are Anticipating Midterms

As 2014 begins and the midterm election campaigns heat up, about half of the public (51%) is especially looking forward to November's congressional elections while 49% are not looking forward to them.

The new national survey by the Pew Research Center, conducted Jan. 2-5 among 1,005 adults, finds that 58% are looking forward to next month's Winter Olympics in Sochi, Russia, while 42% are not. A majority (55%) also is looking forward to next month's Super Bowl.

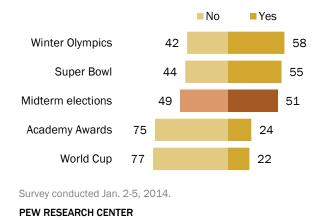
Among other upcoming events, just 24% say they are looking forward to the Academy Awards while a comparable percentage (22%) is anticipating this summer's World Cup soccer tournament.

Overall, the percentage of the public that is looking forward to this fall's midterm election is about the same today (51%) as it was in January 2010 (50%). Currently, 63% of Republicans and 53% of Democrats say they are anticipating the midterm elections; a similar gap was evident four years ago (60% of Republicans vs. 48% of Democrats).

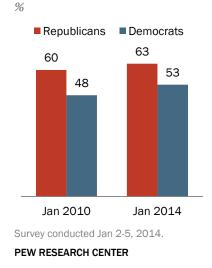
Last month, <u>a Pew Research survey</u> found that more Republican and Republican-leaning registered voters (53%) than Democrats and Democratic leaners (47%) were "very enthusiastic" about voting in this fall's elections. But the GOP's advantage was narrower than it was a year before the 2010 midterms.

### Looking Ahead to Major Events of 2014

% saying they are "especially looking forward to" each







When it comes to other events of 2014, partisans largely agree on what they are looking forward to. The Olympics and Super Bowl are high on both parties' lists, while the World Cup ranks much lower; roughly equal shares are looking forward to this summer's international soccer tournament (22% overall). However, Democrats are more likely than Republicans to say they are especially looking forward to the Academy Awards (36% vs. 20%).

# In 2014, Majority Looking Forward to Winter Olympics, Super Bowl

% looking forward to ...

	All %	Rep %	Dem %	Ind %				
Midterm elections	51	63	53	48				
Winter Olympics	58	61	65	54				
Super Bowl	55	62	55	49				
Academy Awards	24	20	36	21				
World Cup	22	18	23	23				
Survey conducted Jan 2-5, 2014.								
PEW RESEARCH CENTER								

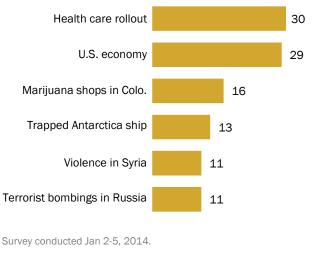
### This Week's News

With coverage under the 2010 health care law going into effect Jan. 1, 30% of adults closely followed news about the rollout last week. About three-in-ten (29%) closely followed news about the economy.

Other news stories last week garnered less interest. Fewer than two-in-ten (16%) closely followed news about recreational marijuana shops that opened legally in Colorado, while 13% followed news about a research ship that was trapped in ice off Antarctica. About onein-ten (11%) followed either violence in Syria or the two terrorist bombings that struck Russia.

#### Economy, Health Care Draw More Interest than Colo. Marijuana Opening

% following news very closely



PEW RESEARCH CENTER

## **About the Survey**

The analysis in this report is based on telephone interviews conducted January 2-5, 2014 among a national sample of 1,005 adults, 18 years of age or older living in the continental United States (500 respondents were interviewed on a landline telephone, and 505 were interviewed on a cell phone, including 268 who had no landline telephone). The survey was conducted by interviewers at Princeton Data Source under the direction of Princeton Survey Research Associates International. A combination of landline and cell phone random digit dial samples were used; both samples were provided by Survey Sampling International. Interviews were conducted in English and Spanish. Respondents in the landline sample were selected by randomly asking for the youngest adult male or female who is now at home. Interviews in the cell sample were conducted with the person who answered the phone, if that person was an adult 18 years of age or older. For detailed information about our survey methodology, see <u>http://people-press.org/methodology/</u>.

The combined landline and cell phone sample are weighted using an iterative technique that matches gender, age, education, race, Hispanic origin and region to parameters from the 2012 Census Bureau's American Community Survey and population density to parameters from the Decennial Census. The sample also is weighted to match current patterns of telephone status, based on extrapolations from the 2013 National Health Interview Survey. The weighting procedure also accounts for the fact that respondents with both landline and cell phones have a greater probability of being included in the combined sample and adjusts for household size among respondents with a landline phone. Sampling errors and statistical tests of significance take into account the effect of weighting.

Group	Unweighted sample size	Plus or minus
Total sample	1,005	3.7 percentage points
Republican	249	7.5 percentage points
Democrat	311	6.7 percentage points
Independent	358	6.2 percentage points

The following table shows the unweighted sample sizes and the error attributable to sampling that would be expected at the 95% level of confidence for different groups in the survey:

Sample sizes and sampling errors for other subgroups are available upon request. In addition to sampling error, one should bear in mind that question wording and practical difficulties in conducting surveys can introduce error or bias into the findings of opinion polls.

© Pew Research Center, 2014

#### PEW RESEARCH CENTER January 2-5, 2014 OMNIBUS FINAL TOPLINE N=1,005

#### ASK ALL:

PEW.1 As I read a list of some stories covered by news organizations this past week, please tell me if you happened to follow each news story very closely, fairly closely, not too closely, or not at all closely. First, **[INSERT ITEM; RANDOMIZE] [IF NECESSARY** "Did you follow **[ITEM]** very closely, fairly closely, not too closely or not at all closely?"]

		Very <u>closely</u>	Fairly <u>closely</u>	Not too <u>closely</u>	Not at all <u>closely</u>	<b>(VOL.)</b> DK/Ref
a.	News about how the rollout of the 2010 health care law is going					
	January 2-5, 2014	30	24	18	27	2
	December 12-15, 2013	26	26	22	25	1
	November 14-17, 2013	37	28	16	19	*
	October 31-November 3, 2013: News					
	about health insurance exchanges opening					
	around the country as part of the 2010					
	health care law	32	32	19	17	*
	October 17-20, 2013	33	28	22	17	*
	October 3-6, 2013	33	24	22	20	1
	August 29-September 1, 2013: News about					
	parts of the health care law that are about			-		
	to take effect	23	25	21	30	*
	July 18-21, 2013	25	25	19	30	*
	June 28-July 1, 2012: The Supreme Court	45	21	1.4	10	*
	decision on the 2010 health care law	45	21	14	19	<b>T</b>
	March 29-April 1, 2012: Supreme Court					
	hearings about the 2010 health care reform law	29	27	17	27	*
	November 17-20, 2011: The U.S. Supreme	29	27	17	27	
	Court agreeing to hear legal challenges to					
	last year's health care reform law	18	24	24	33	1
	February 3-6, 2011: A federal judge ruling	10	27	24	55	T
	that part of the new health care law is					
	unconstitutional	25	28	19	28	1
	January 20-23, 2011: News about	20				-
	Republican efforts to repeal last year's					
	health care law	29	29	20	21	1
	December 16-19, 2010: A federal judge					
	ruling that parts of the new health care law					
	are unconstitutional	28	24	17	30	1
	September 23-26, 2010: News about					
	portions of this year's health care reform					
	law beginning to take effect	37	31	17	14	1
	April 16-19, 2010: News about the new					
	health care reform law	40	30	16	14	*
	April 9-12, 2010	46	27	15	12	*
	April 1-5, 2010	42	27	14	16	*
	March 26-29, 2010: <i>Debate over health</i>	40	20	10	10	*
	care reform	49	29	12	10	*
	March 19-22, 2010	51	24	11	14	*
	March 12-15, 2010 March 5-8, 2010	40 42	31 27	16 17	13 15	*
	February 26-March 1, 2010	42 29	27	17	22	*
	February 19-22, 2010	29 33	29 28	19	19	*
	January 29-February 1, 2010	33	28	19	19	*
	January 22-25, 2010	41	32	15	11	*
	Junuary 22 23, 2010	71	52	10	11	

#### PEW RESEARCH CENTER

#### PEW.1 CONTINUED...

b.

W.1 CONTINUED					
	Very	Fairly	Not too	Not at all	(VOL.)
	<u>closely</u>	<u>closely</u>	<u>closely</u>	<u>closely</u>	<u>DK/Ref</u>
January 15-18, 2010	37	27	19	18	*
January 8-11, 2010	39	26	20	15	*
December 18-21, 2009	42	27	16	14	*
December 11-14, 2009	42	30	15	14	*
December 4-7, 2009	42	28	15	14	1
November 20-23, 2009	42	29	14	15	*
November 13-16, 2009	38	26	17	17	1
November 6-9, 2009	35	28	15	22	1
October 30-November 2, 2009	32	26	19	23	*
October 23-26, 2009	40	27	16	17	1
October 16-19, 2009	36	28	15	21	*
October 9-12, 2009	37	29	14	19	1
October 2-5, 2009	39	29	16	16	*
September 25-28, 2009	45	31	12	12	0
September 18-21, 2009	44	26	19	11	*
September 11-14, 2009	44	27	14	15	
September 3-6, 2009	40	26	16	17	0
August 28-31, 2009	40	28	17	14	1
August 21-24, 2009	49	24	12	15	1
August 14-17, 2009	39	31	15	15	1
August 7-10, 2009: Debate in Washington	40	27	17	15	1
over health care reform	40 47	27 26	17 14	15 13	1 1
July 31-August 3, 2009	47 44	28	14	13	1 *
July 24-27, 2009 July 17-20, 2009	33	28 31	13	21	2
July 10-13, 2009	24	29	20	21	×
June 26-29, 2009	29	26	20	25	1
June 19-22, 2009	28	28	20	23	*
June 12-15, 2009	29	26	18	26	*
May 15-18, 2009: Debate over Barack	25	20	10	20	
Obama's health care plans	25	30	20	24	*
March 6-9, 2009: Obama proposing a \$630					
billion fund for overhauling health care	41	32	13	14	*
TRENDS FOR COMPARISON:					
October, 1994: The debate in Congress					
about health care reform	32	37	18	12	1
September, 1994: The Clinton					
administration's health care reform					
proposals	32	41	18	9	*
June, 1994	34	40	19	7	*
May, 1994	37	37	16	9	1
January, 1994	38	38	15	9	*
Early January, 1994	40	40	14	6	*
December, 1993	45	35	12	7	1
October, 1993	44	32	17	6	1
September, 1993	49	34	11	6	*
August, 1993: Reports about the White					
House task force on health care reform				. –	
headed by Hillary Clinton	27	32	25	15	1
June, 1993	28	38	19	15	*
May, 1993	30	30	25	14	1
Reports about the condition of the U.S.					
economy January 2-5, 2014	29	31	17	22	1
December 12-15, 2013	29	27	21	24	1
November 14-17, 2013	32	32	17	19	*
October 31-November 3, 2013	31	37	16	15	*
			_ •		

www.pewresearch.org

#### PEW RESEARCH CENTER

#### PEW.1 CONTINUED...

FLW.1 CONTINOLD					
	Very	Fairly	Not too	Not at all	(VOL.)
	<u>closely</u>	<u>closely</u>	<u>closely</u>	<u>closely</u>	<u>DK/Ref</u>
October 17-20, 2013	41	31	16	12	*
October 3-6, 2013	34	30	19	16	1
September 25-29, 2013	35	30	16	18	*
September 19-22, 2013	28	33	20	19	1
September 12-15, 2013	28	34	17	20	*
August 1-4, 2013	28	35	19	17	1
July 18-21, 2013	28	29	20	23	1
June 20-23, 2013	28	30	19	22	1
June 13-16, 2013	30	32	15	22	*
June 6-9, 2013	33	31	15	21	*
May 16-19, 2013	30	31	20	19	*
May 9-12, 2013	28	30	21	20	1
March 28-31, 2013	30	30	17	22	1
March 7-10, 2013	35	30	16	19	*
January 31-February 3, 2013	33	33	16	16	1
January 17-20, 2013	36	32	15	16	*
January 3-6, 2013	34	32	18	16	1
SEE TREND FOR PREVIOUS YEARS: http://www.pe					
<u>SEE TREND FOR TREVIOUS TEARS:</u> <u>http://www.pe</u>		5.019/11/23/2	.014/01/101		<u>renu.pur</u>
a Two torrevist herebings in Dussia					
c. Two terrorist bombings in Russia		26	21	40	
January 2-5, 2014	11	26	21	40	1
TRENDS FOR COMPARISON:					
September 25-29, 2013: The terrorist					
attacks at a shopping mall in Nairobi,					
Kenya	25	32	19	24	*
May 23-26, 2013: The murder of a British					
soldier in London, in a suspected terrorist					
attack	18	24	21	35	2
July 28-31, 2011: A bombing and shooting				00	-
attack in Norway that killed more than 70					
•	24	22	20	22	*
people	24	33	20	23	
July 23-24, 2011: A bombing and shooting	26	24	47	26	
attack in Norway that killed over 90 people	26	31	17	26	1
January 27-30, 2011: Suicide bombings at					
an airport in Russia that killed at least 35					
people	14	30	24	31	1
April 1-5, 2010: Suicide bombings in Russia	10	26	24	40	*
July 17-20, 2009: The bombing of two					
hotels in Indonesia	13	26	23	36	2
December, 2008: The terrorist attacks in					
Mumbai, India	29	37	20	14	*
September, 2008: A bombing at a Marriott	29	57	20	1.	
Hotel in Pakistan that killed over 50 people	16	32	23	28	1
	10	52	23	20	1
July, 2007: The investigation into who was					
responsible for car bombs that were					
discovered in London and a car bomb that					
went off at an airport in Scotland	34	30	19	16	1
July, 2007: British police finding and					
defusing a car bomb in London	34	31	16	18	1
August, 2006: British officials stopping a					
terrorist plot to blow up planes flying to the					
U.S.	54	26	9	9	2
October, 2005: The recent terrorist	51	20	2	2	-
bombings in Bali, Indonesia	13	31	26	29	1
July, 2005: The terrorist bombings in	10	51	20	23	Ŧ
	40	27	4.4	4	*
London, England	48	37	11	4	-14
September, 2004: The killing of Russian	40	22		10	
school children by Chechen rebels	48	30	11	10	1

#### PEW.1 CONTINUED...

r L		Very <u>closely</u>	Fairly <u>closely</u>	Not too <u>closely</u>	Not at all <u>closely</u>	<b>(VOL.)</b> DK/Ref
	March, 2004: The terrorist bombings in Madrid, Spain	34	35	18	12	1
	Late October, 2002: The terrorist bombing of a nightclub in Bali, Indonesia	20	34	25	20	1
d.	Political violence in Syria January 2-5, 2014 <b>TRENDS FOR COMPARISON:</b> September 19-22, 2013: Diplomatic efforts	11	21	27	39	2
	aimed at getting Syria to give up control of its chemical weapons September 12-15, 2013: Possible U.S. airstrikes in Syria and diplomatic efforts to	33	32	17	17	1
	have Syria give up control of its chemical weapons August 29-September 1, 2013: Possible U.S. airstrikes in Syria in response to	45	31	12	11	*
	reports that the Syrian government used chemical weapons June 14-16, 2013: Charges that Syria has used chemical weapons against anti-	39	29	15	16	*
	government groups	15	30	20	33	2
	June 6-9, 2013: Political violence in Syria	13	23	22	42	*
	May 9-12, 2013 April 25-28, 2013: <i>Charges that Syria has</i> used chemical weapons against anti-	17	24	25	33	1
	government groups March 28-31, 2013: Political violence in	18	25	24	33	1
	Syria	13	22	25	40	1
	December 13-16, 2012	14	26	26	33	1
	December 6-9, 2012	19	28	23	29	1
	November 29-December 2, 2012	15	23	23	39	1
	August 16-19, 2012	12	24	26	37	2
	July 19-22, 2012	17	24	23	36	1 *
	June 28-July 1, 2012	13	19	26	42	
	June 14-17, 2012	15	24	21	40	1 1
	May 31-June 3, 2012 April 12-15, 2012: International efforts to	12	25	25	37	
	<i>stop political violence in Syria</i> April 5-8, 2012	14 15	23 21	25 27	37 37	1 1
	March 15-18, 2012: Political violence in	15	21	27	57	T
	Syria	16	26	27	30	1
	March 8-11, 2012	17	23	23	37	1
	February 23-26, 2012	18	24	21	35	1
	February 9-12, 2012	17	23	23	36	*
	January 12-15, 2012 August 4-7, 2011: <i>Political violence</i>	12	17	26	45	1
	following uprisings in Syria June 2-5, 2011: Anti-government protests and violence in some Middle Eastern	10	19	26	44	1
	countries May 5-8, 2011: Political violence following	18	25	25	32	*
	uprisings in Syria April 28-May 1, 2011: Anti-government protests and violence in some Middle	14	27	30	28	1
	Eastern countries	18	29	25	27	1

#### PEW RESEARCH CENTER

#### **PEW.1 CONTINUED...**

	February 3-6, 2011: Anti-government protests in Egypt and other Middle Eastern	Very <u>closely</u>	Fairly <u>closely</u>	Not too <u>closely</u>	Not at all <u>closely</u>	<b>(VOL.)</b> DK/Ref
	countries	32	35	16	18	*
	January 27-30, 2011	17	26	21	35	*
e.	Recreational marijuana shops opening legally in Colorado January 2-5, 2014 <b>TRENDS FOR COMPARISON:</b> June, 2005: <i>The Supreme Court decision</i>	16	23	29	31	1
£	upholding the federal government's ban on the use of medical marijuana	19	34	21	25	1
f.	A research ship trapped in ice off of Antarctica January 2-5, 2014 <b>TRENDS FOR COMPARISON:</b>	13	25	22	39	1
	January 19-22, 2012: <i>A cruise ship</i> accident off the coast of Italy November 11-14, 2010: <i>A cruise ship</i> stranded off the coast of Mexico without	30	36	16	18	1
	power for several days October, 1994: The sinking of the Finnish	15	30	26	28	1
	ferry boat in the Baltic Sea	15	31	27	25	2

#### ASK ALL:

PEW.2 I am going to read you a list of events that will occur in the coming year. As I read each one, please tell me if this is an event you are especially looking forward to, or not. The first one is... [INSERT ITEM, RANDOMIZE] How about [NEXT ITEM]? [REPEAT AS NECESSARY ... please tell me if this is something you are especially looking forward to or not.]

2	The 2014 mid term Congressional elections	<u>Yes</u>	<u>No</u>	<b>(VOL.)</b> DK/Ref
а.	The 2014 mid-term Congressional elections January 2-5, 2014 January 6-10, 2010 <sup>1</sup> TREND FOR COMPARISON:	51 50	49 47	1 3
	Late December, 2007: <i>The presidential election</i> January, 1988	70 74	28 23	2 3
b.	The Winter Olympics January 2-5, 2014 Jan 6-10, 2010 <b>TREND FOR COMPARISON:</b> Late December, 2007: <i>The Olympics</i> January, 1988	58 61 52 71	42 38 46 25	* 1 2 4
c.	The Super Bowl January 2-5, 2014 January 6-10, 2010 Late December, 2007 January, 1988	55 58 49 55	44 40 50 42	1 1 1 3

1

In January 6-10, 2010, item asked about "2010 mid-term Congressional elections."

#### PEW.2 CONTINUED...

PEVV.2				(VOL.)
		Yes	<u>No</u>	DK/Ref
d.	The World Cup soccer tournament			
	January 2-5, 2014	22	77	*
	January 6-10, 2010	23	76	1
e.	The Academy Awards			
	January 2-5, 2014	24	75	1
	January 6-10, 2010	31	67	2
	Late December, 2007	34	65	1
	January, 1988	43	53	4

#### PEW.3-PEW.8 HELD FOR FUTURE RELEASE