FOR RELEASE November 19, 2013

Philippines Disaster Draws Limited Interest, Donations

Obamacare Rollout Grabs More Attention

FOR FURTHER INFORMATION ON THIS REPORT:

Michael Dimock, Director, Pew Research Center for the People & the Press Carroll Doherty, Associate Director Seth Motel, Research Assistant 202.419.4372 www.pewresearch.org

Philippines Disaster Draws Limited Interest, **Donations**

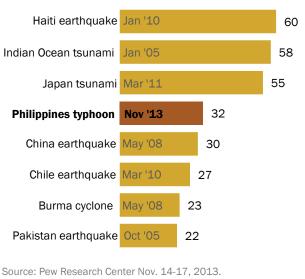
Obamacare Rollout Grabs More Attention

The aftermath of Typhoon Haiyan in the Philippines is drawing less attention from the American public than a number of other major international disasters in recent years. About one-in-three Americans (32%) say they are very closely following news about the deadly typhoon that struck the Philippines on Nov. 8. By comparison, 55% of the public closely followed the aftermath of the 2011 tsunami in Japan, 58% followed the tsunami that struck coastlines around the Indian Ocean at the end of 2004, and 60% followed the 2010 Haiti earthquake.

In the new national survey, conducted Nov. 14-17 among 1,013 adults, Typhoon Haiyan tied with economic news as the second-most closely followed story this week. The health care rollout was the public's top story, with 37% following it very closely. Attention to the

Americans Following Typhoon Aftermath Less than Some Other Major Disasters

% following each story 'very closely'



PEW RESEARCH CENTER

Philippines typhoon is similar to the levels of interest in the 2008 earthquake in China (30% followed closely) and the 2010 earthquake in Chile (27%).

Up to this point, the share of Americans making donations to the Philippines trails donations to natural disasters that got more attention: 14% say they have donated to storm relief efforts. The share of the public that has donated so far is somewhat less than after the disasters in Haiti, Japan or the Indian Ocean.

In the past, many have donated to relief causes after the first week. For instance, after the earthquake in Haiti,

One-in-Three Plans to Donate to Philippines Relief

	Indian Ocean	Katrina	Haiti		Japan	Philip- pines
	Jan '05	Sep '05	Jan '10	Feb '10	Mar '11	Nov '13
Made donation?	%	%	%	%	%	%
Yes, made donation	30	56	18	52	21	14
Planning to donate	30	28	30	12	24	17
Don't plan to donate now	37	15	46	35	53	67
Don't know/Refused	<u>3</u>	<u>1</u>	<u>6</u>	<u>1</u>	<u>3</u>	<u>2</u>
	100	100	100	100	100	100
Survey followed event by:	10-14 days	8-9 days	2-5 days	22-28 days	6-9 days	6-9 days

Source: Pew Research Center Nov. 14-17, 2013. Figures may not add to 100% because of rounding.

PEW RESEARCH CENTER

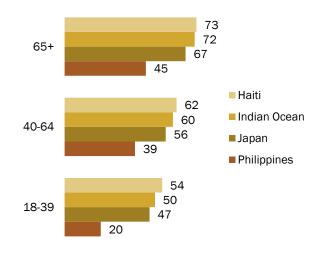
far more said they donated in a survey conducted after 3-4 weeks (52%) than had said they donated in the first several days (18%).

Currently, in addition to the 14% who say they have already made a donation, another 17% say they plan to. But two-thirds (67%) say they do not think they will donate right now.

Compared with some of these other previous international disasters, interest in the typhoon is lower across all age groups. Among adults 65 and older, 45% followed Haiyan very closely last week, compared to the 67% who closely monitored the Japanese tsunami. Interest has been particularly low among adults younger than 40, just 20% of whom have followed the aftermath in the Philippines last week, compared to the 47% who tracked news from Japan in 2011.

Across Age Groups, Philippines Disaster Draws Less Interest than Others

% of age group following each story 'very closely'



Source: Pew Research Center Nov. 14-17, 2013.

PEW RESEARCH CENTER

Among the 14% of adults who have donated so far, about twice as many donated via traditional means than over the internet or via text message. Roughly three-in-ten people who donated to relief efforts did so digitally (31%), while 63% donated in person, over the phone or through the mail. The primary means of digital donations was over the internet (22% of all donors), with just 7% donating by text message. Fully half (51%) of donors say they gave in person, such as at church. These patterns of donations are similar to other recent disaster relief efforts, with no growth in the share using digital donation tools.

For more on donations and interest in past foreign natural disasters, see "<u>Most Are</u> <u>Attentive to News About Disaster in Japan,"</u> March 22, 2011.

Most Post-Disaster Donations Still Come Offline

% of initial donors

	Haiti %	Japan %	Philip- pines %
Traditional donations (NET)	54	54	63
In person	39	45	51
Over the telephone	12	5	9
Through the mail	5	5	4
Digital donations (NET)	42	36	31
On the internet	23	23	22
By text message	14	9	7
By email	5	4	2
Other/Don't know	<u>5</u>	<u>10</u>	<u>7</u>
	100	100	100
N	170	195	140

Source: Pew Research Center Nov. 14-17, 2013. Figures may not add to 100% because multiple responses were allowed.

PEW RESEARCH CENTER

And for a detailed study of donors to the "Text to Haiti" campaign, see "Real Time Charitable Giving," Jan. 12, 2012.

Health Care News Draws Attention

The most closely followed story this week was the ongoing rollout of the 2010 Affordable Care Act, with 37% saying they followed reports "very closely." Roughly equal shares of Republicans (43%) and Democrats (36%) followed health care news closely.

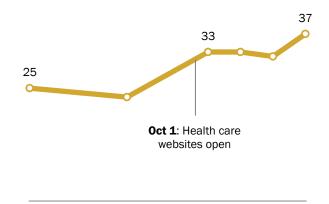
Since the Oct. 1 launch date of the health care exchanges, there has been sustained public interest. But interest among younger adults continues to lag: About one-in-four (24%) of those under 30 and 30% of those 30-49 followed health care news very closely. By comparison, about half of adults 50 and older (49%) closely followed the rollout.

About one-in-three followed news about Typhoon Haiyan and the U.S. economy very closely (32% each). In its second week in the headlines, bullying accusations within the Miami Dolphins football team were followed by 14% of the public. Men (17%) are more likely than women (11%) to say they followed the story very closely.

Americans express relatively limited interest in news about Toronto Mayor Rob Ford, as well as news about new guidelines for the use of statins or the FDA's proposal to severely limit the use of artificial trans fats.

Strong Interest in Health Care Rollout

% following 'very closely'



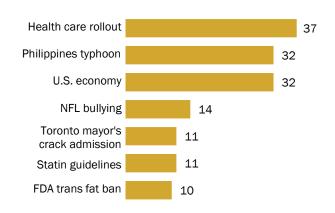
Mid-July Mid-Nov

Source: Pew Research Center Nov. 14-17, 2013.

PEW RESEARCH CENTER

Health Care Rollout Tops News Interest

% following story 'very closely'



Source: Pew Research Center Nov. 14-17, 2013.

PEW RESEARCH CENTER

About the Survey

The analysis in this report is based on telephone interviews conducted November 14-17, 2013 among a national sample of 1,013 adults, 18 years of age or older, living in the continental United States (507 respondents were interviewed on a landline telephone, and 506 were interviewed on a cell phone, including 260 who had no landline telephone). The survey was conducted by interviewers at Princeton Data Source and STR under the direction of Princeton Survey Research Associates International. A combination of landline and cell phone random digit dial samples were used; both samples were provided by Survey Sampling International. Interviews were conducted in English. Respondents in the landline sample were selected by randomly asking for the youngest adult male or female who is now at home. Interviews in the cell sample were conducted with the person who answered the phone, if that person was an adult 18 years of age or older. For detailed information about our survey methodology, see http://people-press.org/methodology/.

The combined landline and cell phone sample are weighted using an iterative technique that matches gender, age, education, race, Hispanic origin and region to parameters from the 2011 Census Bureau's American Community Survey and population density to parameters from the Decennial Census. The sample also is weighted to match current patterns of telephone status, based on extrapolations from the 2012 National Health Interview Survey. The weighting procedure also accounts for the fact that respondents with both landline and cell phones have a greater probability of being included in the combined sample and adjusts for household size among respondents with a landline phone. Sampling errors and statistical tests of significance take into account the effect of weighting.

The following table shows the unweighted sample sizes and the error attributable to sampling that would be expected at the 95% level of confidence for different groups in the survey:

Group	Unweighted sample size	Plus or minus
Total sample	1,013	3.7 percentage points
Republican	254	7.4 percentage points
Democrat	331	6.5 percentage points
Independent	373	6.1 percentage points

Sample sizes and sampling errors for other subgroups are available upon request.

In addition to sampling error, one should bear in mind that question wording and practical difficulties in conducting surveys can introduce error or bias into the findings of opinion polls.

© Pew Research Center, 2013

PEW RESEARCH CENTER November 14-17, 2013 OMNIBUS FINAL TOPLINE N=1,013

ASK ALL:

PEW.1 As I read a list of some stories covered by news organizations this past week, please tell me if you happened to follow each news story very closely, fairly closely, not too closely, or not at all closely. First, [INSERT ITEM; RANDOMIZE] [IF NECESSARY "Did you follow [ITEM] very closely, fairly closely, not too closely or not at all closely?"]

		Very <u>closely</u>	Fairly <u>closely</u>	Not too closely	Not at all closely	(VOL.) DK/Ref
a.	News about how the rollout of the 2010 health care law is going					
	November 14-17, 2013	37	28	16	19	*
	October 31-November 3, 2013: News					
	about health insurance exchanges opening					
	around the country as part of the 2010	22	22	40	4.7	J
	<i>health care law</i> October 17-20, 2013	32 33	32 28	19 22	17 17	*
	October 3-6, 2013	33	26 24	22	20	1
	August 29-September 1, 2013: <i>News about</i>	33	24	22	20	1
	parts of the health care law that are about					
	to take effect	23	25	21	30	*
	July 18-21, 2013	25	25	19	30	*
	June 28-July 1, 2012: The Supreme Court					
	decision on the 2010 health care law	45	21	14	19	*
	March 29-April 1, 2012: Supreme Court					
	hearings about the 2010 health care reform law	29	27	17	27	*
	November 17-20, 2011: The U.S. Supreme	29	21	17	21	
	Court agreeing to hear legal challenges to					
	last year's health care reform law	18	24	24	33	1
	February 3-6, 2011: A federal judge ruling					
	that part of the new health care law is					
	unconstitutional	25	28	19	28	1
	January 20-23, 2011: News about					
	Republican efforts to repeal last year's health care law	29	29	20	21	1
	December 16-19, 2010: A federal judge	29	29	20	21	1
	ruling that parts of the new health care law					
	are unconstitutional	28	24	17	30	1
	September 23-26, 2010: News about					
	portions of this year's health care reform					
	law beginning to take effect	37	31	17	14	1
	April 16-19, 2010: News about the new	40	20	1.0	1.4	*
	health care reform law April 9-12, 2010	40 46	30 27	16 15	14 12	*
	April 1-5, 2010 April 1-5, 2010	40	27	14	16	*
	March 26-29, 2010: Debate over health	72	21	17	10	
	care reform	49	29	12	10	*
	March 19-22, 2010	51	24	11	14	*
	March 12-15, 2010	40	31	16	13	*
	March 5-8, 2010	42	27	17	15	*
	February 26-March 1, 2010	29	29	19	22	*
	February 19-22, 2010	33	28	19 16	19	*
	January 29-February 1, 2010 January 22-25, 2010	39 41	27 32	16 15	17 11	*
	January 15-18, 2010	37	32 27	19	18	*
	January 8-11, 2010	39	26	20	15	*
	, ,					

b.

W.I CONTINUED					
	Very	Fairly	Not too	Not at all	(VOL.)
December 18-21, 2009	<u>closely</u> 42	<u>closely</u> 27	<u>closely</u> 16	<u>closely</u> 14	DK/Ref *
December 11-14, 2009	42	30	15	14	*
December 11 14, 2009 December 4-7, 2009	42	28	15	14	1
November 20-23, 2009	42	29	14	15	*
November 13-16, 2009	38	26	17	17	1
November 6-9, 2009	35	28	15	22	1
October 30-November 2, 2009	32	26	19	23	*
October 23-26, 2009	40	27	16	17	1
October 16-19, 2009	36	28	15	21	*
October 9-12, 2009	37	29	14	19	1
October 2-5, 2009	39	29	16	16	*
September 25-28, 2009	45	31	12	12	0
September 18-21, 2009	44	26	19	11	*
September 11-14, 2009	44	27	14	15	*
September 3-6, 2009	40	26	16	17	0
August 28-31, 2009	40	28	17	14	1
August 21-24, 2009	49	24	12	15	1
August 14-17, 2009	39	31	15	15	1
August 7-10, 2009: Debate in Washington					
over health care reform	40	27	17	15	1
July 31-August 3, 2009	47	26	14	13	1
July 24-27, 2009	44	28	15	13	*
July 17-20, 2009	33	31	13	21	2
July 10-13, 2009	24	29	20	27	*
June 26-29, 2009	29	26	20	25	1
June 19-22, 2009	28	28	20	23	*
June 12-15, 2009	29	26	18	26	*
May 15-18, 2009: Debate over Barack					
Obama's health care plans	25	30	20	24	*
March 6-9, 2009: <i>Obama proposing a \$630</i>					
billion fund for overhauling health care	41	32	13	14	*
TRENDS FOR COMPARISON:					
September, 1994: The Clinton					
administration's health care reform	22	4.1	10	0	*
proposals	32	41	18	9 7	*
June, 1994	34	40 27	19		
May, 1994	37 38	37 38	16 15	9 9	1
January, 1994	36 40	40	14	6	*
Early January, 1994	40 45	35	12	7	1
December, 1993 October, 1993	44	32	17	6	1
September, 1993	49	34	11	6	*
August, 1993: Reports about the White	43	34	11	U	
House task force on health care reform					
headed by Hillary Clinton	27	32	25	15	1
June, 1993	28	38	19	15	*
May, 1993	30	30	25	14	1
11477 1333	30	30	23		-
Reports about the condition of the U.S.					
economy November 14-17, 2013	32	32	17	19	*
October 31-November 3, 2013	31	32 37	16	15	*
October 31-November 3, 2013 October 17-20, 2013	41	31	16	12	*
October 17-20, 2013 October 3-6, 2013	34	30	19	16	1
September 25-29, 2013	35	30	16	18	*
September 19-22, 2013	28	33	20	19	1
September 19-22, 2013 September 12-15, 2013	28	33 34	20 17	20	*
August 1-4, 2013	28	35	19	17	1
//agust 1 -1, 2015	20	33	1)	1/	1

	Very	Fairly	Not too	Not at all	(VOL.)
	<u>closely</u>	<u>closely</u>	<u>closely</u>	<u>closely</u>	DK/Ref
July 18-21, 2013	28	29	20	23	1
June 20-23, 2013	28	30	19	22	1
June 13-16, 2013	30	32	15	22	*
June 6-9, 2013	33	31	15	21	*
May 16-19, 2013	30	31	20	19	*
May 9-12, 2013	28	30	21	20	1
March 28-31, 2013	30	30	17	22	1
March 7-10, 2013	35	30	16	19	*
January 31-February 3, 2013	33	33	16	16	1
January 17-20, 2013	36	32	15	16	*
January 3-6, 2013	34	32	18	16	1
December 6-9, 2012	38	30	16	14	1
November 8-11, 2012	41	31	15	12	1
November 1-4, 2012	38	30	16	14	1
October 25-28, 2012	44	30	14	11	1
October 18-21, 2012	39	36	12	12	1
October 12-14, 2012	42	28	14	15	1
October 4-7, 2012	40	29	13	17	*
September 27-30, 2012	34	37	13	15	1
September 20-23, 2012	36	32	17	15	*
September 13-16, 2012	38	32	17	12	1
	36	31	17	15	2
September 7-9, 2012	33				1
August 31-September 3, 2012		31	20	16	
August 16, 10, 2012	38	30	15	16	1 *
August 16-19, 2012	33	32	16	19	
August 9-12, 2012	30	31	20	18	1
August 2-5, 2012	33	29	20	17	1
July 26-29, 2012	32	30	20	19	*
July 19-22, 2012	39	29	16	16	
July 12-15, 2012	32	33	18	17	1
July 5-8, 2012	34	28	18	19	1
June 28-July 1, 2012	38	28	15	18	1
June 21-24, 2012	33	32	17	17	*
June 14-17, 2012	39	28	15	17	*
June 7-10, 2012	35	32	15	18	*
May 31-June 3, 2012	37	34	13	14	1
May 24-27, 2012	33	31	19	16	1
May 17-20, 2012	35	30	16	19	*
May 10-13, 2012	40	26	16	17	*
May 3-6, 2012	38	29	13	20	*
April 26-29, 2012	34	32	17	16	1
April 19-22, 2012	35	35	13	14	2
April 12-15, 2012	39	28	16	17	1
April 5-8, 2012	37	31	16	16	1
March 29-April 1, 2012	34	33	15	18	1
March 22-25, 2012	36	29	16	18	1
March 15-18, 2012	40	35	11	14	1
March 8-11, 2012	37	32	14	17	*
March 1-4, 2012	41	27	15	17	1
February 23-26, 2012	37	33	14	15	1
February 16-20, 2012	33	32	16	17	1
February 9-12, 2012	42	30	14	13	1
February 2-5, 2012	38	32	16	13	1
January 26-29, 2012	35	31	16	19	*
January 19-22, 2012	35	30	16	19	1
January 12-15, 2012	33	32	14	20	1
January 5-8, 2012	39	31	15	15	*
SEE TREND FOR PREVIOUS YEARS: http://www.pe					
SEE TREIND FOR FRENTOUS FEARS. Http://www.pt	copie pi ess	3.01 g/111C3/ 2	LUID/UI/IN.	II LCOHOIIIY-L	<u>.i ciiu.pui</u>

TEWIT CONTINUED	Very <u>closely</u>	Fairly <u>closely</u>	Not too <u>closely</u>	Not at all closely	(VOL.) DK/Ref
 The aftermath of a major typhoon in the Philippines 					
November 14-17, 2013	32	35	18	14	*
TRENDS FOR COMPARISON:					
April 14-17, 2011: The aftermath of a					
major earthquake and tsunami in Japan	38	37	16	8	*
April 7-10, 2011	46	37	11	5	1
March 31-April 3, 2011	50	35	9	5	*
March 24-27, 2011	50	35	12	3	*
March 17-20, 2011	55	31	9	4	*
March 11-13, 2011: A major earthquake			_	•	
and tsunami off the coast of Japan ¹	52	29	12	7	*
February 24-27, 2011: A major earthquake	32			•	
in New Zealand	20	30	26	23	1
October 28-November 1, 2010: A tsunami	20	30	20	23	-
and a volcano erupting in Indonesia	11	25	27	36	1
March 12-15, 2010: Major aftershocks in		23	2,	30	-
Chile following an earthquake in late					
February	18	41	27	14	*
March 5-8, 2010: A major earthquake in	10	71	27	17	
Chile	27	42	19	12	*
February 12-15, 2010: The aftermath of a	27	72	10	12	
major earthquake and relief efforts in Haiti	37	37	17	8	*
February 5-8, 2010	42	39	13	6	*
January 29-February 1, 2010	45	38	13	4	*
January 22-25, 2010	50	40	8	3	*
January 15-18, 2010: A major earthquake	30	40	0	3	
in Haiti	60	28	8	4	*
August 14-17, 2009: A typhoon that	00	20	0	4	
caused flooding and mudslides in Taiwan	7	21	30	41	1
April 9-13, 2009: <i>A major earthquake in</i>	,	21	30	41	1
Italy	18	35	25	22	*
May 16-19, 2008: The earthquake in China	30	41	23 17	12	*
May 9-12, 2008: Reports about the cyclone	30	41	17	12	
that hit Burma	23	35	23	19	*
November 2-5, 2007: The impact of	23	33	25	19	
Hurricane Noel on the Bahamas and Cuba	11	22	31	35	1
September 7-10, 2007: The impact of	11	22	31	33	1
Hurricanes Felix and Henriette on Mexico					
and Central America	14	29	29	27	1
August 24-27, 2007: The destruction	14	23	29	27	1
caused by Hurricane Dean in Mexico and					
the Caribbean	18	39	24	18	1
October, 2005: The earthquake in Pakistan	22	39	23	16	*
January, 2005: The earthquake in Fakistan	22	39	23	10	
tsunami in the Indian Ocean	58	32	7	3	*
January, 2004: <i>The earthquake in Iran</i>	16	34	31	19	*
·	15	33	31	20	1
February, 2001: The earthquake in India	15	33	31	20	1
March, 2000: Flood rescue efforts in	10	26	30	34	*
Mozambique Sontombor, 1000, The carthquake in	10	20	30	34	-1-
September, 1999: The earthquake in	27	27	22	12	4
Turkey	27	37	23	12	1
November, 1998: Hurricane Mitch and the	26	26	16	11	4
rain and mudslides in Central America	36 35	36	16 20	11	1 *
February, 1995: The earthquake in Japan	25	47	20	8	Φ.

This item was added to polling on the second day of the field period. Data were collected March 11-13, 2011. N=671.

PE	W.I CONTINUED		E- tole :	NI-t-t	Nist stall	()(01.)
	May, 1991: The cyclone that devastated	Very <u>closely</u>	Fairly <u>closely</u>	Not too closely	Not at all <u>closely</u>	(VOL.) DK/Ref
	Bangladesh July, 1990: The earthquake in Iran	23 20	36 36	23 28	17 16	1 *
d.	A Miami Dolphins football player accusing a teammate of bullying November 14-17, 2013 TRENDS FOR COMPARISON: August 29-September 1, 2013: <i>The NFL's</i>	14	25	23	38	0
	proposed agreement with former players over concussion-related lawsuits September 27-30, 2012: Controversy over	9	18	21	51	*
	the National Football League's use of replacement officials May 3-6, 2012: The death of former NFL	19	20	21	39	1
	linebacker Junior Seau in an apparent suicide March 22-25, 2012: The National Football League suspending coaches who were	16	19	25	37	1
	involved in paying bounties to New Orleans Saints players for injuring opponents July 28-31, 2011: The NFL owners and	17	15	24	43	1
	players reaching a labor agreement July 21-22, 2011: A tentative deal in the NFL labor dispute that threatened to delay	12	16	23	48	1
	the football season March 6-9, 2009: The two NFL players	11	13	20	55	1
	missing off Florida's Gulf Coast November 30-December 3, 2007: The	21	34	25	20	*
	death of NFL player Sean Taylor August 24-27, 2007: NFL quarterback Michael Vick agreeing to plead guilty to	14	25	22	38	1
	federal dog fighting charges July 27-30, 2007: Allegations that NFL quarterback Michael Vick was involved with	26	30	21	22	1
	illegal dog fighting	21	27	22	29	1
e.	New guidelines about cholesterol-lowering drugs known as statins November 14-17, 2013	11	14	20	55	*
f.	Toronto Mayor Rob Ford's admission that he used crack cocaine November 14-17, 2013 September 5-8, 2008: <i>Detroit Mayor</i>	11	22	26	40	*
	Kwame Kilpatrick resigning from office and pleading guilty to criminal charges March 28-31, 2008: Detroit Mayor Kwame	10	22	27	41	*
	Kilpatrick's legal troubles August, 1990: Washington, D.C. Mayor	6	17	28	48	1
	Marion Barry's trial ending in a mistrial July, 1990: Washington Mayor Barry's trial February, 1990: The arrest of Washington's	16 22	33 31	26 27	24 20	1 *
	Mayor Barry on drug use charge	28	40	19	13	0
g.	The FDA's proposal to severely restrict trans fats in foods	4.5	0.5	0-		
	November 14-17, 2013	10	20	25	45	*

ASK ALL:

PEW.2 Have you or anyone in your household made a donation to help those affected by the typhoon in the Philippines, are you planning to do so, or is this something you don't think you will do right now?

Y	es, have made a donation	Planning to do so	No, don't think will donate right now	(VOL.) DK/Ref
November 14-17, 2013	14	17	67	2
March 17-20, 2011:				
Earthquake and tsunami				
in Japan	21	24	53	3
February 3-9, 2010:				
Earthquake in Haiti	52	12	35	1
January 14-17, 2010:				
Earthquake in Haiti	18	30	46	6
September 6-7, 2005:				
Hurricane Katrina	56	28	15	1
January 5-9, 2005:				
Earthquake and tsunami				_
in the Indian Ocean	30	30	37	3

ASK IF HAVE DONATED OR PLAN TO (1,2 IN PEW.2):

PEW.3 [If PEW.2=1: Did you donate] [If PEW.2=2: And if you make a donation, do you think you will donate] [READ AND RANDOMIZE; MULTI-PUNCH, ENTER ALL ANSWERS GIVEN; DO NOT PROBE FOR ADDITIONAL]

BASED ON THOSE WHO HAVE DONATED [N=140]

TRENDS FOR COMPARISON:

		TREMES FOR COM ARTSON.			
	1	Earthquake/Tsunami in Japan	Earthquake in Haiti	Earthquake/Tsunami in Indian Ocean	
Nov 14-17		Mar 17-20	Jan 14-17	Jan 5-9	
<u>2013</u>		<u>2011</u>	<u>2010</u>	<u>2005</u> ²	
51	In person such as at churc	ch 45	39	59	
22	On the internet	23	23	15	
9	Over the telephone	5	12	10	
7	By text message	9	14		
4	Through the mail	5	5	17	
2	By e-mail	4	5		
7	Other (VOL.)	6	2	1	
*	Don't know/Refused (VOL	.) 4	3	2	

BASED ON THOSE WHO PLAN TO DONATE [N=191]

TRENDS FOR COMPARISON:

	E	arthquake/Tsunami in Japan	Earthquake in Haiti
Nov 14-17		Mar 17-20	Jan 14-17
<u>2013</u>		<u>2011</u>	<u>2010</u>
53	In person such as at church	ո 40	51
23	On the internet	25	17
11	Through the mail	10	17
6	By text message	4	6
3	By e-mail	4	3
3	Over the telephone	6	8
4	Other (VOL.)	4	1
1	Don't know/Refused (VOL.) 7	4

In January 2005, the question did not ask about making donations by email or text message and the response option on making a contribution in person did not explicitly ask "such as at church."