FOR RELEASE OCTOBER 15, 2015

# Deep Divisions in Turkey as Election Nears

But Turks Share Negative Views of Foreign Powers

BY Jacob Poushter

FOR FURTHER INFORMATION ON THIS REPORT:

Jacob Poushter, Senior Researcher Stefan Cornibert, Communications Associate

202.419.4372

www.pewresearch.org

### **About This Report**

This report examines public opinion in Turkey, including views of national conditions, issues affecting the country, President Recep Tayyip Erdogan and national institutions. It is based on 947 face-to-face interviews with adults 18 and older conducted from April 5 to May 15, 2015. For more details, see survey methodology and topline results.

This report is a collaborative effort based on the input and analysis of the following individuals:

Jacob Poushter, Senior Researcher
Richard Wike, Director, Global Attitudes Research

James Bell, Vice President, Global Strategy
Danielle Cuddington, Research Assistant
Bruce Drake, Copy Editor
Dorothy Manevich, Research Assistant
Audrey Powers, Administrative Coordinator
Katie Simmons, Associate Director, Research
Ben Wormald, Associate Digital Producer

Jill Carle, Research Associate
Claudia Deane, Vice President, Research
Michael Keegan, Information Graphics Designer
Bridget Parker, Research Assistant
Steve Schwarzer, Research Methodologist
Bruce Stokes, Director, Global Economic Attitudes
Hani Zainulbhai, Research Analyst

Find related reports online at <u>pewresearch.org/global</u>.

### **About Pew Research Center**

Pew Research Center is a nonpartisan fact tank that informs the public about the issues, attitudes and trends shaping America and the world. It does not take policy positions. It conducts public opinion polling, demographic research, media content analysis and other empirical social science research. The center studies U.S. politics and policy views; media and journalism; internet and technology; religion and public life; Hispanic trends; global attitudes and U.S. social and demographic trends. Pew Research Center is a subsidiary of The Pew Charitable Trusts, its primary funder. All of the center's reports are available at <a href="https://www.pewresearch.org">www.pewresearch.org</a>.

© Pew Research Center 2015

### Deep Divisions in Turkey as Election Nears

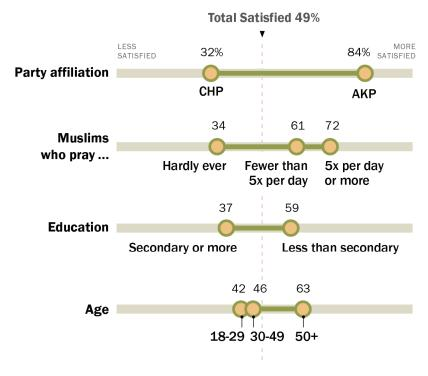
### But Turks Share Negative Views of Foreign Powers

As a result of a political deadlock stemming from the June 2015 parliamentary elections in Turkey, President Recep Tayyip Erdogan has called a snap election, set for November 1, 2015. Even before the current political stalemate, Turks were split on whether the democratic system in their country was working, and positive views of Erdogan were at their lowest point since 2012. However, a majority of Turks still prefer a democratic form of government rather than a leader with a strong hand to guide their country.

The internal divisions that are plaguing Turkey are clearly evident in a newly released Pew Research Center poll, which was conducted April to May 2015. According to the survey, the country is split evenly down the middle in terms of the way its democracy is working - 49% are satisfied, while 49% are dissatisfied. But members of President Erdogan's electoral coalition are significantly more satisfied with the current state of democracy. This includes Turks who are older, less educated, those who support his Justice and Development Party (AKP) and Muslims who pray more than 5 times per day. Younger, more educated Turks, followers of the opposition Republican People's Party (CHP) and less devout Muslims are more disillusioned.

# Turks Are Divided on the Way Democracy Is Working in Their Country

How satisfied are you with the way democracy is working in our country?



Source: Spring 2015 Global Attitudes survey. Q11.

PEW RESEARCH CENTER

In addition to their mixed views on democracy, many Turks are dissatisfied with the direction of their country. Turks name rising prices, crime and inequality as the problems they worry about most. And as far as trust in national institutions, the military is the only one that Turks say has a good influence on the country. Views of the police, national government, religious leaders and the courts are mixed, while views of the media tilt to the negative. Additionally, 52% of Turks think their children will be worse off financially in the future.

With the war in Syria and Iraq intensifying on the Turkish border, 67% of Turks say that fewer refugees should be allowed into the country. And when this survey was conducted in the spring,

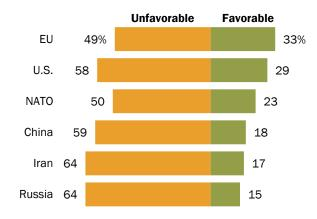
only 36% wanted to join the anti-ISIS coalition. Since then, the Turkish government has officially joined the U.S.-led campaign.

In terms of foreign relations, Turks on balance still have negative opinions of every major world power tested, including the U.S. (58% unfavorable), NATO (50%) and the European Union (49%). Still, a majority in Turkey (55%) favor joining the EU, a figure that has not changed much in the last five years. And 54% say that Turkey should be more respected around the world than it currently is.

These are among the main findings of a recent Pew Research Center survey conducted April 5 to May 15, 2015 among 947 respondents in Turkey. The survey was conducted via face-to-

### **Turks Share Dismal Views of Foreign Powers**

Views of ...



Source: Spring 2015 Global Attitudes survey. Q12a-f.

PEW RESEARCH CENTER

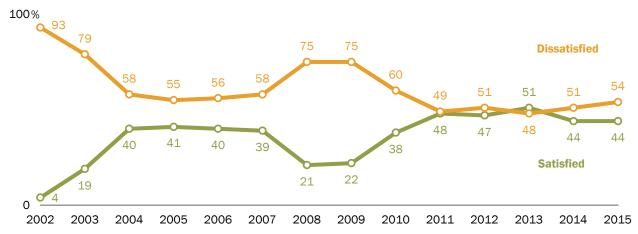
face interviews before the June parliamentary elections and ensuing political stalemate, as well as before the recent escalation in military operations on the border against both Islamic State and Kurdish PKK militants, and the suicide bombing in Ankara just this past week.

### Low Ratings for National Conditions in Turkey

Turks are generally dissatisfied with the state of their country. Just over half (54%) are dissatisfied with the way things are going in Turkey, while 44% are satisfied. Dissatisfaction has grown since 2013, when 48% were unhappy with the state of the nation. However, it is important to note that from 2002 to 2010, Turks were generally distressed about their country's direction. Only in recent years have opinions become somewhat more optimistic.

### More than Half Are Dissatisfied with Country Direction in Turkey

Are you \_\_ with the way things are going in our country today?



Source: Spring 2015 Global Attitudes survey. Q2.

PEW RESEARCH CENTER

Views about the country's direction are sharply divided along partisan lines. Almost eight-inten (79%) supporters of Erdogan's AKP are satisfied with the current direction of the country, while only 22% among the largest opposition CHP agree. Other parties which did well in the recent parliamentary election, including the Nationalist Movement Party (MHP) and People's Democratic Party (HDP), a Kurdish political party, did not have a large enough number of supporters in the sample to analyze.

There are also divisions on country direction by age, education level and devoutness. Older and more educated Turks, as well as Turkish Muslims who pray 5 times per day or more, are happier with the direction of their country than younger, less educated and less devout Turks.

# **Turkish Society Segmented on Direction of Country**

Are you \_\_ with the way things are going in our country today?

	Satisfied %	Dissatisfied %
TOTAL	44	54
18-29	39	60
30-49	44	54
50+	55	44
Less than secondary education	53	45
Secondary education or more	35	63
AKP	79	19
CHP	22	77
Muslims who pray		
Hardly ever	32	67
Fewer than 5x per day	53	47
5x per day or more	68	31

Source: Spring 2015 Global Attitudes survey. Q2.

Generally, most Turks agree that children will be worse off than their parents financially when they grow up (52%), versus the 40% who say children will be better off. And in contrast to most other countries surveyed, the young are less hopeful about their future. Only 34% of 18 to 29 yearolds in Turkey say the next generation will be in a better position financially compared with 56% of those Turks ages 50 and older.

### Inflation, Crime and Inequality Are Top Problems in Turkey

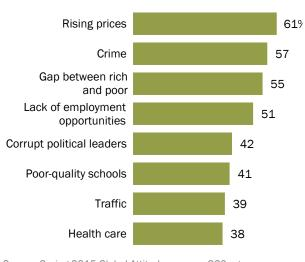
Among the issues tested, rising prices, crime and the gap between rich and poor are seen as the biggest problems in Turkey. Lack of employment opportunities (51% saying it is a very big problem) is also seen as a major issue.

There are lower levels of concern over corruption among political leaders, poorquality schools, traffic and health care. But overall, most Turks still see these issues as at least moderately big problems.

Turks with less education (less than secondary education equivalent) are more concerned about each of the 8 problems tested compared with their more educated (secondary education or more) counterparts. And generally, older Turks (50+ years-old) are more concerned about each of these issues

### **Economy and Crime Are Biggest Concerns in Turkey**

\_\_\_ is/are a very big problem in Turkey



Source: Spring 2015 Global Attitudes survey. Q60a-g, n.

**PEW RESEARCH CENTER** 

compared with the country's youth (18 to 29 year-olds).

### **Erdogan Favorability Falling**

Positive sentiment towards President Erdogan has declined significantly in the past year. Before the first round of parliamentary elections in June, only 39% of Turks had a favorable view of Erdogan. About half (51%) held a negative view of the former prime minister and de facto ruler of the country. That compares with last year when 51% of Turks had a positive view of Erdogan and in 2013 when he had 62% support.

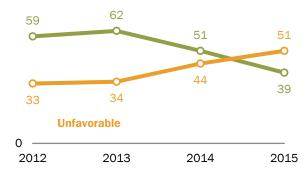
Erdogan's supporters include AKP followers (87% favorable), Turks ages 50 and older (54%), lower educated Turks (53%) and Muslim Turks who pray 5 times per day or more (71%).

### **Turks Hold Negative View of Erdogan**

Views of Erdogan

100%

### Favorable



Source: Spring 2015 Global Attitudes survey. Q116a.

**PEW RESEARCH CENTER** 

### Military Is Only National Institution with Positive Rating in Turkey

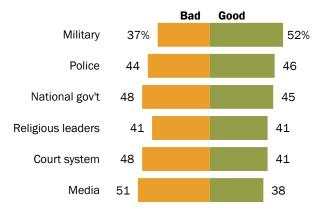
The only national institution asked about in the survey that has a positive rating from Turks is the military. About half (52%) of the public say that the military is having a good influence on the way things are going in Turkey, while 37% say it is having a bad influence.

Turks are divided on many of the other major institutions in their country. Nearly equal numbers say that the police, national government and religious leaders are either a good or bad influence. About four-in-ten (41%) say that the court system has a good effect on the nation, but 48% rate its influence as bad.

More Turks say that the media, such as television, radio, newspapers or magazines, is

### Views Lean Positive on Military, Negative on Media

What kind of influence is/are (the) \_\_\_ having on the way things are going in Turkey?



Source: Spring 2015 Global Attitudes survey. Q79a-f.

a negative influence. About half (51%) say this, while 38% believe the media is a good influence.

Older Turks, those with less education, those who associate with the AKP and Muslims who pray more often are more likely to hold positive views of every institution listed. In other words, those who are more likely to be a part of Erdogan's coalition are also more likely to say that these national institutions have a good influence on Turkey.

100%

### Most Prefer Democracy, but Divisions over How It Is Working

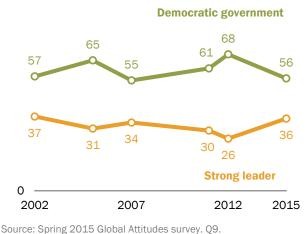
Most Turks still believe that a democratic form of government is the best way to solve their country's problems. However, a growing minority (36%) say that Turkey should rely on a leader with a strong hand to improve their lives. In 2012, only 26% said this, while 68% preferred a democratic form of government when given this choice.

Turkish Muslims who hardly ever pray are much more likely to prefer a democratic form of government (78%) compared with those who pray five times per day or more (44%).

Additionally, a solid majority (61%) of AKP sympathizers support a strong leader versus a democratic form of government (36%). CHP supporters have almost exactly the opposite opinion; 68% prefer democracy, while 27% prefer a strong leader.

# Turks Still Prefer a Democratic Form of Government over a Strong Leader

Some feel that we should rely on a democratic form of government to solve our country's problems. Others feel that we should rely on a leader with a strong hand. Which comes closer to your opinion?



Source: Spring 2015 Global Attitudes Survey. Qs

**PEW RESEARCH CENTER** 

The country is evenly divided on how the current democratic system is working in Turkey. Roughly half (49%) are satisfied with the way democracy is working, with an equal 49% saying they are dissatisfied. But almost twice as many people are *not at all* satisfied with the current state of Turkish democracy (27%) compared with the 14% who are *very* satisfied.

As with many other aspects of Turkish public opinion, there is a clear divide on this issue among different demographic groups. Older Turks, those with less education and those who support the AKP are more likely to be satisfied with the current state of democracy. Additionally, among

Turkish Muslims, 72% of those who pray five times per day or more are happy with the current state of Turkish democracy, compared to 34% among those who hardly ever pray.

# Most Turks Think They Deserve More Respect Globally

People in Turkey think that their country should garner more respect around the world than it currently does. In all, 54% of Turks say they deserve more respect compared with the 36% who think Turkey is as respected as it should be.

Supporter of Erdogan's AKP party are much more likely to say that Turkey is as respected around the world as it should be (53%) compared with followers of the opposition CHP (25%).

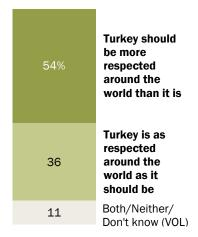
### Majority of Turks Still Want to Join EU

Despite low ratings for the EU (just one-third of Turks have a favorable view of the institution), a majority in Turkey (55%) want to become a member while only 32% oppose joining the EU. This sentiment has held relatively steady in recent years, although in 2005, more in Turkey (68%) wanted to join the European project.

Meanwhile, sentiment towards other world powers is especially negative among Turks. Only 29% have a favorable view of the U.S. and just 23% have a positive opinion of NATO. Faring even worse are China (18% favorable), Iran (17%) and Russia (15%).

### **Turks Want More Respect**

Which statement comes closer to your own views?

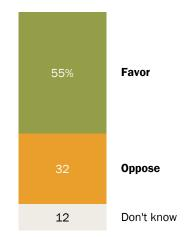


Source: Spring 2015 Global Attitudes survey. 016.

#### **PEW RESEARCH CENTER**

### **Turks Favor Joining EU**

Do you \_\_ Turkey becoming a member of the EU?



Source: Spring 2015 Global Attitudes survey. 014

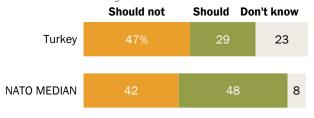
#### Turks Reluctant to Use Force to Defend NATO Allies

Turks are hesitant to live up to their Article 5 obligation to come to the aid of another NATO country if it is attacked. Nearly half (47%) say Turkey should *not* use military force to defend a NATO ally if Russia got into a serious military conflict with that country. In this regard, views in Turkey are similar to the 8 other NATO members polled, including the U.S., Canada and 6 EU nations. In those countries, a median of 42% said their country should not use military action if Russia attacks a fellow NATO member.

On the other side, only 29% of Turks say they should use force to defend their ally, with around a quarter undecided (23%). Because of

### **Turkey Hesitant to Defend NATO Allies**

If Russia got into a serious military conflict with one of its neighboring countries that is our NATO ally, do you think our country should or should not use military force to defend that country?



Note: NATO median includes U.S., Canada, France, Germany, Italy, Poland, Spain and UK.

Source: Spring 2015 Global Attitudes survey. Q52.

**PEW RESEARCH CENTER** 

the relatively high number of undecided people in Turkey on this question, the percentage saying that they *should* defend a NATO ally is much lower than the 8 country NATO median (48%).

Turks are split on whether the U.S. would come to that NATO country's aid. Four-in-ten in Turkey say that the U.S. *would* use military force to defend their NATO ally, while 34% say the U.S. *would* not and a quarter are undecided. (For more on NATO countries' views toward Russia and using military force to defend a NATO ally, see NATO Publics Blame Russia for Ukrainian Crisis, but Reluctant to Provide Military Aid, released June 10, 2015).

### Turks Overwhelmingly Agree on Fewer Refugees from Syria and Iraq

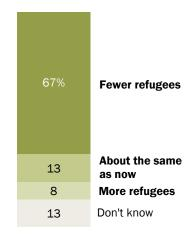
With refugees continuing to stream into Europe, Turks are insistent that fewer of them should be crossing their borders. Two-thirds say that Turkey should allow fewer refugees from Syria and Iraq into their country. Only 8% are willing to accept more refugees, while 13% would like to keep the flow about the same as it is now.

Among Muslims, those who are less devout are much more likely to want fewer refugees into the country (82%) compared with the most devout Turkish Muslims (59%). Still, all segments of Turkish society say that Turkey should allow fewer refugees into their southern borders.

Meanwhile, in the fight against ISIS, only 36% of Turks <u>wanted</u> to join the anti-Islamic State international coalition led by the U.S. when this survey was fielded. More (44%) thought they should not join the coalition, although many (20%) did not offer an opinion. However, at the time, 48% supported the U.S. military actions against ISIS in Syria and Iraq, with only 30% opposed.

# Turks Want Fewer Refugees from Syria/Iraq

Should we allow \_\_ from Syria and Iraq into our country?



Source: Spring 2015 Global Attitudes survey, 0118.

### Methodology

### About the Pew Research Center's Spring 2015 Global Attitudes Survey

Results for the survey are based on face-to-face interviews conducted under the direction of Princeton Survey Research Associates International. The results are based on national samples, unless otherwise noted. More details about our international survey methodology and country-specific sample designs are available on our <a href="website">website</a>.

For more detailed information on survey methods for this report, see here: <a href="http://www.pewglobal.org/international-survey-methodology/?country\_select=Turkey">http://www.pewglobal.org/international-survey-methodology/?country\_select=Turkey</a>

For more general information on international survey research, see here: <a href="http://www.pewresearch.org/methodology/international-survey-research/">http://www.pewresearch.org/methodology/international-survey-research/</a>

### **Topline Results**

### Pew Research Center Spring 2015 survey October 15, 2015 Release

#### Methodological notes:

- Survey results are based on national samples. For further details on sample designs, see Methodology section and our <u>international survey methods database</u>.
- Due to rounding, percentages may not total 100%. The topline "total" columns show 100%, because they are based on unrounded numbers.
- Since 2007, the Pew Research Center has used an automated process to generate toplines for its Global Attitudes surveys. As a result, numbers may differ slightly from those published prior to 2007.
- Not all questions included in the Spring 2015 survey are presented in this topline. Omitted questions have either been previously released or will be released in future reports.

		Q2. Overall, are	you satisfied or are going in our		the way things
		Satisfied	Dissatisfied	DK/Refused	Total
Turkey	Spring, 2015	44	54	2	100
	Spring, 2014	44	51	5	100
	Spring, 2013	51	48	2	100
	Spring, 2012	47	51	2	100
	Spring, 2011	48	49	3	100
	Spring, 2010	38	60	2	100
	Spring, 2009	22	75	3	100
	Spring, 2008	21	75	4	100
	Spring, 2007	39	58	3	100
	Spring, 2006	40	56	4	100
	Spring, 2005	41	55	4	100
	Spring, 2004	40	58	2	100
	May, 2003	19	79	2	100
	March, 2003	18	81	2	100
	Summer, 2002	4	93	2	100

		Q6. When children today in (survey country) grow up, do you think they will be better off or worse off financially than their parents?							
	Better off Worse off Same (VOL) DK/Refused Total								
Turkey	Spring, 2015	40	52	1	8	100			
	Spring, 2014	35	41	17	7	100			
	Spring, 2013	39	43	8	9	100			

		government to s should rely on a	el that we should solve our country leader with a str ms. Which comes	's problems. Other	ers feel that we e our country's	
Democratic form of government Strong leader DK/Refused Total						
Turkey	Spring, 2015	56	36	8	100	
	Spring, 2012	68	26	6	100	
	Spring, 2011	61	30	8	100	
	Spring, 2007	55	34	11	100	
	Spring, 2005	65	31	4	100	
	Summer, 2002	57	37	6	100	

		Q11. How sati	Q11. How satisfied are you with the way democracy is working in our country — very satisfied, somewhat satisfied, not too satisfied or not at all satisfied?						
		Very satisfied	Somewhat satisfied	Not too satisfied	Not at all satisfied	DK/Refused	Total		
Turkey	Spring, 2015	14							

		Q12a. Please te	ell me if you have very unfav		somewhat favor		unfavorable or
		Very favorable	Somewhat favorable	Somewhat unfavorable	Very unfavorable	DK/Refused	Total
Turkey	Spring, 2015	7	22	26	32	12	100
	Spring, 2014	4	15	14	59	8	100
	Spring, 2013	4	17	18	52	9	100
	Spring, 2012	4	11	12	60	14	100
	Spring, 2011	2	8	15	62	13	100
	Spring, 2010	2	15	15	59	9	100
	Spring, 2009	2	12	12	57	16	100
	Spring, 2008	4	8	7	70	11	100
	Spring, 2007	2	7	8	75	8	100
	Spring, 2006	2	10	9	67	12	100
	Spring, 2005	4	19	13	54	10	100
	Spring, 2004	6	24	18	45	7	100
	May, 2003	2	13	15	68	3	100
	March, 2003	3	9	17	67	5	100
	Summer, 2002	6	24	13	41	16	100

		Q12b. Please to	Q12b. Please tell me if you have a very favorable, somewhat favorable, somewhat unfavorable or very unfavorable opinion of? b. China						
		Very favorable	Somewhat favorable	Somewhat unfavorable	Very unfavorable	DK/Refused	Total		
Turkey	Spring, 2015	4	14	25	34	23	100		
	Spring, 2014	4	17	15	53	11	100		
	Spring, 2013	6	21	18	37	18	100		
	Spring, 2012	5	17	14	45	19	100		
	Spring, 2011	2	16	22	44	17	100		
	Spring, 2010	3	17	16	45	19	100		
	Spring, 2009	3	13	12	45	27	100		
	Spring, 2008	6	18	11	39	26	100		
	Spring, 2007	4	21	17	36	22	100		
	Spring, 2006	7	26	12	32	24	100		
	Spring, 2005	9	31	15	24	22	100		

		Q12c. Please te	Q12c. Please tell me if you have a very favorable, somewhat favorable, somewhat unfavorable or very unfavorable opinion of? c. Iran						
		Very favorable	Somewhat favorable	Somewhat unfavorable	Very unfavorable	DK/Refused	Total		
Turkey	Spring, 2015	3	14	25	39	20	100		
	Spring, 2014	4	10	16	59	11	100		
	Spring, 2013	3	16	24	44	12	100		
	Spring, 2012	8	18	16	39	19	100		
	Spring, 2011	6	18	25	37	15	100		
	Spring, 2010	5	21	15	43	16	100		
	Spring, 2009	4	15	12	46	23	100		
	Spring, 2008	6	18	11	45	20	100		
	Spring, 2007	5	23	18	38	16	100		
	Spring, 2006	18	35	15	20	12	100		
	Summer, 2002	5	17	17	44	17	100		

		Q12d. Please to	212d. Please tell me if you have a very favorable, somewhat favorable, somewhat unfavorable or very unfavorable opinion of? d. Russia						
		Very Somewhat Somewhat Very favorable favorable unfavorable unfavorable DK/Refused							
Turkey	Spring, 2015	2	13	28	36	20	100		
	Spring, 2014	3	13	16	57	11	100		
	Spring, 2013	1	18	23	43	15	100		
	Spring, 2012	3	13	15	48	20	100		
	Spring, 2011	3	15	23	44	16	100		
	Spring, 2010	1	15	17	48	18	100		
	Spring, 2009	2	11	14	49	24	100		
	Spring, 2007	1	16	16	48	18	100		

		Q12e. Please te	Q12e. Please tell me if you have a very favorable, somewhat favorable, somewhat unfavorable or very unfavorable opinion of? e. European Union						
		Very favorable	Somewhat favorable	Somewhat unfavorable	Very unfavorable	DK/Refused	Total		
Turkey	Spring, 2015	8	25	21	28	18	100		
	Spring, 2014	9	16	13	53	9	100		
	Spring, 2013	4	22	23	37	15	100		
	Spring, 2012	5	16	14	46	19	100		
	Spring, 2011	5	18	19	45	14	100		
	Spring, 2010	4	24	12	45	14	100		
	Spring, 2009	4	18	9	50	20	100		
	Spring, 2007	5	22	14	44	15	100		
	Spring, 2004	22	36	15	20	7	100		

				, somewhat favorable, somewhat unfavorable or , that is, North Atlantic Treaty Organization			
		Very favorable	Somewhat favorable	Somewhat unfavorable	Very unfavorable	DK/Refused	Total
Turkey	Spring, 2015	5	18	21	29	26	100
	Spring, 2014	5	14	17	53	11	100
	Spring, 2013	5	20	21	32	22	100
	Spring, 2012	3	12	16	43	26	100
	Spring, 2011	2	16	21	43	17	100

Q14. How do you feel about our country becoming a member of the EU? Do you stream favor, oppose or strongly oppose our country becoming a member of the E							
		Strongly favor	Favor	Oppose	Strongly oppose	DK/Refused	Total
Turkey	Spring, 2015	15	40	23	9	12	100
	Spring, 2014	24	29	13	24	10	100
	Spring, 2011	23	29	26	16	6	100
	Spring, 2010	16	38	18	22	7	100
	Spring, 2005	31	37	12	15	5	100

		right? (Surve	y country) is as r	eser to your own vespected around more respected a	the world as it sh	nould be OR	
		(Survey country) should be more respected around the world than it is?  Survey country) should be country) is as respected around the around the world as it should be is  (VOL)  Survey country is?  Survey country) should be respected be more respected around the world than it is?  Survey country) should be more respected around the world than it is?					
Turkey	Spring, 2015	36	54	4	7	100	

		Q36. Do you support or oppose (survey country) being part of the international coalition to fight ISIS in Iraq and Syria?							
		Support Oppose DK/Refused Total							
Turkey	Spring, 2015	36	36 44 20 100						

		Q52. If Russia got into a serious military conflict with one of its neighboring countries that is our NATO ally, do you think (survey country) should or should not use military force to defend that country?					
		Yes, should No, should use military not use force military force DK/Refused Total					
Turkey	Spring, 2015	29	47	23	100		

		•	Q53. And do you think the United States would or would not use military force to defend that country?						
		Would use military force	Would not use military force	DK/Refused	Total				
Turkey	Spring, 2015	40	34	25	100				

Q60a. As I read each one, please tell me if you think it is a very big problem, a moderately problem, a small problem or not a problem at all. a. crime							
		Very big problem	Moderately big problem	Small problem	Not a problem at all	DK/Refused	Total
Turkey	Spring, 2015	57	19	13	8	3	100
	Spring, 2014	68	19	6	5	1	100
	Spring, 2007	64	28	6	1	2	100
	Summer, 2002	69	19	7	3	2	100

		Q60b. As I read each one, please tell me if you think it is a very big problem, a moderately big problem, a small problem or not a problem at all. b. corrupt political leaders							
		Very big problem	Moderately big problem	Small problem	Not a problem at all	DK/Refused	Total		
Turkey	Spring, 2015	42	25	14	9	10	100		
	Spring, 2014	62	25	6	4	2	100		
	Spring, 2007	37	39	12	4	7	100		
	Summer, 2002	79	12	4	2	3	100		

Q60c. As I read each one, please tell me if you think it is a very big problem, a moderately big problem, a small problem or not a problem at all. c. poor quality schools							
		Very big problem	Moderately big problem	Small problem	Not a problem at all	DK/Refused	Total
Turkey	Spring, 2015	41	25	19	8	6	100
	Spring, 2014	53	26	11	8	2	100
	Spring, 2007	43	39	12	2	4	100
	Summer, 2002	70	18	6	2	5	100

In 2002, question asked about 'poor quality public schools.'

		Q60d. As I read each one, please tell me if you think it is a very big problem, a moderately big problem, a small problem or not a problem at all. d. health care							
Very big Moderately Not a problem problem big problem Small problem at all DK/Refused Total						Total			
Turkey	Spring, 2015	38	26	18	11	7	100		
	Spring, 2014	50	22	10	16	2	100		

	Q60e. As I read each one, please tell me if you think it is a very big problem, a moderately big problem, a small problem or not a problem at all. e. traffic							
Very big Moderately Not a problem problem big problem Small problem at all DK/Refused Total						Total		
Turkey	Spring, 2015	39	29	15	11	6	100	
	Spring, 2014	50	23	12	12	2	100	

		Q60f. As I read each one, please tell me if you think it is a very big problem, a moderately big problem, a small problem or not a problem at all. f. the gap between rich and poor							
		Very big problem	Moderately big problem	Small problem	Not a problem at all	DK/Refused	Total		
Turkey	Spring, 2015	55	23	10	5	8	100		
	Spring, 2014	74	17	5	2	1	100		
	Spring, 2013	68	20	7	2	3	100		

Q60g. As I read each one, please tell me if you think it is a very big problem, a mode problem, a small problem or not a problem at all. g. a lack of employment opportu							
		Very big problem	Moderately big problem	Small problem	Not a problem at all	DK/Refused	Total
Turkey	Spring, 2015	51	26	12	5	7	100
	Spring, 2014	70	19	5	4	2	100
	Spring 2013	73	18	3	3	2	100

		Q60n. As I read each one, please tell me if you think it is a very big problem, a moderately big problem, a small problem or not a problem at all. n. rising prices							
		Very big problem	Moderately big problem	Small problem	Not a problem at all	DK/Refused	Total		
Turkey	Spring, 2015	61	18	8	6	7	100		
	Spring, 2014	74	18	4	2	1	100		
	Spring, 2013	72	19	4	3	2	100		

		Q79a. What kind of influence the group is having on the way things are going in (survey country).  Is the influence of very good, somewhat good, somewhat bad or very bad in (survey country)? a. our national government						
		Very good	Somewhat good	Somewhat bad	Very bad	DK/Refused	Total	
Turkey	Spring, 2015	20	25	19	29	7	100	
	Spring, 2014	28	23	16	28	4	100	
	Spring, 2010	13	38	19	26	3	100	
	Spring, 2007	24	37	13	22	3	100	
	Summer, 2002	2	5	11	81	1	100	

		Q79b. What kind of influence the group is having on the way things are going in (survey country).  Is the influence of very good, somewhat good, somewhat bad or very bad in (survey country)? b. the military						
		Very good	Somewhat good	Somewhat bad	Very bad	DK/Refused	Total	
Turkey	Spring, 2015	22	30	18	19	10	100	
	Spring, 2014	28	27	13	28	4	100	
	Spring, 2010	30	42	13	9	6	100	
	Spring, 2007	57	28	5	5	5	100	
	Summer, 2002	43	36	7	8	5	100	

			ence of very	group is having o good, somewhat edia - television,	good, somewhat	bad or very bad	
		Very good	Somewhat good	Somewhat bad	Very bad	DK/Refused	Total
Turkey	Spring, 2015	14	24	27	24	11	100
	Spring, 2014	13	19	26	39	4	100
	Spring, 2010	5	25	29	34	7	100
	Spring, 2007	6	20	30	38	6	100
	Summer, 2002	15	32	18	31	4	100

		Q79d. Please tell me what kind of influence the group is having on the way things are going in (survey country). Is the influence of very good, somewhat good, somewhat bad or very bad in (survey country)? d. religious leaders						
		Very good	Somewhat good	Somewhat bad	Very bad	DK/Refused	Total	
Turkey	Spring, 2015	19	22	18	23	18	100	
	Spring, 2014	15	22	21	37	6	100	
	Spring, 2010	8	33	16	25	19	100	
	Spring, 2007	18	43	15	14	10	100	
	Summer, 2002	7	25	22	32	15	100	

Q79e. Please tell me what kind of influence the group is having on the way things are goir (survey country). Is the influence of very good, somewhat good, somewhat bad or ver in (survey country)? e. court system							
		Very good	Somewhat good	Somewhat bad	Very bad	DK/Refused	Total
Turkey	Spring, 2015	18	23	23	25	11	100
	Spring, 2014	14	23	22	36	5	100

	O79f. Please tell me what kind of influence the group is having on the way things are going in (survey country). Is the influence of very good, somewhat good, somewhat bad or very be in (survey country)? f. the police						
		Very good	Somewhat good	Somewhat bad	Very bad	DK/Refused	Total
Turkey	Spring, 2015	16	30	18	26	10	100
	Spring, 2014	27	28	15	27	4	100
	Spring, 2010	21	47	13	14	5	100

Q116a. Please tell me if you have a very favorable, somewhat favorable, somewhat unfavora very unfavorable opinion of? a. Tayyip Erdogan							unfavorable or
		Very favorable	Somewhat favorable	Somewhat unfavorable	Very unfavorable	DK/Refused	Total
Turkey	Spring, 2015	23	16	18	33	10	100
	Spring, 2014	32	19	12	32	5	100
	Spring, 2013	38	24	18	16	4	100
	Spring, 2012	40	19	15	18	7	100

		Q118. In your opinion, should we allow more refugees from Syria and Iraq into our country, fewer refugees or about the same as we do now?							
		More refugees	Fewer refugees	About the same as now	DK/Refused	Total			
Turkey	Spring, 2015	8	67	13	13	100			