Pew Research Center **\*** 

FOR RELEASE MARCH 25, 2019

# A Sampling of Public Opinion in India

Optimism persists, but concerns about terrorism and Pakistan loom large

BY Kat Devlin

#### FOR MEDIA OR OTHER INQUIRIES:

Kat Devlin, Research Associate Stefan Cornibert, Communications Manager

202.419.4372 www.pewresearch.org

#### **RECOMMENDED CITATION**

Pew Research Center, March, 2019, "A Sampling of Public Opinion in India"

## **About Pew Research Center**

Pew Research Center is a nonpartisan fact tank that informs the public about the issues, attitudes and trends shaping America and the world. It does not take policy positions. The Center conducts public opinion polling, demographic research, content analysis and other data-driven social science research. It studies U.S. politics and policy; journalism and media; internet, science and technology; religion and public life; Hispanic trends; global attitudes and trends; and U.S. social and demographic trends. All of the Center's reports are available at <u>www.pewresearch.org</u>. Pew Research Center is a subsidiary of The Pew Charitable Trusts, its primary funder.

© Pew Research Center 2019

## A Sampling of Public Opinion in India

Optimism persists, but concerns about terrorism and Pakistan loom large

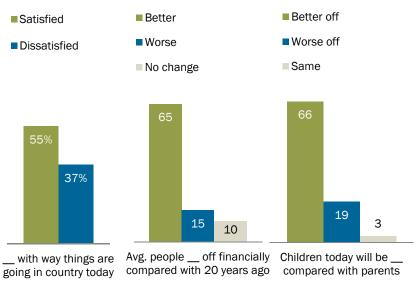
Polls are about to open to as many as 900 million people <u>in the world's largest democracy</u>. The elections follow a year in which most Indian adults showed dissatisfaction with the nation's progress on issues including unemployment, inflation and the efficacy of elections. Even prior to the <u>Pulwama attack</u> in Indian-administered Kashmir, majorities of Indians voiced concern about terrorism and the threat posed to their country by Pakistan. But despite these worries, most Indian adults are satisfied with the direction of their country and the economic prospects of the next generation, according to a Pew Research Center survey conducted among 2,521 respondents in India from May 23 to July 23, 2018.

Here are 12 takeaways about public opinion in India that provide context about the public's views leading up to the national elections.

 Indian adults certainly recognize that their personal economic well-being has benefited greatly from strong national economic performance: Indian economic growth has <u>averaged 7.3% per</u> <u>year since 2014</u>. Roughly two-thirds (65%) say the financial situation of average people in India is better today than it was 20 years ago. Only 15% say things are worse.

But there are signs of public unease. About two-thirds of Indians (66%) believe that today's children will be better off than their parents. But that

## Most Indians are satisfied with direction of country and economic gains, optimistic for today's children



Note: Don't know responses not shown.

Source: Spring 2018 Global Attitudes Survey conducted among Indian adults from May 23-July 23, 2018. Q1, Q3 & Q6.

optimism is down 10 percentage points since 2017.

Similarly, a majority of Indians (55%) are happy with the way things are going in their nation today. But that is down 15 points from 70% in 2017 and marks a return to the level of public satisfaction in 2015, the first full year of Narendra Modi's government. Still, Indians' mood

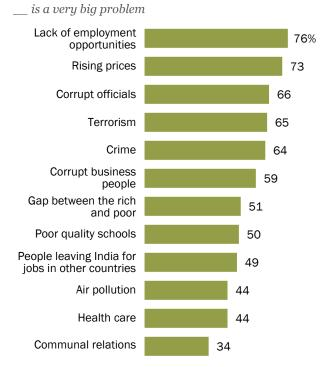
remains much higher than in the last two years of the previous government of Manmohan Singh.

2. Lack of employment opportunities is seen by the public as India's biggest challenge, with 76% of adults saying it is a *very* big problem – little changed over the past year. In 2018, despite an estimated 3.5% formal unemployment rate, 18.6 million Indians were jobless and another 393.7 million work in poor-quality jobs vulnerable to displacement, according to estimates by the International Labor Office.

Other aspects of the economy are also at the top of the public's concerns. More than seven-inten (73%) believe rising prices are a *very* big problem.

About two-thirds of the public says corrupt officials (66%), terrorism (65%) and crime (64%) are *very* big problems. In each case, such concern is down significantly from 2017 – by 20

# Unemployment and inflation biggest concerns for Indians



Source: Spring 2018 Global Attitudes Survey conducted among Indian adults from May 23-July 23, 2018. Q51, Q67a,b,d,f,g,i-n.

percentage points in the case of crime, 11 points for terrorism and 8 points regarding officials' corruption.

Indians with at least a secondary education are significantly more worried about corrupt officials than the less educated. Notably, there is little partian difference in views of these problems.

On one very personal aspect of crime, more than half (54%) of Indians say the statement "most people live in areas where it is dangerous to walk around at night" describes India very or somewhat well.

PEW RESEARCH CENTER

Roughly half of the public believes the gap between the rich and the poor is a *very* big problem (51%) and a similar share complains about poor-quality schools (50%). But while the latter sentiment has not changed since 2017, concern about inequality is down 10 points. More than four-in-ten are *very* concerned about air pollution and health care (both 44%), but these views are also down 10 points.

Notably, incidents of communal violence are higher than they were in 2014, according to Indian <u>Ministry of Home Affairs data</u>, but only about a third of Indians (34%) see this as a *very* big problem facing the country.

3. When asked whether various challenges facing India have gotten better or worse in the past five years, a time frame that largely encompasses the term of the current Modi government, few Indians voice a positive judgment. Just one-in-five (21%) say job opportunities have gotten better, while 67% think things have gotten worse (including 47% who say much worse). A similar share believes prices of goods and services (19%), corruption (21%) and terrorism (21%) have gotten better.

Meanwhile, 65% say prices have gotten worse, 65% are of the opinion that corruption has worsened (including again 47% who say it is much worse) and 59% think terrorism is worse.

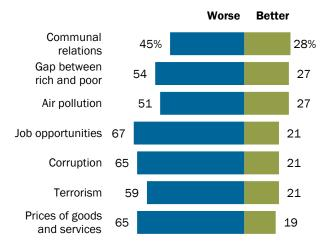
(This survey was conducted roughly nine months prior to the Pulwama attack, later claimed by Pakistan-based terrorist group Jaish-e-Mohammad.) Roughly one-infour think the gap between the

rich and the poor has narrowed (27%) and that air quality has gotten better (27%). In both cases, more than half the public thinks these things have gotten worse. And just 28% say communal relations have improved, while 45% say they have gotten worse.

As the Lok Sabha election nears, there is a decidedly partisan take on the direction of the country and the

### Most Indians see little progress on key issues over past five years

Over the past five years, \_\_\_\_ in India has gotten ...

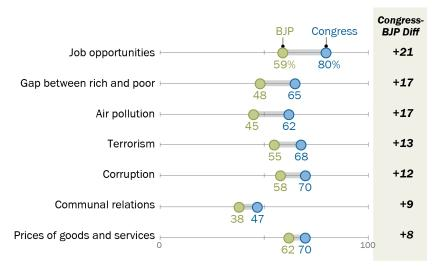


Note: Don't know and no change responses not shown. Source: Spring 2018 Global Attitudes Survey conducted among Indian adults from May 23-July 23, 2018. Q72a-g.

PEW RESEARCH CENTER

#### Congress supporters more likely to see issues getting worse

Over the past five years \_\_\_\_ in India has gotten worse



Source: Spring 2018 Global Attitudes Survey conducted among Indian adults from May 23-July 23, 2018. Q72a-g.

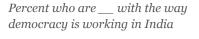
challenges facing India. Members of the opposition Indian National Congress party (Congress) are 21 percentage points more likely than backers of Prime Minister Narendra Modi's Bharatiya Janata Party (BJP) to say that job opportunities have worsened and 17 points more likely to say the same about air pollution. Congress adherents are more likely than BJP supporters to believe

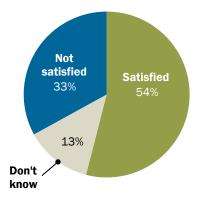
inequality has gotten worse (by 17 points), that corruption has worsened (12 points) and that terrorism and communal violence has become more of a problem.

# 4. As Indians head into election season, more than half(54%) are satisfied with the way democracy is working

**in their country**. However, satisfaction has declined 25 percentage points from 2017, when 79% voiced approval. Men are more likely than women to give Indian democracy a thumbsup, though one-in-five women decline to offer an opinion. Indians with a secondary education are more likely than those with less than a secondary education to be satisfied with their democracy, though one-in-six (17%) less-educated Indians offer no opinion. Such satisfaction is a partisan affair: 75% of BJP supporters, but only 42% of Congress adherents, are satisfied with how Indian democracy functions.

### Most Indians satisfied with way democracy is working





Source: Spring 2018 Global Attitudes Survey conducted among Indian adults from May 23-July 23, 2018. Q4.

**5.** In April and May 2019, Indians will go to the polls to elect a new Lok Sabha, the 545-seat lower house of the Indian Parliament. Roughly <u>900 million</u> people are eligible to vote. When it comes to specific aspects of their democracy, Indians voice strong frustrations about elections and elected officials.

Nearly two-thirds (64%) say most politicians are corrupt (including 43% who very intensely hold this view). Notably, nearly seven-in ten (69%) of both BJP supporters and Congress backers share the view that elected leaders are corrupt.

Another 58% voice the opinion that no matter who wins an

# election, things do not change very much. This includes a majority of both BJP and Congress adherents.

PEW RESEARCH CENTER

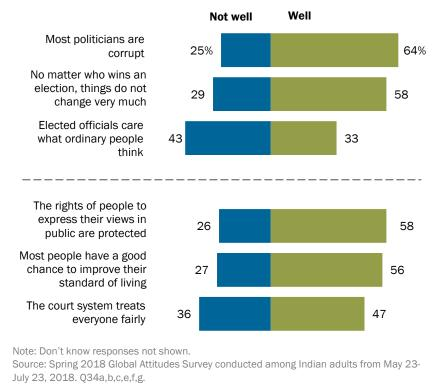
And only 33% of Indian adults believe elected officials care what ordinary people think. Men are more likely than women to believe that officials don't care, but almost a third of women (32%) decline to voice an opinion.

At the same time, the public thinks that the Indian state allows democratic values to flourish.

By more than two-to-one (58% to 26%), Indians say their rights to express their own views are protected very or somewhat well. Those with more education are more likely than those with less education to say freedom of speech is protected, although, again, a significant share of the less educated (22%) voice no opinion.

# Indians say politicians are corrupt but that Indian democracy allows freedom of speech

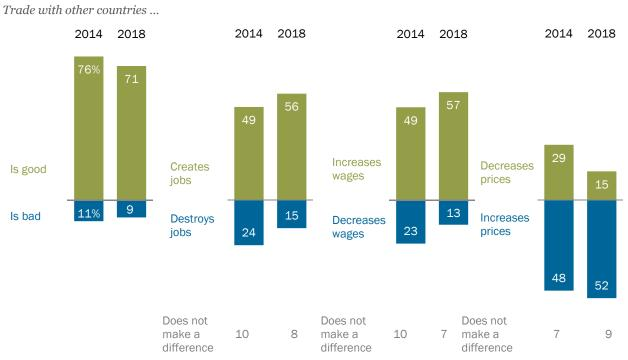
The statement \_\_\_\_ describes India ...



A similar proportion (56% to 27%) says most people have a good chance to improve their standard of living in India. People living in urban areas are more likely than those in rural parts of India to believe in such opportunities. BJP supporters (66%) are more likely than Congress adherents (53%) to say Indian democracy delivers economic opportunity.

A plurality (47%) believes the court system treats everyone fairly, a perception held especially among young people.

**6. Indians (71%) overwhelmingly believe trade is good for their nation.** Support for trade, in principle, is roughly comparable to that in Japan (72%) and the United States (74%), but lower than that in the European Union (85%), according to a recent <u>international survey</u> by Pew Research Center. And the share of Indian adults who say growing trade and business ties between India and other countries is *very* good has nearly doubled, from 25% in 2014 to 49% in 2018.



#### Indians think trade is good for their country, creates jobs and raises wages

Note: Don't know responses not shown.

Source: Spring 2018 Global Attitudes Survey conducted among Indian adults from May 23-July 23, 2018. Q25-Q28.

The rise in intense Indian support for trade reflects a widely shared perception that international commerce benefits individuals. Contrary to public opinion in the U.S., Europe and Japan, a majority of Indians believe trade with other countries leads to an increase in wages (57%) and creates jobs (56%). And such sentiment is up slightly from 2014. Few Indian adults believe trade kills jobs (15%) or undermines wages (13%). At the same time, roughly half of Indians (52%) say trade increases prices, a sentiment that is widely shared in other emerging markets yet is contrary to economic theory that international commerce should lead to falling prices.

Educational attainment plays a role in Indian views of trade. Of those who offer an opinion, adults with at least a secondary education are far more likely than those with less education (86% vs.

PEW RESEARCH CENTER

63%) to say that trade is good for India. They are also more likely to believe that trade creates jobs (72% vs. 49%) and boosts wages (71% vs. 50%), but also to think that trade leads to higher prices (65% vs. 46%). Less-educated Indians are roughly three times as likely as more educated Indians to voice no opinion about the impact of trade, highlighting the significance of education in shaping public views of globalization.

For those who provided a response, there is also a generational difference in public opinion about the impact of globalization. Young Indians, those ages 18 to 29, are more likely (59%) than older Indians, those ages 50 and older (50%), to believe that trade generates new employment. And young Indians (55%) are more likely than their elders (45%) to say trade raises prices. Older Indians are, however, more likely than their younger compatriots to have no view, or less willing to share that view, on the personal impacts of trade.

BJP supporters are more likely than Congress backers to think trade creates jobs and raises wages, but they are also more likely to believe that trade raises prices.

7. With more than 1.35 billion people, India is home to the world's second-largest population and nearly a fifth of the total world populace. India also happens to be the <u>top source of international migrants</u> – one-in-twenty migrants worldwide in 2015 were born in India. In 2017 more than <u>16 million Indians</u> were living abroad, with high concentrations in the United Arab Emirates, the United States, Saudi Arabia and Pakistan. Still, this constitutes only about 1% of India's birth population, putting the nation well under the 3% average emigration rate for other countries around the world.

## When asked if people leaving for jobs in other countries posed a problem for India, more than six-inten (64%) said this type of emigration was a problem,

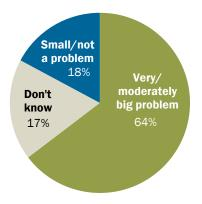
including nearly half (49%) saying it is a *very* big problem. Although outmigration itself may not be viewed favorably, in 2016 Indian migrants abroad collectively sent nearly <u>\$63 billion</u> worth of remittances back to family and friends living in India, or roughly 3% of total gross domestic product.

At the same time, Indians show little enthusiasm for expanding immigration into their country. Roughly three-in-ten Indians (29%) say their government should allow fewer immigrants, with an additional 16% volunteering that there should be no immigration at all.

Just 13% think more immigration into India should be encouraged, and 11% think immigration levels should stay about the same as they are now. In 2017, just over 5 million people (or less than 1% of the population) living in India were born in other countries, with most of them coming from neighboring Bangladesh, Pakistan and Nepal.

# Indians see emigration as a big problem

People leaving our country for jobs in other countries is a ...

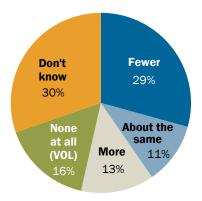


Source: Spring 2018 Global Attitudes Survey conducted among Indian adults from May 23-July 23, 2018. Q51.

PEW RESEARCH CENTER

# Little appetite for allowing more immigrants into India

India should allow \_\_\_\_\_ immigrants



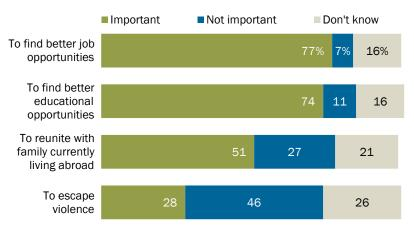
Source: Spring 2018 Global Attitudes Survey conducted among Indian adults from May 23-July 23, 2018. Q52.

8. When thinking about why people move abroad, Indians say it is to advance careers and pursue educational opportunities. Roughly three-quarters think finding better jobs and furthering education are important reasons why people in India move to other countries. Roughly half see

uniting with family living in another country as an important reason why Indians relocate abroad, while only about a quarter think Indians move to escape violence.

## Most Indians see career, education opportunities as important reasons to move abroad

\_\_\_ is an important/not important reason why people in India move to other countries



Source: Spring 2018 Global Attitudes Survey conducted among Indian adults from May 23-July 23, 2018. Q58a-d.

PEW RESEARCH CENTER

More than eight-in-ten Indians

with higher incomes and educational attainment cite the pursuit of better career and education opportunities as reasons people move to other countries, while fewer cite fleeing violence or joining family abroad. Indians in both urban and rural areas also see following better prospects for learning and working abroad as important reasons people in India emigrate.

### 9. Most Indians see Pakistan, their neighbor to the

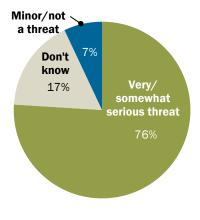
**west, as a threat.** When asked how serious of a danger Pakistan poses for India, about three-quarters in India (76%) say Pakistan is a threat, including 63% who say it is a *very* serious threat. Only 7% of Indians do not see Pakistan as a danger for their country. (This survey was conducted roughly nine months prior to the Pulwama attack, later <u>claimed by</u> <u>Pakistan-based terrorist group Jaish-e-Mohammad</u>, and retaliatory Indian air strikes in Pakistani territory.)

Indians from many walks of life share in this sentiment. Those in rural areas and urban centers, supporters of the prime minister's BJP and supporters of the opposition Congress party, as well as Indians across age groups, all agree that Pakistan threatens their nation.

Indians who express confidence in Narendra Modi are more likely (70%) to see Pakistan as a threat than are those with less confidence in the prime minister, although even among this latter group about half view Pakistan as a danger (51%).

## Prior to Pulwama attack, there was great concern over Pakistan

*How serious of a threat is Pakistan to our country?* 



Source: Spring 2018 Global Attitudes Survey conducted among Indian adults from May 23-July 23, 2018. Q76b.

PEW RESEARCH CENTER

One source of historical tensions between these two nations lies <u>in Kashmir</u>, a region in the Indian subcontinent whose possession has been disputed since the Partition of India – the creation of the modern Indian and Pakistani states – in 1947.

A majority of Indians (55%) see the situation in Kashmir as a *very* big problem. When asked how this issue has changed over the past five years, more than half (53%) say circumstances in Kashmir have gotten worse. Only 18% think things have gotten better, and just 6% believe conditions are the same.

When asked about the government's strategy in dealing with the situation in the Indian state of Jammu and Kashmir, a majority believes the Indian government should use more military force than they are currently using. Equal, though small, shares think the military should use either less or about the same amount of force (both 7%).

# Even before Pulwama attack, Indians said conditions in Kashmir were worsening, more force needed

Over the last five years the situation in Kashmir has gotten ...

| Worse | Better | No<br>chan | Don'<br>ge knov |  |
|-------|--------|------------|-----------------|--|
| 53%   | 18     | 6          | 24              |  |

In dealing with the situation in Jammu and Kashmir, the Indian government should use \_\_\_ military force than it is using now

| <br>More | Le  | Less |   | About<br>the<br>Less same |   | e | Don't<br>know |
|----------|-----|------|---|---------------------------|---|---|---------------|
|          | 58% | 7    | 7 | 2                         | 7 |   |               |

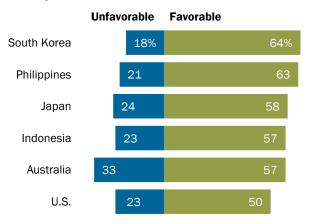
Source: Spring 2018 Global Attitudes Survey conducted among Indian adults from May 23-July 23, 2018. Q72h & Q73.

**10.** Throughout Prime Minister Narendra Modi's term in office, international perceptions of India have been mostly positive. **Majorities in all five Asia-Pacific countries surveyed have a favorable view of India**, with such positive judgement ranging from 64% in South Korea to 57% in Indonesia and Australia. Half the American public also shares this upbeat opinion of the world's largest democracy.

Compared with 2014, the year Modi first came to office as prime minister, views of India abroad have largely remained stable. Favorable views have increased by a negligible 5 percentage points in South Korea, while they have decreased by the same amount in Japan, Indonesia and the U.S. The Philippines holds more positive views today than four years ago,

# India seen positively around Asia-Pacific and the U.S.

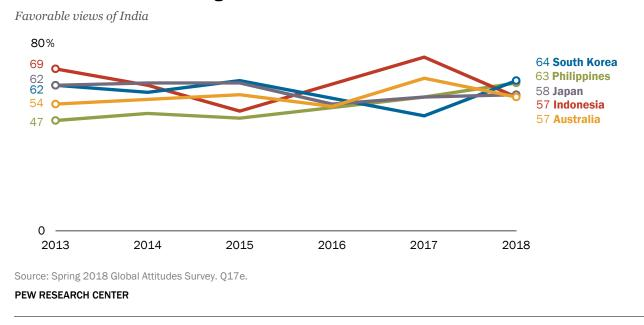
Views of India



Note: Don't know responses not shown. Source: Spring 2018 Global Attitudes Survey. Q17e.

#### PEW RESEARCH CENTER

with a 13-point increase in Indian favorability over that time.



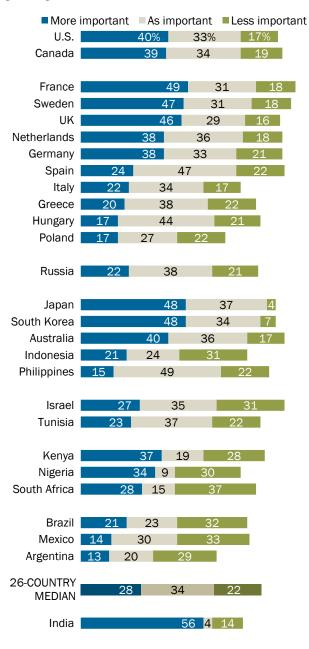
#### Most in the Asia-Pacific region have favorable views of India

11. There is a notable gap between how Indians see their country's global stature and how others around the world see it. While 56% of Indians believe their country is playing a bigger role in world affairs than a decade ago, a median of just 28% across 26 nations polled agree. Pluralities in six countries believe India's role has grown over the past 10 years, with notable shares saying India's stature has increased in advanced economies, including France (49%), Japan (48%), South Korea (48%), Sweden (47%) and the UK (46%).

Fewer (a median of 22%) think India's global role has diminished in the past decade. In particular, South Africans (37%) and Brazilians (32%) see India as a less important global power. The most common view across the nations surveyed (a median of 34%) is that India's role is about the same as it was 10 years ago.

#### Globally, India's role seen as constant

India plays a \_\_\_\_ role in the world today compared to 10 years ago



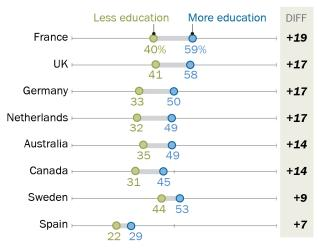
Note: Don't know responses not shown. Source: Spring 2018 Global Attitudes Survey. Q32c.

In many European countries, people with higher levels of education and income are more likely to think India plays a larger role today than it did 10 years ago. For example, roughly six-in-ten in France (59%) and the UK (58%) with a postsecondary degree or more say India's power has grown, compared with about four-in-ten of those with less education.

Views of India's relatively stagnant role on the world stage compared with 10 years ago diverge from international evaluations of China – a median of 70% in 25 countries say Beijing is playing a more important role in world affairs than 10 years prior. (*For more comparisons between countries, see <u>Chapter 3</u> of "<u>Trump's</u> <u>International Ratings Remain Low, Especially</u> <u>Among Key Allies.</u>")* 

## Europeans with more education most likely to say India's stature increased

India plays a more important role in the world today compared to 10 years ago



Note: Only statistically significant differences shown Source: Spring 2018 Global Attitudes Survey. Q32c.

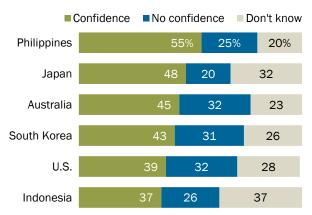
12. Across the Asia-Pacific region, as well as in the U.S., the share of the public who express confidence in Indian Prime Minister Narendra Modi exceeds the share who lack confidence in him. A majority in the Philippines give the leader a vote of confidence for his handling of world affairs, as do more than four-in-ten in Japan, Australia and South Korea.

The U.S. shows some division in perceptions of the Indian prime minister, with slightly more of the public saying they have confidence in Modi than do not (39% vs. 32%, respectively).

More than a third of Indonesians (37%) express confidence in Modi, though an equal proportion offer no opinion. Roughly a quarter (26%) have

# Positive reviews of Modi on balance, though many have no opinion

Confidence in Indian Prime Minister Narendra Modi to do the right thing regarding world affairs



Source: Spring 2018 Global Attitudes Survey. Q35g.

PEW RESEARCH CENTER

no confidence. (*More about confidence in global leaders from the 2018 Global Attitudes Survey can be found <u>here</u>.)* 

## **Acknowledgments**

This report is a collaborative effort based on the input and analysis of the following individuals.

Kat Devlin, Research Associate

Leila Barzegar, Communications Associate James Bell, Vice President, Global Strategy Alexandra Castillo, Research Associate Stefan Cornibert, Communications Manager Claudia Deane, Vice President, Research Moira Fagan, Research Assistant Janell Fetterolf, Research Associate Christine Huang, Research Assistant Courtney Johnson, Research Associate Michael Keegan, Senior Information Graphics Designer David Kent, Copy Editor Clark Letterman, Senior Researcher Martha McRoy, Research Methodologist Patrick Moynihan, Associate Director, International Research Methods Stacy Pancratz, Research Methodologist Jacob Poushter, Associate Director, Global Research Audrey Powers, Senior Operations Associate Ariana Rodriguez-Gitler, Digital Producer Laura Silver, Senior Researcher Christine Tamir, Research Assistant Kyle Taylor, Research Analyst Richard Wike, Director, Global Attitudes Research

## Methodology

About the Pew Research Center's Spring 2018 Global Attitudes Survey

Results for the survey are based on telephone and face-to-face interviews conducted under the direction of D<sub>3</sub> Systems, Inc., Kantar Public UK, Kantar Public Korea and Langer Research Associates. The results are based on national samples, unless otherwise noted. More details about our international survey methodology and country-specific sample designs are <u>available here</u>.

## **Topline Questionnaire**

Pew Research Center Spring 2018 Survey March 25, 2019 Release

Methodological notes:

- Survey results are based on national samples. For further details on sample designs, see Methodology section and our <u>international survey methods database</u>.
- Due to rounding, percentages may not total 100%. The topline "total" columns show 100%, because they are based on unrounded numbers.
- Throughout this report, trends from India in 2013 refer to a survey conducted between December 7, 2013, and January 12, 2014 (Winter 2013-2014).
- For some countries, trends for certain years are omitted due to differences in sample design or population coverage. Omitted trends often reflect less representative samples than more recent surveys in the same countries. Trends that are omitted include:
  - India prior to Winter 2013-2014
- Not all questions included in the Spring 2018 survey are presented in this topline. Omitted questions have either been previously released or will be released in future reports.

|       |                   | Q1. Overall, are you satisfied or dissatisfied with the way things are going in our country today? |    |   |     |  |  |  |
|-------|-------------------|--|----|---|-----|--|--|--|
|       |                   | Satisfied Dissatisfied DK/Refused Total  |    |   |     |  |  |  |
| India | Spring, 2018      | 55   | 37 | 8 | 100 |  |  |  |
|       | Spring, 2017      | 70   | 27 | 4 | 100 |  |  |  |
|       | Spring, 2016      | 65   | 33 | 2 | 100 |  |  |  |
|       | Spring, 2015      | 56   | 43 | 1 | 100 |  |  |  |
|       | Spring, 2014      | 36   | 60 | 4 | 100 |  |  |  |
|       | Winter, 2013-2014 | 29   | 70 | 1 | 100 |  |  |  |

|       |                   | Q3. When children today in (survey country) grow up, do you think they will be better off or worse off financially than their parents? |           |                       |            |       |  |  |
|-------|-------------------|--|-----------|-----------------------|------------|-------|--|--|
|       |                   | Better off   | Worse off | Same (DO NOT<br>READ) | DK/Refused | Total |  |  |
| India | Spring, 2018      | 66   | 19        | 3                     | 12         | 100   |  |  |
|       | Spring, 2017      | 76   | 12        | 5                     | 7          | 100   |  |  |
|       | Spring, 2016      | 72   | 20        | 5                     | 4          | 100   |  |  |
|       | Spring, 2015      | 74   | 18        | 4                     | 4          | 100   |  |  |
|       | Spring, 2014      | 67   | 24        | 4                     | 4          | 100   |  |  |
|       | Winter, 2013-2014 | 64   | 23        | 5                     | 8          | 100   |  |  |

|                                    |              | Q4. How satisfied are you with the way democracy is working in our country – very satisfied, somewhat satisfied, not too satisfied, or not at all satisfied? |                       |                      |                         |            |       |
|------------------------------------|--------------|--|-----------------------|----------------------|-------------------------|------------|-------|
|                                    |              | Very satisfied   | Somewhat<br>satisfied | Not too<br>satisfied | Not at all<br>satisfied | DK/Refused | Total |
| India                              | Spring, 2018 | 25   | 29                    | 18                   | 15                      | 13         | 100   |
| <b>Spring, 2017</b> 33 46 8 3 9 10 |              |  |                       |                      |                         |            |       |

| Q6. Compared with 20 years ago, do you think the financial situation<br>average people in (survey country) is better, worse, or do you think the<br>been no change? |              |        |       |           |            |       |
|---|--------------|--------|-------|-----------|------------|-------|
|   |              | Better | Worse | No change | DK/Refused | Total |
| India   | Spring, 2018 | 65     | 15    | 10        | 10         | 100   |

|               |                              |                | Somewhat  | Somewhat    | Very        |            |            |
|---------------|------------------------------|----------------|-----------|-------------|-------------|------------|------------|
|               |                              | Very favorable | favorable | unfavorable | unfavorable | DK/Refused | Total      |
| United States | Spring, 2018                 | 7              | 43        | 17          | 6           | 26         | 100        |
|               | Spring, 2015                 | 9              | 54        | 17          | 8           | 11         | 100        |
|               | Spring, 2014                 | 9              | 46        | 20          | 10          | 14         | 100        |
|               | Fall, 2009                   | 10             | 46        | 16          | 8           | 19         | 100        |
|               | Spring, 2008                 | 18             | 45        | 11          | 3           | 22         | 100        |
| Australia     | Spring, 2018                 | 6              | 51        | 23          | 10          | 10         | 100        |
|               | Spring, 2017                 | 10             | 55        | 18          | 6           | 9          | 100        |
|               | Spring, 2016                 | 5              | 48        | 28          | 8           | 11         | 100        |
|               | Spring, 2015                 | 6              | 52        | 22          | 9           | 11         | 100        |
|               | Spring, 2013                 | 6              | 48        | 26          | 10          | 9          | 100        |
|               | Spring, 2008                 | 7              | 64        | 17          | 3           | 9          | 100        |
| Indonesia     | Spring, 2018                 | 12             | 45        | 19          | 4           | 20         | 100        |
|               | Spring, 2017                 | 14             | 60        | 12          | 3           | 11         | 100        |
|               | Spring, 2015                 | 10             | 41        | 19          | 5           | 24         | 100        |
|               | Spring, 2014                 | 10             | 52        | 20          | 3           | 14         | 100        |
|               | Spring, 2013                 | 15             | 54        | 12          | 3           | 15         | 100        |
|               | Spring, 2011                 | 6              | 55        | 19          | 3           | 16         | 100        |
|               | Spring, 2010                 | 3              | 61        | 19          | 3           | 13         | 100        |
|               | Spring, 2008                 | 7              | 56        | 20          | 2           | 16         | 100        |
|               | Spring, 2007                 | 9              | 65        | 13          | 2           | 11         | 100        |
|               | Spring, 2018                 | 7              | 51        | 17          | 7           | 19         | 100        |
|               | Spring, 2017                 | 5              | 52        | 18          | 5           | 20         | 100        |
|               | Spring, 2016                 | 4              | 50        | 20          | 4           | 21         | 100        |
|               | Spring, 2015                 | 8              | 55        | 22          | 5           | 9          | 100        |
|               | Spring, 2014                 | 7              | 56        | 23          | 3           | 11         | 100        |
|               | Spring, 2013                 | 6              | 56        | 23          | 3           | 12         | 100        |
|               | Spring, 2012                 | 8              | 62        | 20          | 2           | 8          | 100        |
|               | Spring, 2011                 | 7              | 52        | 20          | 3           | 18         | 100        |
|               | Spring, 2010                 | 6              | 56        | 22          | 5           | 12         | 100        |
|               | Spring, 2008                 | 5              | 55        | 26          | 4           | 10         | 100        |
|               | Spring, 2007                 | 7              | 44        | 30          | 5           | 14         | 100        |
|               | Spring, 2006                 | 8              | 57        | 26          | 2           | 7          | 100        |
| Philippines   | Spring, 2018                 | 14             | 49        | 14          | 7           | 15         | 100        |
|               | Spring, 2017                 | 10             | 47        | 17          | 8           | 18         | 100        |
|               | Spring, 2015                 | 8              | 40        | 29          | 9           | 14         | 100        |
|               | Spring, 2013                 | 4              | 46        | 30          | 10          | 11         | 100        |
|               | Spring, 2014                 | 4              | 43        | 34          | 10          | 9          | 100        |
| South Korea   | Spring, 2013                 | 4              | 60        | 16          | 2           | 17         | 100        |
|               | Spring, 2018<br>Spring, 2017 | 2              | 47        | 17          | 3           | 30         | 100        |
|               | Spring, 2017                 | 3              | 61        | 20          | 3           | 14         | 100        |
|               |                              | 2              | 57        | 26          | 4           | 14         | 100        |
|               | Spring, 2014                 | 3              | 59        | 20          | 3           | 12         | 100        |
|               | Spring, 2013                 | 2              | 48        | 20          | 6           | 15         | 100        |
|               | Spring, 2010                 |                |           |             |             |            |            |
|               | Spring, 2008<br>Spring, 2007 | 1 2            | 51<br>57  | 28<br>20    | 4           | 16<br>17   | 100<br>100 |

| Q25. What do you think about the growing trade and business ties between (survey count<br>and other countries – do you think it is a very good thing, somewhat good, somewhat bad,<br>very bad thing for our country? |              |           |                  |              |          |            |       |
|---|--------------|-----------|------------------|--------------|----------|------------|-------|
|   |              | Very good | Somewhat<br>good | Somewhat bad | Very bad | DK/Refused | Total |
| India   | Spring, 2018 | 49        | 22               | 5            | 4        | 21         | 100   |
|   | Spring, 2014 | 25        | 51               | 8            | 3        | 13         | 100   |

| Q26. Does trade with other countries lead to an increase in the wa<br>(survey country nationality) workers, a decrease in wages, or does it<br>a difference? |              |          |          |                               |            |       |
|--|--------------|----------|----------|-------------------------------|------------|-------|
|  |              | Increase | Decrease | Does not make<br>a difference | DK/Refused | Total |
| India  | Spring, 2018 | 57       | 13       | 7                             | 23         | 100   |
|  | Spring, 2014 | 49       | 23       | 10                            | 18         | 100   |

|       |              | Q27. Does trad |            | Intries lead to jo<br>does it not make |            | irvey country), |
|-------|--------------|----------------|------------|--|------------|-----------------|
|       |              | Job creation   | Job losses | Does not make<br>a difference          | DK/Refused | Total           |
| India | Spring, 2018 | 56             | 15         | 8                                      | 21         | 100             |
|       | Spring, 2014 | 49             | 24         | 10                                     | 17         | 100             |

|       |              | Q28. Does trade with other countries lead to an increase in the price of products sold in (survey country), a decrease in prices, or does it not make a difference? |          |                               |            |       |
|-------|--------------|---|----------|-------------------------------|------------|-------|
|       |              | Increase  | Decrease | Does not make<br>a difference | DK/Refused | Total |
| India | Spring, 2018 | 52  | 15       | 9                             | 24         | 100   |
|       | Spring, 2014 | 48  | 29       | 7                             | 16         | 100   |

|                |              | Q32c. Do yo<br>compared to 10 | ou think pla<br>years ago, a les<br>the world as | ys a more impor<br>s important role<br>it did 10 years a | , or about as imp | world today<br>oortant a role in |
|----------------|--------------|-------------------------------|--|--|-------------------|----------------------------------|
|                |              | More<br>important role        | Less important<br>role                           | As important<br>as 10 years<br>ago                       | DK/Refused        | Total                            |
| United States  | Spring, 2018 | 40                            | 17   | 33   | 10                | 100                              |
| Canada         | Spring, 2018 | 39                            | 19   | 34   | 8                 | 100                              |
| France         | Spring, 2018 | 49                            | 18   | 31   | 2                 | 100                              |
| Germany        | Spring, 2018 | 38                            | 21   | 33   | 8                 | 100                              |
| Greece         | Spring, 2018 | 20                            | 22   | 38   | 21                | 100                              |
| Hungary        | Spring, 2018 | 17                            | 21   | 44   | 18                | 100                              |
| Italy          | Spring, 2018 | 22                            | 17   | 34   | 27                | 100                              |
| Netherlands    | Spring, 2018 | 38                            | 18   | 36   | 8                 | 100                              |
| Poland         | Spring, 2018 | 17                            | 22   | 27   | 34                | 100                              |
| Spain          | Spring, 2018 | 24                            | 22   | 47   | 7                 | 100                              |
| Sweden         | Spring, 2018 | 47                            | 18   | 31   | 5                 | 100                              |
| United Kingdom | Spring, 2018 | 46                            | 16   | 29   | 9                 | 100                              |
| Russia         | Spring, 2018 | 22                            | 21   | 38   | 19                | 100                              |
| Australia      | Spring, 2018 | 40                            | 17   | 36   | 7                 | 100                              |
| India          | Spring, 2018 | 56                            | 14   | 4  | 26                | 100                              |
|                | Spring, 2016 | 68                            | 15   | 4  | 13                | 100                              |
| Indonesia      | Spring, 2018 | 21                            | 31   | 24   | 24                | 100                              |
| Japan          | Spring, 2018 | 48                            | 4  | 37   | 11                | 100                              |
| Philippines    | Spring, 2018 | 15                            | 22   | 49   | 13                | 100                              |
| South Korea    | Spring, 2018 | 48                            | 7  | 34   | 10                | 100                              |
| Israel         | Spring, 2018 | 27                            | 31   | 35   | 7                 | 100                              |
| Tunisia        | Spring, 2018 | 23                            | 22   | 37   | 17                | 100                              |
| Kenya          | Spring, 2018 | 37                            | 28   | 19   | 16                | 100                              |
| Nigeria        | Spring, 2018 | 34                            | 30   | 9  | 27                | 100                              |
| South Africa   | Spring, 2018 | 28                            | 37   | 15   | 20                | 100                              |
| Argentina      | Spring, 2018 | 13                            | 29   | 20   | 37                | 100                              |
| Brazil         | Spring, 2018 | 21                            | 32   | 23   | 24                | 100                              |
| Mexico         | Spring, 2018 | 14                            | 33   | 30   | 23                | 100                              |

|       |              | Q34a. Does this |                  |              | ntry) very well,<br>s care what ordin |            |       |
|-------|--------------|-----------------|------------------|--------------|---------------------------------------|------------|-------|
|       |              | Very well       | Somewhat<br>well | Not too well | Not well at all                       | DK/Refused | Total |
| India | Spring, 2018 | 13              | 20               | 17           | 26                                    | 23         | 100   |

|       |              | Q34b. Does this | 34b. Does this statement describe (survey country) very well, somewhat well, not too well, or<br>not well at all? b. The court system treats everyone fairly |              |                 |            |       |  |  |  |
|-------|--------------|-----------------|--|--------------|-----------------|------------|-------|--|--|--|
|       |              | Very well       | Somewhat<br>well   | Not too well | Not well at all | DK/Refused | Total |  |  |  |
| India | Spring, 2018 | 23              | 24   | 16           | 20              | 18         | 100   |  |  |  |

|       | Q34c. Does this statement describe (survey country) very well, somewhat well, not too well,<br>not well at all? c. Most politicians are corrupt |           |                  |              |                 |            |       |  |
|-------|---|-----------|------------------|--------------|-----------------|------------|-------|--|
|       |   | Very well | Somewhat<br>well | Not too well | Not well at all | DK/Refused | Total |  |
| India | Spring, 2018  | 43        | 21               | 9            | 16              | 11         | 100   |  |

|       |              | Q34d. Does this<br>not well at a |                  |              | ntry) very well,<br>where it is dange |            |       |
|-------|--------------|----------------------------------|------------------|--------------|---------------------------------------|------------|-------|
|       |              | Very well                        | Somewhat<br>well | Not too well | Not well at all                       | DK/Refused | Total |
| India | Spring, 2018 | 30                               | 24               | 12           | 20                                    | 14         | 100   |

|       |              | Q34e. Does this<br>not well a |                  |              | ntry) very well,<br>election, things |            |       |
|-------|--------------|-------------------------------|------------------|--------------|--------------------------------------|------------|-------|
|       |              | Very well                     | Somewhat<br>well | Not too well | Not well at all                      | DK/Refused | Total |
| India | Spring, 2018 | 37                            | 21               | 13           | 16                                   | 14         | 100   |

|       |              |           |                  |              | ntry) very well, s<br>express their view |            |       |
|-------|--------------|-----------|------------------|--------------|--|------------|-------|
|       |              | Very well | Somewhat<br>well | Not too well | Not well at all                          | DK/Refused | Total |
| India | Spring, 2018 | 34        | 24               | 14           | 12                                       | 16         | 100   |

|       | Q34g. Does this statement describe (survey country) very well, somewhat well, not too w<br>not well at all? g. Most people have a good chance to improve their standard of livin |           |                  |              |                 |            |       |  |
|-------|--|-----------|------------------|--------------|-----------------|------------|-------|--|
|       |  | Very well | Somewhat<br>well | Not too well | Not well at all | DK/Refused | Total |  |
| India | Spring, 2018   | 25        | 31               | 14           | 13              | 17         | 100   |  |

|                      |              |                     | Q35g. For each, tell me how much confidence you have in each leader to do the right thing<br>regarding world affairs – a lot of confidence, some confidence, not too much confidence, or no<br>confidence at all. g. Indian Prime Minister Narendra Modi |                            |                         |            |       |  |  |  |  |
|----------------------|--------------|---------------------|--|----------------------------|-------------------------|------------|-------|--|--|--|--|
|                      |              | A lot of confidence | Some<br>confidence   | Not too much<br>confidence | No confidence<br>at all | DK/Refused | Total |  |  |  |  |
| <b>United States</b> | Spring, 2018 | 4                   | 35   | 19                         | 13                      | 28         | 100   |  |  |  |  |
| Australia            | Spring, 2018 | 3                   | 42   | 22                         | 10                      | 23         | 100   |  |  |  |  |
|                      | Spring, 2015 | 8                   | 43   | 16                         | 8                       | 25         | 100   |  |  |  |  |
| Indonesia            | Spring, 2018 | 5                   | 32   | 22                         | 4                       | 37         | 100   |  |  |  |  |
|                      | Spring, 2015 | 4                   | 24   | 20                         | 7                       | 45         | 100   |  |  |  |  |
| Japan                | Spring, 2018 | 4                   | 44   | 17                         | 3                       | 32         | 100   |  |  |  |  |
|                      | Spring, 2015 | 5                   | 42   | 20                         | 3                       | 29         | 100   |  |  |  |  |
| Philippines          | Spring, 2018 | 9                   | 46   | 14                         | 11                      | 20         | 100   |  |  |  |  |
|                      | Spring, 2015 | 9                   | 35   | 26                         | 8                       | 23         | 100   |  |  |  |  |
| South Korea          | Spring, 2018 | 3                   | 40   | 27                         | 4                       | 26         | 100   |  |  |  |  |
|                      | Spring, 2015 | 3                   | 36   | 25                         | 3                       | 34         | 100   |  |  |  |  |

|       |              | Q51. Do you think people leaving our country for jobs in other countries is a very big problem,<br>a moderately big problem, a small problem, or not a problem at all for (survey country)? |                           |               |                         |            |       |  |
|-------|--------------|---|---------------------------|---------------|-------------------------|------------|-------|--|
|       |              | Very big<br>problem   | Moderately big<br>problem | Small problem | Not a problem<br>at all | DK/Refused | Total |  |
| India | Spring, 2018 | 49  | 15                        | 6             | 12                      | 17         | 100   |  |

|       |              | Q52. In you |       |                | e immigrants to<br>he same as we d       |            | ntry, fewer |
|-------|--------------|-------------|-------|----------------|--|------------|-------------|
|       |              | More        | Fewer | About the same | No immigrants<br>at all (DO NOT<br>READ) | DK/Refused | Total       |
| India | Spring, 2018 | 13          | 29    | 11             | 16                                       | 30         | 100         |

|       |              |                   | Q58a. As I read each one, please tell me if you think it is a very important, somewhat important, not too important, or not at all important reason why people in (survey country) move to other countries. a. To find better job opportunities |                      |                         |            |       |  |  |  |
|-------|--------------|-------------------|---|----------------------|-------------------------|------------|-------|--|--|--|
|       |              | Very<br>important | Somewhat<br>important   | Not too<br>important | Not at all<br>important | DK/Refused | Total |  |  |  |
| India | Spring, 2018 | 59                | 18  | 3                    | 4                       | 16         | 100   |  |  |  |

|       |              |                   | Q58b. As I read each one, please tell me if you think it is a very important, somewhat important, not too important, or not at all important reason why people in (survey country) move to other countries. b. To escape violence |                      |                         |            |       |  |  |  |
|-------|--------------|-------------------|---|----------------------|-------------------------|------------|-------|--|--|--|
|       |              | Very<br>important | Somewhat<br>important   | Not too<br>important | Not at all<br>important | DK/Refused | Total |  |  |  |
| India | Spring, 2018 | 14                | 14  | 12                   | 34                      | 26         | 100   |  |  |  |

|       |   | important, no | Q58c. As I read each one, please tell me if you think it is a very important, somewhat important, not too important, or not at all important reason why people in (survey country) move to other countries. c. To find better educational opportunities |   |   |    |       |  |  |  |
|-------|---|---------------|---|---|---|----|-------|--|--|--|
|       | VerySomewhatNot tooNot at allimportantimportantimportantDK/RefusedTotat |               |   |   |   |    | Total |  |  |  |
| India | Spring, 2018  | 47            | 27  | 6 | 5 | 16 | 100   |  |  |  |

|       |              | Q58d. As I read each one, please tell me if you think it is a very important, somewhat important, not too important, or not at all important reason why people in (survey country) move to other countries. d. To reunite with family currently living in anothe |    |    |    |    |     |  |
|-------|--------------|--|----|----|----|----|-----|--|
|       |              | Very Somewhat Not too Not at all   important important important DK/Refused Total  |    |    |    |    |     |  |
| India | Spring, 2018 | 27   | 24 | 14 | 13 | 21 | 100 |  |

|       | Q67a. As I read each one, please tell me if you think it is a very big problem, a moderately problem, a small problem, or not a problem at all. a. crime |                     |                           |               |                         |            |       |  |  |
|-------|--|---------------------|---------------------------|---------------|-------------------------|------------|-------|--|--|
|       |  | Very big<br>problem | Moderately big<br>problem | Small problem | Not a problem<br>at all | DK/Refused | Total |  |  |
| India | Spring, 2018   | 64                  | 20                        | 7             | 2                       | 7          | 100   |  |  |
|       | Spring, 2017   | 84                  | 9                         | 3             | 1                       | 3          | 100   |  |  |
|       | Spring, 2016   | 82                  | 13                        | 3             | 0                       | 1          | 100   |  |  |
|       | Spring, 2015   | 93                  | 6                         | 1             | 0                       | 1          | 100   |  |  |
|       | Spring, 2014   | 85                  | 9                         | 2             | 0                       | 4          | 100   |  |  |

|       |                   |                     |                           |               | think it is a very<br>at all. b. lack of |            |       |
|-------|-------------------|---------------------|---------------------------|---------------|--|------------|-------|
|       |                   | Very big<br>problem | Moderately big<br>problem | Small problem | Not a problem<br>at all                  | DK/Refused | Total |
| India | Spring, 2018      | 76                  | 14                        | 4             | 2  | 5          | 100   |
|       | Spring, 2017      | 73                  | 19                        | 3             | 1  | 4          | 100   |
|       | Spring, 2016      | 81                  | 14                        | 2             | 0  | 3          | 100   |
|       | Spring, 2015      | 87                  | 10                        | 1             | 1  | 2          | 100   |
|       | Spring, 2014      | 79                  | 16                        | 4             | 0  | 1          | 100   |
|       | Winter, 2013-2014 | 85                  | 10                        | 3             | 1  | 1          | 100   |

|       |                   | Q67d. As I read each one, please tell me if you think it is a very big problem, a moderately big problem, a small problem, or not a problem at all. d. the gap between the rich and the poor |                           |               |                         |            |       |  |  |
|-------|-------------------|--|---------------------------|---------------|-------------------------|------------|-------|--|--|
|       | _                 | Very big<br>problem  | Moderately big<br>problem | Small problem | Not a problem<br>at all | DK/Refused | Total |  |  |
| India | Spring, 2018      | 51   | 24                        | 13            | 5                       | 7          | 100   |  |  |
|       | Spring, 2017      | 61   | 25                        | 7             | 3                       | 5          | 100   |  |  |
|       | Spring, 2015      |  | 20                        | 4             | 1                       | 1          | 100   |  |  |
|       | Spring, 2014      | 70   | 19                        | 7             | 2                       | 2          | 100   |  |  |
|       | Winter, 2013-2014 | 82   | 12                        | 4             | 1                       | 1          | 100   |  |  |

|       |                   | Q67f. As I read each one, please tell me if you think it is a very big problem, a moderately big problem, a small problem, or not a problem at all. f. corrupt business people |                           |               |                         |            |       |  |  |
|-------|-------------------|--|---------------------------|---------------|-------------------------|------------|-------|--|--|
|       |                   | Very big<br>problem  | Moderately big<br>problem | Small problem | Not a problem<br>at all | DK/Refused | Total |  |  |
| India | Spring, 2018      | 59   | 22                        | 6             | 2                       | 11         | 100   |  |  |
|       | Spring, 2017      | 59   | 24                        | 6             | 1                       | 9          | 100   |  |  |
|       | Spring, 2015      |  | 19                        | 4             | 1                       | 2          | 100   |  |  |
|       | Winter, 2013-2014 | 83   | 12                        | 3             | 1                       | 1          | 100   |  |  |

|       |                   | Q67g. As I rea      | Q67g. As I read each one, please tell me if you think it is a very big problem, a moderately big problem, a small problem, or not a problem at all. g. terrorism |               |                         |            |       |  |  |  |  |
|-------|-------------------|---------------------|--|---------------|-------------------------|------------|-------|--|--|--|--|
|       |                   | Very big<br>problem | Moderately big<br>problem  | Small problem | Not a problem<br>at all | DK/Refused | Total |  |  |  |  |
| India | Spring, 2018      | 65                  | 16   | 8             | 2                       | 10         | 100   |  |  |  |  |
|       | Spring, 2017      | 76                  | 13   | 4             | 2                       | 5          | 100   |  |  |  |  |
|       | Spring, 2016      | 78                  | 14   | 4             | 1                       | 3          | 100   |  |  |  |  |
|       | Spring, 2015      | 85                  | 9  | 3             | 0                       | 4          | 100   |  |  |  |  |
|       | Winter, 2013-2014 | 88                  | 7  | 2             | 1                       | 2          | 100   |  |  |  |  |

|   |                   | Q67i. As I read | Q67i. As I read each one, please tell me if you think it is a very big problem, a moderately big problem, a small problem, or not a problem at all. i. rising prices |   |   |            |       |  |  |  |
|---|-------------------|-----------------|--|---|---|------------|-------|--|--|--|
| Very big Moderately big problem Small problem at all DK/R |                   |                 |  |   |   | DK/Refused | Total |  |  |  |
| India   | Spring, 2018      | 73              | 15   | 6 | 2 | 5          | 100   |  |  |  |
|   | Spring, 2017      | 71              | 20   | 4 | 1 | 4          | 100   |  |  |  |
|   | Spring, 2015      | 87              | 10   | 1 | 0 | 1          | 100   |  |  |  |
|   | Spring, 2014      | 86              | 10   | 3 | 0 | 1          | 100   |  |  |  |
|   | Winter, 2013-2014 | 89              | 8  | 1 | 1 | 1          | 100   |  |  |  |

|       |                   |                     | Q67j. As I read each one, please tell me if you think it is a very big problem, a moderat problem, a small problem, or not a problem at all. j. corrupt officials |               |                         |            |       |  |  |
|-------|-------------------|---------------------|---|---------------|-------------------------|------------|-------|--|--|
|       |                   | Very big<br>problem | Moderately big<br>problem   | Small problem | Not a problem<br>at all | DK/Refused | Total |  |  |
| India | Spring, 2018      | 66                  | 20  | 4             | 1                       | 8          | 100   |  |  |
|       | Spring, 2017      | 74                  | 17  | 3             | 1                       | 5          | 100   |  |  |
|       | Spring, 2016      | 80                  | 15  | 3             | 0                       | 3          | 100   |  |  |
|       | Spring, 2015      | 86                  | 11  | 1             | 0                       | 2          | 100   |  |  |
|       | Winter, 2013-2014 | 83                  | 11  | 3             | 0                       | 3          | 100   |  |  |

|       | Q67k. As I read each one, please tell me if you think it is a very big problem, a moderate<br>problem, a small problem, or not a problem at all. k. air pollution |                     |                           |               |                         |            |       |  |
|-------|---|---------------------|---------------------------|---------------|-------------------------|------------|-------|--|
|       |   | Very big<br>problem | Moderately big<br>problem | Small problem | Not a problem<br>at all | DK/Refused | Total |  |
| India | Spring, 2018  | 44                  | 24                        | 14            | 5                       | 13         | 100   |  |
|       | Spring, 2017  | 54                  | 25                        | 10            | 1                       | 10         | 100   |  |
|       | Spring, 2016  | 68                  | 19                        | 6             | 1                       | 6          | 100   |  |
|       | Spring, 2015  | 74                  | 19                        | 4             | 1                       | 2          | 100   |  |
|       | Spring, 2014  | 52                  | 31                        | 9             | 3                       | 5          | 100   |  |

| Q67I. As I read each one, please tell me if you think it is a very big problem, a modera problem, a small problem, or not a problem at all. I. communal relations |              |                     |                           |               |                         |            |       |
|---|--------------|---------------------|---------------------------|---------------|-------------------------|------------|-------|
|   |              | Very big<br>problem | Moderately big<br>problem | Small problem | Not a problem<br>at all | DK/Refused | Total |
| India   | Spring, 2018 | 34                  | 26                        | 15            | 7                       | 17         | 100   |
|   | Spring, 2017 | 37                  | 31                        | 13            | 5                       | 13         | 100   |
|   | Spring, 2016 | 54                  | 22                        | 11            | 5                       | 8          | 100   |
|   | Spring, 2015 | 59                  | 29                        | 6             | 1                       | 5          | 100   |

|       |              |                     | Q67m. As I read each one, please tell me if you think it is a very big problem, a moderately big problem, a small problem, or not a problem at all. m. poor quality schools |               |                         |            |       |  |  |  |
|-------|--------------|---------------------|---|---------------|-------------------------|------------|-------|--|--|--|
|       |              | Very big<br>problem | Moderately big<br>problem   | Small problem | Not a problem<br>at all | DK/Refused | Total |  |  |  |
| India | Spring, 2018 | 50                  | 23  | 13            | 6                       | 8          | 100   |  |  |  |
|       | Spring, 2017 | 48                  | 29  | 12            | 4                       | 7          | 100   |  |  |  |
|       | Spring, 2015 | 77                  | 17  | 3             | 1                       | 2          | 100   |  |  |  |
|       | Spring, 2014 | 57                  | 29  | 10            | 2                       | 2          | 100   |  |  |  |

|       |              | Q67n. As I rea      | d each one, pleas<br>problem, a smal |               | think it is a very<br>t a problem at a |            |       |
|-------|--------------|---------------------|--------------------------------------|---------------|--|------------|-------|
|       |              | Very big<br>problem | Moderately big<br>problem            | Small problem | Not a problem<br>at all                | DK/Refused | Total |
| India | Spring, 2018 | 44                  | 28                                   | 15            | 5                                      | 8          | 100   |
|       | Spring, 2017 | 54                  | 24                                   | 14            | 4                                      | 4          | 100   |
|       | Spring, 2015 |                     | 24                                   | 5             | 1                                      | 1          | 100   |
|       | Spring, 2014 | 53                  | 28                                   | 12            | 5                                      | 2          | 100   |

|                              |              |                     | d each one, pleas<br>em, a small prob |               |                         |            |       |  |
|------------------------------|--------------|---------------------|---------------------------------------|---------------|-------------------------|------------|-------|--|
|                              |              | Very big<br>problem | Moderately big<br>problem             | Small problem | Not a problem<br>at all | DK/Refused | Total |  |
| India                        | Spring, 2018 | 55                  | 15                                    | 7             | 2                       | 21         | 100   |  |
|                              | Spring, 2017 | 62                  | 18                                    | 6             | 1                       | 13         | 100   |  |
| Spring, 2015 68 20 4 1 6 100 |              |                     |                                       |               |                         |            |       |  |

|       |              | Q72a. Over the | past five years o  |                   | _ in India has go<br>ch worse? a. job |                               | er, somewhat be | tter, somewhat |
|-------|--------------|----------------|--------------------|-------------------|---------------------------------------|-------------------------------|-----------------|----------------|
|       |              | Much better    | Somewhat<br>better | Somewhat<br>worse | Much worse                            | No change<br>(DO NOT<br>READ) | DK/Refused      | Total          |
| India | Spring, 2018 | 6              | 15                 | 20                | 47                                    | 5                             | 7               | 100            |

|       |              | Q72b. Over the | past five years o  |                   | _ in India has go<br>much worse? b. |                               | er, somewhat be | tter, somewhat |
|-------|--------------|----------------|--------------------|-------------------|-------------------------------------|-------------------------------|-----------------|----------------|
|       |              | Much better    | Somewhat<br>better | Somewhat<br>worse | Much worse                          | No change<br>(DO NOT<br>READ) | DK/Refused      | Total          |
| India | Spring, 2018 | 5              | 16                 | 21                | 38                                  | 5                             | 14              | 100            |

|       |              | Q72c. Over the | past five years o  |                   | _ in India has go<br>much worse? c. |                               | er, somewhat be | tter, somewhat |
|-------|--------------|----------------|--------------------|-------------------|-------------------------------------|-------------------------------|-----------------|----------------|
|       |              | Much better    | Somewhat<br>better | Somewhat<br>worse | Much worse                          | No change<br>(DO NOT<br>READ) | DK/Refused      | Total          |
| India | Spring, 2018 | 5              | 16                 | 18                | 47                                  | 5                             | 9               | 100            |

|       |              | Q72d. Over the |                     |                   | _ in India has go<br>se? d. the gap be |                               | er, somewhat be<br>poor | tter, somewhat |  |  |  |
|-------|--------------|----------------|---------------------|-------------------|--|-------------------------------|-------------------------|----------------|--|--|--|
|       |              | Much better    | Somewhat<br>better  | Somewhat<br>worse | Much worse                             | No change<br>(DO NOT<br>READ) | DK/Refused              | Total          |  |  |  |
| India | Spring, 2018 | 5              | 5 22 23 31 9 10 100 |                   |  |                               |                         |                |  |  |  |

|       |              | Q72e. Over the | past five years o  |                   | _ in India has go<br>n worse? e. com |                               | er, somewhat be | tter, somewhat |
|-------|--------------|----------------|--------------------|-------------------|--------------------------------------|-------------------------------|-----------------|----------------|
|       |              | Much better    | Somewhat<br>better | Somewhat<br>worse | Much worse                           | No change<br>(DO NOT<br>READ) | DK/Refused      | Total          |
| India | Spring, 2018 | 5              | 23                 | 23                | 22                                   | 6                             | 20              | 100            |

|       |              | Q72f. Over the | past five years o  |                   | _ in India has go<br>nuch worse? f. a |                               | er, somewhat be | tter, somewhat |
|-------|--------------|----------------|--------------------|-------------------|---------------------------------------|-------------------------------|-----------------|----------------|
|       |              | Much better    | Somewhat<br>better | Somewhat<br>worse | Much worse                            | No change<br>(DO NOT<br>READ) | DK/Refused      | Total          |
| India | Spring, 2018 | 5              | 22                 | 23                | 28                                    | 6                             | 16              | 100            |

|       |              | Q72g. Over the |                    |                   | _ in India has go<br>rse? g. prices of |                               | er, somewhat be<br>ices | tter, somewhat |
|-------|--------------|----------------|--------------------|-------------------|--|-------------------------------|-------------------------|----------------|
|       |              | Much better    | Somewhat<br>better | Somewhat<br>worse | Much worse                             | No change<br>(DO NOT<br>READ) | DK/Refused              | Total          |
| India | Spring, 2018 | 4              | 15                 | 23                | 42                                     | 4                             | 12                      | 100            |

|       |              | Q72h. Over the |                    | do you think<br>worse, or much v |            |                               | er, somewhat be<br>ir | tter, somewhat |
|-------|--------------|----------------|--------------------|----------------------------------|------------|-------------------------------|-----------------------|----------------|
|       |              | Much better    | Somewhat<br>better | Somewhat<br>worse                | Much worse | No change<br>(DO NOT<br>READ) | DK/Refused            | Total          |
| India | Spring, 2018 | 3              | 15                 | 19                               | 34         | 6                             | 24                    | 100            |

|       |                                     |    | nore military for | ce than it is usin | d Kashmir, do yo<br>g now, less milit<br>rce as it is using | ary force, or abo |     |
|-------|-------------------------------------|----|-------------------|--------------------|---|-------------------|-----|
|       | More Less same READ DK/Refused Tota |    |                   |                    |   |                   |     |
| India | Spring, 2018                        | 58 | 7                 | 7                  | 0   | 27                | 100 |

|       |              | Q76b. How ser          | rious of a threat<br>serious threat, a |              | ountry? Is it a ve<br>or not a threat at |            |       |  |  |  |  |  |  |
|-------|--------------|------------------------|--|--------------|--|------------|-------|--|--|--|--|--|--|
|       |              | Very serious<br>threat | Somewhat<br>serious threat             | Minor threat | Not a threat at<br>all                   | DK/Refused | Total |  |  |  |  |  |  |
| India | Spring, 2018 | 63                     |  |              |  |            |       |  |  |  |  |  |  |